**GEBERIT** Twyford

# MERCHANT PRICE LIST

A



| Twyford Moda                             | 06 |
|--|----|
| Twyford Alcona                           | 07 |
| Twyford Option                           | 10 |
| Twyford BS Ware Classic                  | 11 |
| Twyford Avalon                           | 12 |
| Twyford Sola                             | 14 |
| Twyford Non Suited WCs                   | 18 |
| Twyford Concealed                        | 19 |
| Twyford Concealed Cisterns Matrix        | 20 |
| Twyford Urinals                          | 21 |
| Twyford Automatic Cisterns & Accessories | 23 |
| Twyford Fireclay                         | 24 |
| Twyford Doc.M                            | 25 |
| Twyford Stainless Steel                  | 27 |
| Twyford Baths                            | 33 |
| Twyford WC Seats                         | 37 |
| Twyford Accessories                      | 38 |
| Twyford Taps                             | 39 |
| Twyford Showering                        | 52 |
| Twyford Wastes                           | 54 |
| Twyford Wall Brackets And Wall Handles   | 55 |
| Twyford Replacement Parts List           | 56 |
|  |    |

GEBERIT

| Geberit Selnova                      | 59  |
|--------------------------------------|-----|
| Geberit Selnova Comfort              | 66  |
| Geberit Selnova Square               | 68  |
| Geberit Selnova Compact              | 70  |
| Geberit Smyle                        | 80  |
| Geberit Selnova Square S             | 82  |
| Geberit Renova Plan                  | 86  |
| Geberit Variform                     | 88  |
| Geberit Geo Showers                  | 91  |
| Geberit Option Mirrors               | 93  |
| Geberit Aquaclean Tuma               | 97  |
| Geberit Flush plates                 | 99  |
| Geberit Button Waste and Accessories | 104 |
| Geberit Cisterns and Frames          | 109 |
| Geberit Washbasin and Bidet Frames   | 114 |
| Geberit Seat Options                 | 118 |
|                                      |     |

|   | FAUL     |
|---|----------|
| Group 1 (Group TA)                                    |          |
| B.S. Ware (Classic) WC Suites                         | 11       |
| Group 1A (Group TB)                                   |          |
| Alcona Suite  | 7-9      |
| Alcona Suite  | 7-5      |
| Group 2 (Group TC)                                    |          |
| Moda BTW Suite  | 6        |
| Group 3 (Group TD)                                    |          |
| Avalon  | 12-13    |
| Avalon  | 12-13    |
| Group 4 (Group TE)                                    |          |
| Automatic Cisterns & Accessories                      | 19       |
| Avalon Rimless WC Suites                              | 13       |
| Belfast Sink  | 24       |
| Camden Urinal   | 21       |
| Centuarus Waterless Urinal                            | 21       |
| Cleaner's Fireclay Sink                               | 24       |
| Clifton Urinals (Incl Waterless)<br>Delphic WC Suites | 21<br>18 |
| Doc.m Rimless Packs                                   | 25-26    |
| Nile Squatting Pan                                    | 18       |
| Sola Washbasins                                       | 16-17    |
| Sola WCs (Incl Rimless)                               | 14-15    |
| Spectrum Urinal                                       | 21       |
| Urinal Division                                       | 21       |
| Washing Troughs Fireclay                              | 24       |
| WC Suites Non Suited                                  | 18       |
| Group 5 (Group TF)                                    |          |
| Celtic Steel Baths                                    | 33       |
| Neptune Steel Baths                                   | 33       |
|   |          |
| Group 6 (Group TG)                                    |          |
| Shallow Steel Baths                                   | 34       |
|   |          |

PAGE

PAGE

| Group 7 (Group TH)   |          |
|--|----------|
| Aspect Acrylic Baths   | 35       |
| Athena Acrylic Baths<br>Galerie Callisto Bath Panels               | 35<br>37 |
| Neptune Bath Panels  | 38       |
| Omnifit Bath Panels  | 37       |
| Opal Acrylic Baths   | 35-36    |
| Signature Acrylic Baths  | 35       |
| View With Total Install® Bath Panels                               | 37       |
| Group 8 (Group FI)   |          |
| Bathroom Accessories   | 40       |
| Concealed Cisterns And Matrix Table                                | 20       |
| Taps & Mixers - Commercial   | 47-50    |
| Taps & Mixers - X120 Shower Valves                                 | 46       |
| Taps & Mixers - X50  | 41<br>42 |
| Taps & Mixers - X52 Low Flow<br>Taps & Mixers - X60                | 42       |
| Taps & Mixers - X62  | 44       |
| Taps & Mixers - X70  | 45       |
|  |          |
| Group TI   |          |
| Doc.m Accessories  | 40       |
| Legs, Brackets, Wall Hangers                                       | 55       |
| Wastes For Washbasins, Baths, Sinks, Showers & Urinals<br>WC Seats | 54<br>39 |
| Shower Valves, Heads & Accessories                                 | 39<br>51 |
|  | 01       |
| Group 12 (Group TM)  |          |
| Replacement Parts  | 56-58    |
|  |          |
| Group 13 (Group TQ)  |          |
| Option Suite   | 10       |
|  |          |
| Group GH   |          |
| Twyford Trays Shower Trays   | 52-53    |
|  |          |
| Group XX   |          |
| Stainless Steel Professional Products                              | 27-32    |
| Taps & Mixers – Accessories  | 41-50    |
|  |          |

Note: Colour Codes Are Depicted By Last 2 Digits Of Product Reference (Where Applicable). Example: "WH" = White



WHETHER YOU'RE LOOKING FOR A PRODUCT FOR A HOUSING RENOVATION OR A COMMERCIAL DEVELOPMENT, TWYFORD HAVE PLENTY OF DESIGNS AND STYLES TO CHOOSE FROM. PLENTY TO SUIT EVERY TASTE AND EVERY BUDGET, EVERY SIZE AND EVERY SHAPE OF BATHROOM. PLUS LOTS OF INNOVATIONS AND SMART FEATURES AND ALL WITH THE TWYFORD GUARANTEE OF QUALITY.

Specification details can be found at www.twyfordbathrooms.com

#### **CLEVER THINKING**

Twyford are constantly introducing innovative, market leading ideas to make the bathroom experience even better - like the first ever Rimfree® toilet, Proclean glass coating and the water saving Flushwise<sup>®</sup> system.

Clever technology, smart design features.

#### **EXPERIENCED TEAM**

Twyford continue delivering - from design and production to marketing and merchandising. From customer service to after sales, we're all dedicated to delivering the very best in products, service and support.

#### **FEATURES**



Our unique Total Install<sup>®</sup> system makes the installation of toilets and bathroom fittings quicker and simpler than ever before. Giving a perfect and professional finish to every job.

Twyford's water saving dual 4/2.6 litre flushing system.



### **GREAT EXPERIENCE**

Twyford have been leaders in bathroom design for over 160 years, with a reputation for guaranteed quality and superb performance along the way.

#### **GOOD LOOKS**

Twyford bathroom ranges don't just perform superbly, they look terrific too. Form and function combine to create style statements for the modern bathroom. Practical and durable, smart and stunning. The perfect solution, every time.



A toilet that has no rim meaning there is nowhere for germs to hide and making it easier to clean.

| TWYFORD MODA |  |                                | GROUP TC       | TWYFORD ALCONA                       |  |   | G      | ROUP TB                            |
|--------------|--|--------------------------------|----------------|--------------------------------------|--|---|--------|------------------------------------|
|              |  |                                |                | (GROUP 1A)                           |  |   |        |                                    |
|              | Back-to-Wall WC Suite<br>Part Number Description   | White                          | Other Pallet   | WC S<br>Part                         | uite<br>Number Description   | White   | Other  | Pallet                             |
|              | MD1438WHBack-to-wall toilet pan, horizontal outletMD7815WHSeat and cover with stainless steel hingesMD7851WHSeat and cover with soft closing mechanism | £196.43<br>D£63.65<br>D£110.27 | 16<br>96<br>96 | AR11<br>AR23<br>AR78<br>AR78<br>AR78 | <ul> <li>48WH Close coupled WC pan with horizontal outlet</li> <li>45WH Close coupled WC pan with bottom outlet</li> <li>42WH Cistern and fittings, dual flush 4/2.6 litre push button</li> <li>15WH Seat and cover with metal hinges</li> <li>53WH Seat and cover with soft closing mechanism, chrome hinges</li> <li>10WH Seat and cover with plastic hinges</li> <li>20XX Pan to floor fixings</li> </ul> | £72.98<br>£72.98<br>£79.57<br>D£42.78<br>D£81.42<br>D£26.95 | D£5.81 | 18<br>18<br>34<br>108<br>50<br>108 |

# 0

### 550mm Semi-Recessed Washbasin

| Part Number | Description                                     | White   | Other | Pallet |
|-------------|---|---------|-------|--------|
| MD4621WH    | 550 x 445mm semi-recessed washbasin, 1 tap hole | £195.64 |       | 24     |
|             | Note this basin includes fixing kit             |         |       |        |



AR1438WH AR7815WH AR7853WH

Part Number Description

Back-to-Wall WC Suite

Back-to-wall WC pan with horizo Seat and cover with metal hinge Seat and cover with soft closing

**Sflush** Wise

### Wall-Hung WC Suite

| Part Number | Description |
|-------------|-------------|

| <b>flush</b><br>WISE |    |
|----------------------|----|
| C pan with horizo    | nt |

AR1738WH Wall-hung WC SR8138XX Wall-hung fixing kit AR7815WH Seat and cover with metal hinge AR7853WH Seat and cover with soft closing

### Washbasins - 600, 550 & 500mm

| Part Number | Description                        | White  | Other  | Pallet |
|-------------|------------------------------------|--------|--------|--------|
| AR4311WH    | 600mm washbasin, 1 centre tap hole | £58.21 |        | 24     |
| AR4312WH    | 600mm washbasin, 2 tap hole        | £58.21 |        | 24     |
| AR4211WH    | 550mm washbasin, 1 centre tap hole | £55.43 |        | 24     |
| AR4212WH    | 550mm washbasin, 2 tap hole        | £55.43 |        | 24     |
| AR4111WH    | 500mm washbasin, 1 centre tap hole | £52.78 |        | 24     |
| AR4112WH    | 500mm washbasin, 2 tap hole        | £52.78 |        | 24     |
| SR1018XX    | Wall bolts                         |        | •£7.56 | -      |

Note: All wall bolts listed are masonry (for use on solid walls). Discount as Group 8 (TI)

|                             | White   | Other | Pallet |
|-----------------------------|---------|-------|--------|
| zontal outlet               | £141.82 |       | 24     |
| les                         | ◆£42.78 |       | 108    |
| ig mechanism, chrome hinges | •£81.42 |       | 50     |
|                             |         |       |        |

|                            | White   | Other    | Pallet |
|----------------------------|---------|----------|--------|
| ntal outlet                | £117.02 |          | 20     |
|                            |         | ◆£117.02 | 64     |
| es                         | •£42.78 |          | 108    |
| g mechanism, chrome hinges | +£81.42 |          | 50     |
|                            |         |          |        |

Please refer to page 20 for a complete list of lever cisterns. For push button cisterns please visit www.geberit.co.uk

| TWYFORD ALCONA |              |  |                 | G       | ROUP TB | TWYFORD ALCONA                                  |                  |  |        | c        | GROUP TB |
|----------------|--------------|--|-----------------|---------|---------|---|------------------|--|--------|----------|----------|
| (GROUP 1A)     |              |  |                 |         |         | (GROUP 1A)                                      |                  |  |        |          |          |
| ø              | 400mm Hand   | drinse Washbasin                             |                 |         |         | -   | 350mm Corne      | er Washbasin   |        |          |          |
|                | Part Number  | Description                                  | White           | Other   | Pallet  |   | Part Number      | Description  | White  | Other    | Pallet   |
|                | AR4811WH     | 400mm washbasin, 1 centre tap hole           | £48.49          |         | 57      |   | AR1911WH         | Corner handrinse basin 350mm, 1 tap hole                     | £72.64 |          |          |
|                | AR4812WH     | 400mm washbasin, 2 tap hole                  | £48.49          |         | 57      |   | WF8606CP         | Chrome bottle trap   |        | £44.17   |          |
|                | GR4910WH     | Full Pedestal                                | £50.80          |         | 48      |   | SR1015XX         | Wall Bolts (pair short)                                      |        | £7.56    |          |
|                | WF8606CP     | Chrome bottle trap                           |                 | •£44.17 | 180     |   | AR4920WH         | Full pedestal  |        |          |          |
|                | SR1018XX     | Wall bolts                                   |                 | •£7.56  | -       |   |                  |  |        |          |          |
|                |              |  |                 |         |         | R   | 560mm Count      | tertop Washbasin   |        |          |          |
|                |              |  |                 |         |         | R   | Part Number      | Description  | White  | Other    | Pallet   |
|                |              |  |                 |         |         |   | AR4561WH         | Countertop washbasin 560x480mm,1 tap hole                    | £66.29 |          | 24       |
|                | Pedestal/Ser | mi Pedestal                                  |                 |         |         | •   |                  |  |        |          |          |
|                | Part Number  | Description                                  | White           | Other   | Pallet  |   |                  |  |        |          |          |
|                | AR4920WH     | Pedestal for washbasins (600/550/500mm)      | £48.38          |         | 42      |   |                  |  |        |          |          |
|                | AR4960WH     | Semi pedestal for washbasins (600/550/500mm) | £42.06          |         | 36      |   |                  |  |        |          |          |
|                | GR4910WH     | Pedestal for handrinse washbasin             | <b>≜</b> £50.80 |         | 48      |   | Shelfs           |  |        |          |          |
|                |              |  |                 |         |         |   | Part Number      | Description  | White  | Other    | Pallet   |
|                |              |  |                 |         |         |   | AR9850WH         | Ceramic shelf - 500mm  | £26.23 |          | 90       |
|                |              |  |                 |         |         |   | AR9860WH         | Ceramic shelf - 600mm  | £28.80 |          | 90       |
|                |              | are Washbasin                                |                 |         |         |   |                  |  |        |          |          |
|                | Part Number  | Description                                  | White           | Other   | Pallet  |   |                  |  |        |          |          |
|                | AR4861WH     | Washbasin 600x450mm ,1 tap hole              | £63.26          |         | 20      | THE REPORT OF THE ADDRESS OF THE ADDRESS OF THE |                  |  |        |          |          |
|                | AR4930WH     | Full pedestal                                | £51.98          |         | 40      | T State Looked                                  | Total Install® F | Fittings Pack  |        |          |          |
| U              | SR1018XX     | Wall bolts                                   |                 | •£7.56  | -       |   | Part Number      | Description  | White  | Other    | Pallet   |
|                |              |  |                 |         |         | 1   | TI1967XX         | Total Install® fittings pack (basin bracket and fixings, pan |        | * £41.11 | 126      |
|                |              |  |                 |         |         |   |                  | to floor fixings, isolating valves, tiling spacers)          |        |          |          |
|                |              |  |                 |         |         |   |                  | Basin bracket fits 550, 600 & 650mm washbasins               |        |          |          |
|                | -            | are Washbasin                                |                 |         |         | I 💼 🔝   |                  |  |        |          |          |
| k.             | Part Number  | Description                                  | White           | Other   | Pallet  |   |                  |  |        |          |          |
|                | AR4841WH     | Handrinse washbasin 500x380mm ,1 tap hole    | £57.31          |         | 28      |   |                  |  |        |          |          |
|                | AR4930WH     | Full pedestal                                | £51.98          |         | 40      |   |                  |  |        |          |          |
| 10             |              |  |                 |         |         |   |                  |  |        |          |          |

•£7.56

-



#### 400mm Square Handrinse Washbasin

SR1018XX Wall bolts

| Part Number | Description                              | White  | Other | Pallet |
|-------------|--|--------|-------|--------|
| AR4801WH    | Handrinse washbasin 400x310mm,1 tap hole | £53.45 |       | 57     |
| AR4930WH    | Full pedestal                            | £51.98 |       | 40     |
| SR1015XX    | Wall Bolts (pair short)                  |        | £7.56 | -      |

| TWYFORD OPTION |             |   |         | G      | ROUP TQ | TWYFORD B.S. WARE CI | ASSIC         |  |
|----------------|-------------|---|---------|--------|---------|----------------------|---------------|--|
| (GROUP 13)     |             |   |         |        |         | (GROUP 1)            |               |  |
| *              | WC Suite    |   |         |        |         |                      | Low Level WC  | Suite  |
|                | Part Number | Description   | White   | Other  | Pallet  | 1 2                  | Part Number   | Description  |
|                | OT1148WH    | WC pan, horizontal outlet                             | £64.37  |        | 18      |                      | CC1131WH      | WC pan, S trap   |
|                | OT2396WH    | Fitted cistern with dual flush push button, 6/4 litre | £71.14  |        | 34      |                      | CC1132WH      | WC pan, P trap   |
|                | OT2421WH    | Fitted cistern with dual flush lever, 6/4 litre       | £71.14  |        | 24      |                      | CC1138WH      | WC pan, horizontal outlet  |
|                | OT2361WH    | Fitted cistern with lever, 6 litre                    | £71.14  |        | 24      |                      | CC2641WH      | Low level cistern & fittings, BSIO                                     |
|                | OT7815WH    | Seat and cover with stainless steel hinges            | £38.85  |        | 84      |                      |               | (including chrome lever)   |
|                | ST2810WH    | Seat and cover with plastic hinges                    | □£20.35 |        | 180     | P                    | CC2841WH      | Low level cistern & fittings, SSIO                                     |
|                | SR1020XX    | Pan to floor fixings                                  |         | 0£5.81 | -       | 100 1                | 00004014      | (including chrome lever)   |
|                |             | Pallet quantities only                                |         |        |         | and an article       | CC2648WH      | Low level cistern & fittings, BSIO<br>(including chrome lever and cove |
|                |             |   |         |        |         |                      | CC2848WH      | Low level cistern & fittings, SSIO<br>(including chrome lever and cove |
| ¥. ¥           | 550mm Wash  |   |         |        |         |                      | ST6882        | BS seat and cover with stainless<br>(WH,BK)                            |
|                | Part Number | Description   | White   | Other  | Pallet  |                      | ST6881        | BS seat ring with stainless steel                                      |
|                | OT4211WH    | Pedestal or wall fixing 550 x 450mm, 1 tap hole       | £47.88  |        | 24      |                      |               | (WH/BE)  |
|                | OT4212WH    | Pedestal or wall fixing 550 x 450mm, 2 tap hole       | £47.88  |        | 24      |                      |               |  |
|                | SR1018XX    | Wall bolts  |         | •£7.56 | -       | 274                  |               | - Cuito  |
|                |             | Pallet quantities only                                |         |        |         |                      | High Level WC |  |
|                |             |   |         |        |         | the second second    | Part Number   | Description  |

| Part Number | Description                        | White           | Other  | Pallet |
|-------------|------------------------------------|-----------------|--------|--------|
| AR4812WH    | 400mm washbasin, 2 tap hole        | * £48.49        |        | 57     |
| AR4811WH    | 400mm washbasin, 1 tap hole        | * £48.49        |        | 57     |
| GR4910WH    | Pedestal for 400mm handrinse basin | <b>≜</b> £50.80 |        | 48     |
| SR1015XX    | Wall bolts short                   |                 | •£7.56 | -      |

| Pedestal    |                                    |          |       |        |
|-------------|------------------------------------|----------|-------|--------|
| Part Number | Description                        | White    | Other | Pallet |
| OT4910WH    | Pedestal for 550mm washbasin       | £37.92   |       | 40     |
| GR4910WH    | Pedestal for 400mm handrinse basin | ≜ £50.80 |       | 48     |
|             | Pallet quantities only             |          |       |        |



-

#### Total Install® Fittings Pack

| Part Number | Description  | White | Other   | Pallet |
|-------------|--|-------|---------|--------|
| TI1967XX    | Total Install <sup>®</sup> fittings pack (basin bracket and fixings, pan |       | •£41.11 | 126    |



### 560mm Washbasin

CC1138WH

CX7630WH

SR1300XX

CF6414WH

ST6882..

ST6881..

(WH/BE)

| Part Number | Description                                     | White  | Other   | Pallet |
|-------------|---|--------|---------|--------|
| CC4212WH    | Pedestal or wall fixing 560 x 415mm, 2 tap hole | £44.58 |         | 24     |
| SR1005XX    | Brackets (cast iron)                            |        | +£45.38 | -      |

| Standard Pede | Standard Pedestal |  |  |  |  |
|---------------|-------------------|--|--|--|--|
| Part Number   | Description       |  |  |  |  |
| VC5910WH      | Pedestal          |  |  |  |  |

| White   | Other  | Pallet   |
|---------|--|--|
| £60.61  |  | -  |
| £60.61  |  | -  |
| £60.61  |  | 24   |
| £91.58  |  | 36   |
| £91.58  |  | 36   |
| £91.58  |  | 36   |
| £91.58  |  | 36   |
| □£95.10 | □£95.10  | 60   |
| □£52.02 | □£52.02  | 90   |
|         | £60.61<br>£60.61<br>£91.58<br>£91.58<br>£91.58<br>£91.58<br>£91.58 | £60.61<br>£60.61<br>£91.58<br>£91.58<br>£91.58<br>£91.58<br>£91.58<br>£91.58<br>£91.58 |

| Description   | White   | Other   | Pallet |
|---|---------|---------|--------|
| WC pan with horizontal outlet   | £60.61  |         | 24     |
| High level cistern & fittings, SSIO                                   | £183.11 |         | 36     |
| Cistern brackets  |         | £36.02  | 300    |
|   |         |         |        |
| Plastic flush pipe & clip   | £5.09   |         | 321    |
| BS seat and cover with stainless steel hinges, bottom fix<br>(WH, BK) | ◆£95.10 | +£95.10 | 60     |
| BS seat ring with stainless steel hinges, bottom fix                  | +£52.02 | +£52.02 | 90     |

| White  | Other | Pallet |
|--------|-------|--------|
| £33.21 |       | 40     |

| ORD AVALON |   |  |                         | G       | ROUP TE         | TWYFORD AVALON |   |   |  |                         |  | GROUP |
|------------|---|--|-------------------------|---------|-----------------|----------------|---|---|--|-------------------------|--|-------|
| P 3)       |   |  |                         |         |                 | (GROUP 3)      |   |   |  |                         |  |       |
|            | WC Suite  |  |                         |         |                 |                | Avalon Rimles   | s Close Coupled Pan   | ı  |                         |  |       |
| 3          | Part Number                                     | Description  | White                   | Other   | Pallet          |                | Part Number   | Description   |  | White                   | Other  | P     |
|            | AV1168WH  | Close coupled WC pan with horizontal outlet  | £318.30                 |         | 12              |                | AV1968WH  | Avalon rimless pan  | I  | £350.11                 |  |       |
|            | AV2611WH  | Close coupled cistern and fittings, BSIO   | £192.94                 |         | 36              |                | AV2661WH  | Cistern and fittings  | BSIO 6 or 4 litre  | •£192.94                |  |       |
| 4          |   | (including chrome spatula lever)   |                         |         |                 |                | AV2668WH  | Cistern and fittings  | BSIO 6 or 4 litre inc cover up   | +£200.37                |  |       |
|            | AV2711WH  | Close coupled cistern and fittings, BSIO<br>complete with cover clip (including chrome spatula lever)  | £200.37                 |         | 36              |                | AV7875WH  | Seat and cover with   | h SS top fix hinge, stability buffers  | £132.71                 |  |       |
|            | AV7840WH  | Seat and cover with chrome plated hinges   | £132.71                 |         | 60              |                | AV7865BE  | Seat and cover with   | h SS top fix hinge, stability buffers  |                         | £132.71  |       |
|            | ////0404/11                                     | Alternative seats:   | 2102.71                 |         | 00              |                | AV7865GY  | Seat and cover with   | h SS top fix hinge, stability buffers  |                         | £132.71  |       |
|            | AV7881WH  | 25mm seat ring with chrome plated hinges (no cover)  | £123.94                 |         | -               |                | AV7886WH  | Seat ring with SS to  | op fix hinge, stability buffers  | £123.94                 |  |       |
|            | AV7881BE  | 25mm seat ring with chrome plated hinges (no cover)  | 2.20.0                  | £123.94 | -               |                | AV7886BE  | Seat ring with SS to  | op fix hinge, stability buffers  |                         | £123.94  |       |
|            | AV7842WH  | Cover only   | £27.25                  |         | -               |                | AV7886GY  | Seat ring with SS to  | op fix hinge, stability buffers  |                         | £123.94  |       |
|            |   | For Avalon grab rails see page 42  |                         |         |                 |                | AV7886RD  | Seat ring with SS to  | op fix hinge, stability buffers  |                         | £123.94  |       |
|            |   |  |                         |         |                 |                | Avalon Back-T   | o-Wall Pimless Pan  |  |                         |  |       |
|            | Back-To-Wall )                                  | WC Suite   |                         |         |                 |                |   | o-Wall Rimless Pan<br>Description   | Offush   | White                   | Other  | F     |
|            | Back-To-Wall V<br>Part Number                   |  | White                   | Other   | Pallet          | 0              | Part Number   | Description   |  |                         | Other  | Ρ     |
|            | Part Number                                     | Description  | White                   | Other   | Pallet          | 0              |   | Description<br>Avalon rimless WC  | pan with horizontal outlet 450mm   | <b>White</b><br>£350.11 | Other  | Ρ     |
| 1          | <b>Part Number</b><br>AV1168WH                  | <b>Description</b><br>Back-to-wall pan with horizontal outlet  | <b>White</b><br>£318.30 | Other   | Pallet<br>12    | 0              | <b>Part Number</b><br>AV1968WH  | Description<br>Avalon rimless WC  | pan with horizontal outlet 450mm<br>lastic cistern with lever, SSIO  |                         |  |       |
| -          | Part Number                                     | <b>Description</b><br>Back-to-wall pan with horizontal outlet<br>Concealed cistern, single flush lever, SS10, 6 litre  |                         |         | 12              |                | Part Number<br>AV1968WH<br>CX9560XX   | <b>Description</b><br>Avalon rimless WC<br>6 litre concealed pl<br>Spatula lever availa   | pan with horizontal outlet 450mm<br>lastic cistern with lever, SSIO  |                         | □£84.32  |       |
|            | <b>Part Number</b><br>AV1168WH<br>CX9560XX      | <b>Description</b><br>Back-to-wall pan with horizontal outlet<br>Concealed cistern, single flush lever, SS10, 6 litre<br>(chrome plated lever up to 114mm duct)                            |                         | £84.32  | 12<br>40        |                | Part Number<br>AV1968WH<br>CX9560XX<br>CF3109CP   | <b>Description</b><br>Avalon rimless WC<br>6 litre concealed pl<br>Spatula lever availa<br>Seat and cover with  | pan with horizontal outlet 450mm<br>lastic cistern with lever, SSIO<br>able  | £350.11                 | □£84.32  |       |
|            | Part Number<br>AV1168WH<br>CX9560XX<br>CF3109CP | <b>Description</b><br>Back-to-wall pan with horizontal outlet<br>Concealed cistern, single flush lever, SS10, 6 litre<br>(chrome plated lever up to 114mm duct)<br>Spatula lever available | £318.30                 |         | 12<br>40<br>200 |                | Part Number<br>AV1968WH<br>CX9560XX<br>CF3109CP<br>AV7875WH   | Description<br>Avalon rimless WC<br>6 litre concealed pl<br>Spatula lever availa<br>Seat and cover with<br>Seat and cover with  | pan with horizontal outlet 450mm<br>lastic cistern with lever, SSIO<br>able<br>h SS top fix hinge, stability buffers   | £350.11                 | □£84.32<br>□£83.17   |       |
|            | <b>Part Number</b><br>AV1168WH<br>CX9560XX      | <b>Description</b><br>Back-to-wall pan with horizontal outlet<br>Concealed cistern, single flush lever, SS10, 6 litre<br>(chrome plated lever up to 114mm duct)                            |                         | £84.32  | 12<br>40        |                | Part Number<br>AV1968WH<br>CX9560XX<br>CF3109CP<br>AV7875WH<br>AV7865BE   | Description<br>Avalon rimless WC<br>6 litre concealed pl<br>Spatula lever availa<br>Seat and cover with<br>Seat and cover with<br>Seat and cover with   | pan with horizontal outlet 450mm<br>lastic cistern with lever, SSIO<br>able<br>h SS top fix hinge, stability buffers<br>h SS top fix hinge, stability buffers  | £350.11                 | □£84.32<br>□£83.17<br>£132.71                                  |       |
|            | Part Number<br>AV1168WH<br>CX9560XX<br>CF3109CP | <b>Description</b><br>Back-to-wall pan with horizontal outlet<br>Concealed cistern, single flush lever, SS10, 6 litre<br>(chrome plated lever up to 114mm duct)<br>Spatula lever available | £318.30                 | £84.32  | 12<br>40<br>200 |                | Part Number<br>AV1968WH<br>CX9560XX<br>CF3109CP<br>AV7875WH<br>AV7865BE<br>AV7865BE                                     | Description<br>Avalon rimless WC<br>6 litre concealed pl<br>Spatula lever availa<br>Seat and cover with<br>Seat and cover with<br>Seat and cover with<br>Seat ring with SS to   | pan with horizontal outlet 450mm<br>lastic cistern with lever, SSIO<br>able<br>h SS top fix hinge, stability buffers<br>h SS top fix hinge, stability buffers<br>h SS top fix hinge, stability buffers   | £350.11<br>£132.71      | □£84.32<br>□£83.17<br>£132.71                                  | F     |
|            | Part Number<br>AV1168WH<br>CX9560XX<br>CF3109CP | <b>Description</b><br>Back-to-wall pan with horizontal outlet<br>Concealed cistern, single flush lever, SS10, 6 litre<br>(chrome plated lever up to 114mm duct)<br>Spatula lever available | £318.30                 | £84.32  | 12<br>40<br>200 |                | Part Number<br>AV1968WH<br>CX9560XX<br>CF3109CP<br>AV7875WH<br>AV7865BE<br>AV7865GY<br>AV7865GY                         | Description<br>Avalon rimless WC<br>6 litre concealed pl<br>Spatula lever availa<br>Seat and cover with<br>Seat and cover with<br>Seat and cover with<br>Seat ring with SS to<br>Seat ring with SS to   | pan with horizontal outlet 450mm<br>lastic cistern with lever, SSIO<br>able<br>h SS top fix hinge, stability buffers<br>h SS top fix hinge, stability buffers<br>h SS top fix hinge, stability buffers<br>op fix hinge, stability buffers  | £350.11<br>£132.71      | □£84.32<br>□£83.17<br>£132.71<br>£132.71                       |       |
|            | Part Number<br>AV1168WH<br>CX9560XX<br>CF3109CP | <b>Description</b><br>Back-to-wall pan with horizontal outlet<br>Concealed cistern, single flush lever, SS10, 6 litre<br>(chrome plated lever up to 114mm duct)<br>Spatula lever available | £318.30                 | £84.32  | 12<br>40<br>200 |                | Part Number<br>AV1968WH<br>CX9560XX<br>CF3109CP<br>AV7875WH<br>AV7865BE<br>AV7865GY<br>AV7886WH<br>AV7886BE             | Description<br>Avalon rimless WC<br>6 litre concealed pl<br>Spatula lever availa<br>Seat and cover with<br>Seat and cover with<br>Seat and cover with<br>Seat ring with SS to<br>Seat ring with SS to   | pan with horizontal outlet 450mm<br>lastic cistern with lever, SSIO<br>able<br>h SS top fix hinge, stability buffers<br>h SS top fix hinge, stability buffers<br>h SS top fix hinge, stability buffers<br>op fix hinge, stability buffers<br>op fix hinge, stability buffers   | £350.11<br>£132.71      | D£84.32<br>D£83.17<br>£132.71<br>£132.71<br>£123.94            | F     |
|            | Part Number<br>AV1168WH<br>CX9560XX<br>CF3109CP | <b>Description</b><br>Back-to-wall pan with horizontal outlet<br>Concealed cistern, single flush lever, SS10, 6 litre<br>(chrome plated lever up to 114mm duct)<br>Spatula lever available | £318.30                 | £84.32  | 12<br>40<br>200 |                | Part Number<br>AV1968WH<br>CX9560XX<br>CF3109CP<br>AV7875WH<br>AV7865BE<br>AV7865GY<br>AV7886WH<br>AV7886BE<br>AV7886BE | Description<br>Avalon rimless WC<br>6 litre concealed pl<br>Spatula lever availa<br>Seat and cover with<br>Seat and cover with<br>Seat and cover with<br>Seat ring with SS to<br>Seat ring with SS to   | pan with horizontal outlet 450mm<br>lastic cistern with lever, SSIO<br>able<br>h SS top fix hinge, stability buffers<br>h SS top fix hinge, stability buffers<br>op fix hinge, stability buffers | £350.11<br>£132.71      | D£84.32<br>D£83.17<br>£132.71<br>£132.71<br>£123.94<br>£123.94 | F     |
|            | Part Number<br>AV1168WH<br>CX9560XX<br>CF3109CP | <b>Description</b><br>Back-to-wall pan with horizontal outlet<br>Concealed cistern, single flush lever, SS10, 6 litre<br>(chrome plated lever up to 114mm duct)<br>Spatula lever available | £318.30                 | £84.32  | 12<br>40<br>200 |                | Part Number<br>AV1968WH<br>CX9560XX<br>CF3109CP<br>AV7875WH<br>AV7865BE<br>AV7865GY<br>AV7886WH<br>AV7886BE<br>AV7886BE | Description<br>Avalon rimless WC<br>6 litre concealed pl<br>Spatula lever availa<br>Seat and cover with<br>Seat and cover with<br>Seat and cover with<br>Seat ring with SS to<br>Seat ring with SS to<br>Seat ring with SS to<br>Seat ring with SS to<br>Seat ring with SS to | pan with horizontal outlet 450mm<br>lastic cistern with lever, SSIO<br>able<br>h SS top fix hinge, stability buffers<br>h SS top fix hinge, stability buffers<br>op fix hinge, stability buffers | £350.11<br>£132.71      | D£84.32<br>D£83.17<br>£132.71<br>£132.71<br>£123.94<br>£123.94 | Ρ     |



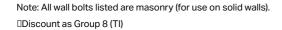
AV7886BE

AV7886GY AV7886RD

WF1240WH

WF1241WH

AV4912WH



| o-Wall Rimless 700mm Projection WC Pan                  |          |         |        |
|---|----------|---------|--------|
| Description   | White    | Other   | Pallet |
| Avalon back-to-wall rimless 700mm projection WC pan     | £619.92  |         | 8      |
| 50mm extension to a acheive 750mm extension             | *£117.33 |         | 40     |
| 6 litre concealed plastic cistern with lever, SSIO      |          | •£84.32 | 40     |
| Spatula lever available                                 |          | +£83.17 | 200    |
| Seat and cover with SS top fix hinge, stability buffers | £132.71  |         | -      |
| Seat and cover with SS top fix hinge, stability buffers |          | £132.71 | -      |
| Seat and cover with SS top fix hinge, stability buffers |          | £132.71 | -      |
| Seat ring with SS top fix hinge, stability buffers      | £123.94  |         | -      |
| Seat ring with SS top fix hinge, stability buffers      |          | £123.94 | -      |
| Seat ring with SS top fix hinge, stability buffers      |          | £123.94 | -      |
| Seat ring with SS top fix hinge, stability buffers      |          | £123.94 | -      |
| With P trap outlet connector                            | •£8.82   |         | 200    |
| With S or turned P trap connector                       | •£19.53  |         | 100    |
| Back support with cushion                               | £146.83  |         | 40     |

| TWYFORD SOLA |   |                                 | G                  | ROUP TE                    | TWYFORD SOLA GROUP TE  |
|--------------|---|---------------------------------|--------------------|----------------------------|--|
| (GROUP 4)    |   |                                 |                    |                            | (GROUP 4)  |
| +            | School Rimless Close Coupled 300mm Part Number Description  | White                           | Other              | Pallet                     | Back-To-Wall Rimless Pan 400mm<br>Part Number Description White Other Pallet   |
|              | <ul> <li>SA1512WH WC pan with horizontal outlet back-to-wall or close coup</li> <li>CX9540XX Concealed cistern, 4 litre flush</li> <li>AV2661WH Cistern and fittings BSIO 6 or 4 litre</li> <li>AV2668WH Cistern and fittings BSIO 6 or 4 litre including cover clip</li> <li>SA1304 Rimless seat open ring with top fix stainless steel hinges (WH or BE)</li> </ul> | *£192.94<br>*£200.37            | •£84.32<br>•£73.26 | 18<br>40<br>24<br>24<br>90 | SA1968WHSola rimless WC horizontal outlet 400mm£252.1112AV7875WHSeat and cover with SS top fix hinge, stability buffers£132.71-AV7865BESeat and cover with SS top fix hinge, stability buffers£132.71-AV7865GYSeat and cover with SS top fix hinge, stability buffers£132.71-AV7886WHSeat ring with SS top fix hinge, stability buffers£132.71-AV7886BESeat ring with SS top fix hinge, stability buffers£123.94-AV7886BESeat ring with SS top fix hinge, stability buffers£123.94-AV7886GYSeat ring with SS top fix hinge, stability buffers£123.94-AV7886RDSeat ring                                   |
| · ·          | School Rimless Close Coupled 350mm Part Number Description  | White                           | Other              | Pallet                     | School Rimless Back-To-Wall 300mm<br>Part Number Description White Other Pallet  |
|              | SA1514WHWC pan, horizontal outlet back to wall or close coupledAV2661WHCistern and fittings BSIO 6 or 4 litreAV2668WHCistern and fittings BSIO 6 or 4 litre including cover clip  | £229.18<br>*£192.94<br>*£200.37 |                    | 18<br>24<br>24             | SA1512WH       WC pan with horizontal outlet back-to-wall or close coupled       £218.28       18         SA1304       Rimless seat open ring with top fix stainless steel hinges       •£73.26       •£73.26       90         (WH or BE)       (WH or BE)       •£73.26 |

90

| Close Coup | led Rimless Pan |
|------------|-----------------|
| 0.000 0000 |                 |

SA1306..

|    | •           |   |          |         |        |
|----|-------------|---|----------|---------|--------|
| I  | Part Number | Description   | White    | Other   | Pallet |
| \$ | SA1968WH    | Sola rimless pan  | £252.11  |         | 12     |
|    | AV2661WH    | Cistern and fittings BSIO 6 or 4 litre                  | +£192.94 |         | 24     |
|    | AV2668WH    | Cistern and fittings BSIO 6 or 4 litre inc cover clip   | +£200.37 |         | 24     |
|    | AV7875WH    | Seat and cover with SS top fix hinge, stability buffers | £132.71  |         | -      |
|    | AV7865BE    | Seat and cover with SS top fix hinge, stability buffers |          | £132.71 | -      |
|    | AV7865GY    | Seat and cover with SS top fix hinge, stability buffers |          | £132.71 | -      |
|    | AV7886WH    | Seat ring with SS top fix hinge, stability buffers      | £123.94  |         | -      |
|    | AV7886BE    | Seat ring with SS top fix hinge, stability buffers      |          | £123.94 | -      |
|    | AV7886GY    | Seat ring with SS top fix hinge, stability buffers      |          | £123.94 | -      |
|    | AV7886RD    | Seat ring with SS top fix hinge, stability buffers      |          | £123.94 | -      |
|    |             |   |          |         |        |

•£73.26

•£73.26

Rimless seat ring with top fix stainless steel hinges (WH or BE)



| School Rimless Back-To-Wall 350mm |             |  |  |  |
|-----------------------------------|-------------|--|--|--|
| Part Number                       | Description |  |  |  |
|                                   |             |  |  |  |

SA1514WH SA1306..

WC pan with horizontal outlet ba Rimless seat ring with top fix stai

| <b>Oflush</b><br>Wise                    | White   | Other   | Pallet |
|--|---------|---------|--------|
| outlet back-to-wall or close coupled     | £229.18 |         | 18     |
| op fix stainless steel hinges (WH or BE) | •£73.26 | +£73.26 | 90     |

| TWYFORD SOLA |              |   |         | G       | ROUP TE | TWYFORD SOLA |               |                                   |
|--------------|--------------|---|---------|---------|---------|--------------|---------------|-----------------------------------|
| (GROUP 4)    |              |   |         |         |         | (GROUP 4)    |               |                                   |
|              | Sola Washbas | ins - 400, 500 & 600mm                                      |         |         |         |              | Sola Spectrum | n Washbasin 500, 600mm            |
|              | Part Number  | Description   | White   | Other   | Pallet  |              | Part Number   | Description                       |
| A A          | SA4111WH     | 400mm, 1 centre tap hole                                    | £99.58  |         | 30      |              |               | Concealed outlet washbasin, no ta |
|              | SA4112WH     | 400mm, 2 tap hole   | £99.58  |         | 30      |              | SA4280WH      | 500mm washbasin, no tap hole, ba  |
| •            | SA4211WH     | 500mm, 1 centre tap hole                                    | £144.20 |         | 24      |              |               | no chainstay, wall fixing         |
|              | SA4212WH     | 500mm, 2 tap hole   | £144.20 |         | 24      |              |               | Extras to be ordered separately:  |
|              | SA4311WH     | 600mm, 1 centre tap hole                                    | £194.66 |         | 20      |              | SR1314XX      | Basin fitting kit                 |
|              | SA4312WH     | 600mm, 2 tap hole   | £194.66 |         | 20      |              |               |                                   |
|              | SR1015XX     | Wall bolts - short (120mm)                                  |         | □£7.56  | -       |              |               |                                   |
|              | SR1018XX     | Wall bolts - standard (140mm)                               |         | □£7.56  | -       |              |               |                                   |
|              |              | Alternative fixings:  |         |         |         |              |               |                                   |
|              | TI1960XX     | Total Install <sup>®</sup> 500/600mm basin pack 280 centres |         | □£41.29 | 90      |              | 450mm Sola O  | ptimise Semi-Recessed Washbasir   |
|              | TI1961XX     | Total Install <sup>®</sup> 400mm basin pack 225 centres     |         | □£27.50 | 126     |              | Part Number   | Description                       |
|              | SR5307XX     | Wall hangers, pair (for use with 400)                       |         | □£3.45  | 5250    |              |               | -                                 |
|              |              |   |         |         |         |              | SA4621WH      | 450 x 380mm, 1 centre tap hole wi |
|              |              |   |         |         |         |              | SA4622WH      | 450 x 380mm, 2 tap hole with over |



| m | Sola Medical V | Vashbasins - 400, 500 & 600mm |
|---|----------------|-------------------------------|
| # | Part Number    | Description                   |

| Part Number | Description   | White   | Other   | Pallet |
|-------------|---|---------|---------|--------|
| SA4150WH    | 400mm, no tap hole, no overflow, no chainstay           | £99.58  |         | 36     |
| SA4155WH    | 400mm, 1 tap hole right hand, no overflow, no chainstay | £99.58  |         | 30     |
| SA4156WH    | 400mm, 1 tap hole left hand, no overflow, no chainstay  | £99.58  |         | 30     |
| SA4152WH    | 400mm, 2 tap hole, no overflow, no chainstay            | £99.58  |         | 36     |
| SA4250WH    | 500mm, no tap hole, no overflow, no chainstay           | £144.20 |         | 24     |
| SA4255WH    | 500mm, 1 tap hole right hand, no overflow, no chainstay | £144.20 |         | 24     |
| SA4256WH    | 500mm, 1 tap hole left hand, no overflow, no chainstay  | £144.20 |         | 24     |
| SA4252WH    | 500mm, 2 tap hole, no overflow, no chainstay            | £144.20 |         | 24     |
| SA4251WH    | 500mm, 1 tap hole centre, no overflow, no chainstay     | £144.20 |         | 24     |
| SA4350WH    | 600mm, no tap hole, no overflow, no chainstay           | £194.66 |         | 20     |
| SA4355WH    | 600mm, 1 tap hole right hand, no overflow, no chainstay | £194.66 |         | 20     |
| SA4356WH    | 600mm, 1 tap hole left hand, no overflow, no chainstay  | £194.66 |         | 20     |
| SA4352WH    | 600mm, 2 tap hole, no overflow, no chainstay            | £194.66 |         | 20     |
| SR1015XX    | Wall bolts - short (120mm)                              |         | □£7.56  | -      |
| SR1018XX    | Wall bolts - standard (140mm)                           |         | □£7.56  | -      |
|             | Alternative fixings:                                    |         |         |        |
| TI1960XX    | Total Install® 500/600mm basin pack 280 centres         |         | □£41.29 | 90     |
| TI1961XX    | Total Install <sup>®</sup> 400mm basin pack 225 centres |         | □£27.5  | 126    |
| SR5307XX    | Wall hangers, pair (for use with 400mm)                 |         | □£3.45  | 5250   |

|  | White   | Other   | Pallet |
|--|---------|---------|--------|
| o tap holes:<br>e, back outlet, no overflow, | £163.24 |         | 16     |
| y:   |         | □£46.69 | 280    |

#### l Washbasin

|                                    | White   | Other | Pallet |
|------------------------------------|---------|-------|--------|
| e tap hole with overflow chainstay | £159.26 |       | 36     |
| ole with overflow chainstay        | £159.26 |       | 36     |

| VYFORD NON SUITED | OWCS           |   |                 | 0       | GROUP TE | TWYFORD C            | CONCEALED  |                     | GRO |
|-------------------|----------------|---|-----------------|---------|----------|----------------------|--|---------------------|-----|
| ROUP 4)           |                |   |                 |         |          | (GROUP 8)            | Number System - Colour Codes 7th and 8th charact   | ers                 |     |
|                   | Nile Squatting | Pan   |                 |         |          |                      |  |                     |     |
|                   | Part Number    | Description   | White           | Other   | Pallet   | Part Number          | Description  | Finish              |     |
|                   | WC3390WH       | Squatting pap no tran   | £396.20         |         | 24       |                      | Concealed Cisterns - Lever   |                     |     |
|                   | CX7630WH       | Squatting pan, no trap<br>High level cistern and fittings, SSIO                                 | •£183.11        |         | 36       | CX9560XX             | Concealed cistern, single flush, lever, SSIO, 6 litre  | Chrome plated lever |     |
|                   | CF4220XX       | Rubber inlet connector  | • 1105.11       | •£2.76  | 5000     |                      | (chrome plated lever up to 114mm duct)   | <b>.</b>            |     |
| -                 | SR1300XX       | Cistern brackets  |                 | •£36.02 | 300      | CX9561XX             | Concealed cistern, single flush, lever, BSIO, 6 litre  | Chrome plated lever |     |
|                   |                |   | <b>▲</b> €11.20 | *£30.02 |          |                      | (chrome plated lever up to 114mm duct)   |                     |     |
|                   | CF6415WH       | Flushpipe and clip  | ◆£11.29         |         | 10,000   | CX9540XX             | Concealed cistern, single flush, lever, SSIO, 4 litre<br>(chrome plated lever up to 114mm duct)<br>with delayed action inlet valve |                     |     |
|                   |                |   |                 |         |          | CX9564XX             | Concealed cistern, dual flush, lever, SSIO, 6/4 litre<br>(chrome plated lever up to 114mm duct) with delayed action inlet valve    | Chrome plated lever |     |
|                   | Delphic Back   | Inlet   |                 |         |          |                      |  |                     |     |
|                   | Part Number    | Description   | White           | Other   | Pallet   | 05210000             | Optional Extras<br>Spatula lever (for 114mm wall depth)  |                     |     |
|                   | MO1740MU       | WO non Ditton hook inlat  | 0007 50         |         | 10       | CF3109CP<br>CF3018CP | Extended duct Lever (for up to 225mm wall depth)   |                     |     |
|                   | WC1742WH       | WC pan, P trap, back inlet  | £337.56         |         | 16       | CF3018CP<br>CF3017CP | Extended duct Lever (for up to 340mm wall depth)   |                     |     |
| and the second    | CX9561XX       | Concealed cistern, single flush, lever, BS10, 6 litre<br>(chrome plated lever up to 114mm duct) |                 | •£84.32 | 40       | 61 30 17 61          |  |                     |     |
| 12                | ST6881         | BS seat ring, stainless steel hinges, bottom fix (WH,BE)  | •£52.02         | •£52.02 | 90       |                      | Replacement push buttons - for use with CX9660XX/CX9640XX/CX9644XX   |                     |     |
|                   | ST6882         | BS seat and cover, stainless steel hinges, bottom fix (WH, BK)                                  | •£95.10         | •£95.10 | 60       | CF9001CP             | Air button, single flush, small button - chrome plated (for 3-40mm panel depth)  | Chrome plated       |     |
|                   | CF6220WH       | Flushpipe 560 x 405mm   | •£4.44          |         | 150      | CF9001SS             | Air button, single flush, small button - stainless steel (for 3-40mm panel depth)  | Stainless steel     |     |
|                   |                |   |                 |         |          | CF9091SS             | Air button, single flush, small button- stainless steel<br>(extended to fit 60-290mm panel depth)                                  | Stainless steel     |     |
|                   |                |   |                 |         |          |                      | Concealed cisterns - push button, dual flush   |                     |     |
|                   |                |   |                 |         |          |                      | Replacement push buttons and Plates - for use with CX9664XX/CX9642XX   |                     |     |
|                   |                |   |                 |         |          | CF9002CP             | Air button, dual flush, small button, chrome plated (for 3-40mm panel depth)   | Chrome plated       |     |
|                   |                |   |                 |         |          | CF9032CP             | Air button, dual flush, mini plate 80x124mm - chrome plated<br>(minimum 65mm panel depth)  | Chrome plated       |     |
|                   |                |   |                 |         |          | CF9022CP             | Air button, dual flush, plastic large plate 150x230mm - chrome plated  | Chrome plated       |     |
|                   |                |   |                 |         |          |                      | (minimum 75mm panel depth)   |                     |     |
|                   |                |   |                 |         |          |                      | Flushsense™ - Infra red sensor   | _                   |     |
|                   |                |   |                 |         |          | CF9301CP             | WC dual flush Flushsense™ infra red sensor   | Chrome plated       |     |
|                   |                |   |                 |         |          | CF9300CP             | WC single flush Flushsense™ infra red sensor<br>240V transformer for Flushsense™   | Chrome plated       |     |

Cistern part number

Back-to-Wall

Avalon Rimless

Avalon Rimless 700 Projection

Sola School Rimless 300

Sola School Rimless 350

Alcona

Avalon

Delphic Bl

Sola Rimless

Wall-hung

Alcona

Moda

#### **GROUP FI**

CX9540XX

SF 4

1

1

1

1

1

1

1

1

#### TWYFORD URINALS

#### (GROUP 4)

| Clifton Urinal |                                  |
|----------------|----------------------------------|
| Part Number    | Description                      |
| VC7002WH       | Urinal 430 x 300 x 375mm         |
|                | Extras to be ordered separately: |
| SR5307XX       | Wall hangers                     |
| WF9370XX       | Outlet grating 11/2"             |
|                | Works with concealed or expose   |
|                |                                  |

PK9605WH

| Clifton Urinal F | Packs   |
|------------------|---|
| Part Number      | Description   |
| PK9604WH         | Clifton urinal pack 1 person (exp<br>(Urinal, hangers, flushpipes, auto |

| Clifton Waterle | ess                                |
|-----------------|------------------------------------|
| Part Number     | Description                        |
| VC7502WH        | Clifton waterless urinal, 305 x 44 |
|                 | Extras to be ordered separately:   |
| SR5307XX        | Wall hangers                       |
|                 | Odourwise:                         |
| TW6840WH        | White 1.5" BSP (62mm flange)       |
| TW6840CP        | Chrome 1.5" BSP (62mm flange)      |
|                 | Odourwise replacement cartridg     |
| TF6800WH        | Odourwise replacement cartridg     |
| TF6800CP        | Odourwise replacement cartridg     |
|                 | Odourwise misc items:              |
| TF6810XX        | Replacement valves (pack 2)        |
|                 |                                    |



| SR5307XX | Wall hangers              |
|----------|---------------------------|
|          | Odourwise:                |
| TW6840WH | White 1.5" BSP (62mm flan |
| TW6840CP | Chrome 1.5" BSP (62mm fl  |
|          | Odourwise replacement ca  |
| TF6800WH | Odourwise replacement ca  |
| TF6800CP | Odourwise replacement ca  |
|          | Odourwise misc items:     |
| TF6810XX | Replacement valves (pack  |
| TF6820XX | Cleaner satchets (pack 5) |
| TF6830XX | Spray bottle (each)       |
|          |                           |

### Camden Urinal

| Part Number | Description                                | White   | Other  | Pallet |
|-------------|--|---------|--------|--------|
| VC7003WH    | Urinal 500 x 350 x 330mm                   | £139.32 |        | 24     |
|             | Extras to be ordered separately:           |         |        |        |
| SR5307XX    | Wall hangers, pair                         |         | □£3.45 | 5250   |
| WF9370XX    | Outlet grating 11/2"                       |         | □£4.59 | 2200   |
|             | Works with concealed or exposed flushpipes |         |        |        |

### FOR THE MOST UP TO DATE INFORMATION PLEASE REFER TO TO

Key: DF 6/4L = Dual Flush 6/4 Litre SF 4L = Single Flush 4 Litre SF 6L = Single Flush 6 Litre

CX9560XX

CX9561XX

SF 6

1

1

1

1

1

1

1

1

1

1

CX9564XX

Lever

DF 6/4

1

1

1

1

1

1

1

1

#### WWW.TWYFORDBATHROOMS.COM

FOR PUSH BUTTON CISTERNS PLEASE VISIT WWW.GEBERIT.CO.UK

| cription                                | White   | Other   | Pallet |
|---|---------|---------|--------|
| al 430 x 300 x 375mm                    | £136.77 |         | 32     |
| as to be ordered separately:            |         |         |        |
| hangers                                 |         | 🛛 £3.45 | 5250   |
| et grating 11/2"                        |         | □£4.59  | 2200   |
| ks with concealed or exposed flushpipes |         |         |        |

| White    | Other            | Pallet   |
|----------|------------------|----------|
| ±£324.67 |                  | 8        |
| ±£635.72 |                  | 9        |
|          | <b>±</b> £324.67 | ±£324.67 |

|                          | White    | Other    | Pallet |
|--------------------------|----------|----------|--------|
| x 445 x 375mm            | £177.79  |          | 32     |
| tely:                    |          |          |        |
|                          |          | □£3.45   | 5250   |
|                          |          |          |        |
| e)                       | •£117.08 |          | 240    |
| nge)                     |          | •£144.93 | 240    |
| tridge:                  |          |          |        |
| tridge: White (pack 10)  | •£328.3  |          | 3000   |
| tridge: Chrome (pack 10) |          | •£724.04 | 3000   |
|                          |          |          |        |
| )                        |          | •£59.50  | 6000   |
|                          |          | •£25.60  | 2000   |
|                          |          | •£6.76   | 480    |
|                          |          |          |        |

JSNDIDE

| TWYFORD URINALS |               |   |          | G        | ROUP TE | TWYFORD AUTOMATIC CISTERNS & ACCESSORIES                      | G       | ROUP TE |
|-----------------|---------------|---|----------|----------|---------|---|---------|---------|
| (GROUP 4)       |               |   |          |          |         | (GROUP 4)   |         |         |
|                 | Spectrum Urii | nal   |          |          |         | Automatic Cistern - Ceramic                                   |         |         |
| 2               | Part Number   | Description   | White    | Other    | Pallet  | Part Number Description White                                 | Other   | Pallet  |
|                 |               | 560 x 360 x 330mm comprising:   |          |          |         | Automatic cistern (no cover) and fittings assembly:           |         |         |
|                 | VC7004WH      | Concealed outlet urinal   | £167.71  |          | 24      | CX8711WH 4.5 litres (1 gallon) suitable for 1 urinal £159.50  |         | 36      |
|                 | SR8096XX      | Fixing kit, including ZP6678XX plastic waste  |          | •£57.62  | 420     | CX8712WH9 litres (2 gallons) suitable for 2-3 urinals£210.54  |         | 24      |
|                 | WF4081XX      | Waste, low projection conversion kit for SR8096XX   |          | □£41.96  | 250     | CX8713WH14 litres (3 gallons) suitable for 4-5 urinals£212.02 |         | 24      |
|                 |               | Extras to be ordered separately:  |          |          |         |   |         |         |
|                 |               | Works with concealed or exposed flushpipes  |          |          |         |   |         |         |
|                 |               |   |          |          |         |   |         |         |
|                 |               |   |          |          |         | Automatic Cistern - Plastic                                   |         |         |
|                 |               |   |          |          |         | Part Number Description White                                 | Other   | Pallet  |
| 100             | Centaurus Wa  | terless Urinal  |          |          |         | CX9122XX 9 litres (2 gallons) suitable for 2-3 urinals        | £118.94 | 28      |
| 1 marsh         | Part Number   | Description   | White    | Other    | Pallet  | CX9123XX 14 litres (3 gallons) suitable for 4-5 urinals       | £150.13 | 28      |
|                 | VC7520WH      | Centaurus waterless urinal, 375 x 710 x 325mm, including fixings<br>Extras to be ordered separately:<br>Odourwise | £266.70  |          | 6       | (Screw to wall)   |         |         |
|                 | TW6850WH      | White 1.5" BSP (75mm flange)  | •£130.17 |          | 240     |   |         |         |
|                 | TW6850CP      | Chrome 1.5" BSP (75mm flange)   |          | •£143.26 | 240     | Automatic Cistern Fittings                                    |         |         |
|                 |               | Odourwise replacement cartridge:  |          |          |         | Part Number Description White                                 | Other   | Pallet  |
|                 | TF6800WH      | Odourwise replacement cartridge: White (pack 10)  | •£328.30 |          | 3000    | CF7035XX Cistern fittings 4.5 litres (1 gallon)               | •£33.65 | 200     |
|                 | TF6800CP      | Odourwise replacement cartridge: Chrome (pack 10)   |          | •£724.04 | 3000    | CF7036XX Cistern fittings 9 litres (2 gallons)                | •£35.18 | 200     |
|                 |               | Odourwise misc items:   |          |          |         | CF7037XX Cistern fittings 14 litres (3 gallons)               | *£36.63 | 200     |
|                 | TF6810XX      | Replacement valves (pack 2)   |          | •£59.50  | 6000    |   |         |         |

•£25.60

•£6.76

Other

White

£127.88

2000

Pallet

22

480

| Flushpipes Ex | posed & Spreaders               |             |        |
|---------------|---------------------------------|-------------|--------|
| Part Number   | Description                     | White Other | Pallet |
| SS6051SS      | Exposed flushpipes one person   | •£56.45     | 100    |
| SS6052SS      | Exposed flushpipes two person   | +£110.97    | 120    |
| SS6053SS      | Exposed flushpipes three person | +£157.63    | 96     |
| SS6054SS      | Exposed flushpipes four person  | *£198.70    | 40     |
| SS6055SS      | Exposed flushpipes five person  | +£280.59    | 40     |
|               |                                 |             |        |

| Part Number   | Description                       | White | Other    | Pallet |
|---------------|-----------------------------------|-------|----------|--------|
| Fait Nulliber | Description                       | wille | Other    | Fallet |
| SS6251SS      | Concealed flushpipes one person   |       | •£57.80  | 96     |
| SS6252SS      | Concealed flushpipes two person   |       | •£113.55 | 60     |
| SS6253SS      | Concealed flushpipes three person |       | +£160.91 | 40     |
| SS6254SS      | Concealed flushpipes four person  |       | +£202.31 | 40     |
| SS6255SS      | Concealed flushpipes five person  |       | *£287.19 | 40     |

TF6820XX

TF6830XX

Urinal Division

Part Number Description

VC7051WH Division - fixings included

Cleaner satchets (pack 5)

Spray bottle (each)

| TWYFORD FIRECLAY |   |  |                                    | GRO   | UP TE                    | TWYFORD DOC.M - TO COMPLY WITH THE BUILDING REGULATIONS FOR LESS ABLE PEOPLE GROUP TE   |
|------------------|---|--|------------------------------------|---|--------------------------|---|
| (GROUP 4)        |   |  |                                    |   |                          | (GROUP 4) Colours Available - White (WH), Blue (BE), Grey (GY) Rails  |
|                  | Belfast Sink<br>Part Number<br>FC1211WH<br>FC1271WH<br>SR1332XX<br>SR1333XX<br>SR1340XX<br>SR1340XX<br>SR1342XX | Description<br>475 x 390 x 215mm<br>610 x 455 x 255mm<br>Build in brackets<br>350mm for FC1211WH<br>400mm for FC1271WH<br>Screw to wall brackets<br>300mm for FC1211WH<br>400mm for FC1271WH | <b>White</b><br>£282.62<br>£321.05 | Other<br>0£35.02<br>0£35.02<br>0£49.96<br>0£49.96 | Pallet 12 8 100 90 60 50 | Doc.m Rimless       Description       White       Other       Pallet         PK8250       Doc.M Rimless back-to-wall pack - left hand (WH/BE/GY)       £,1629.22       £1,629.22       1         PK8350       Doc.M Rimless back-to-wall pack - right hand (WH/BE/GY)       £1,629.22       £1,629.22       1 |
|                  | SR3044XX<br>SR3046XX<br>WF4333CP<br>465mm Clean<br>Part Number  | Legs and bearers<br>For FC1271WH<br>For FC1211WH<br>Chain waste 11/2" slotted, chrome  | White                              | D£83.42<br>D£83.42<br>D£30.46<br>Other            | 300<br>300<br>300        | Doc.m Rimless Wall-Hung PackPart NumberDescriptionWhiteOtherPalletPK8251Doc.M Rimless wall-hung pack - left hand (WH/BE/GY)£1,619.18£1,619.181PK8351Doc.M Rimless wall-hung pack - right hand (WH/BE/GY)£1,619.18£1,619.181   |
| 1 Alexandre      | FC1034WH<br>FC1044WH<br>SR3048XX<br>SR1331XX  | 465 x 400mm with grating<br>High back sink with grating, 470 x 405mm<br>Legs and supports<br>Cantilever brackets, painted pair   | £443.73<br>£611.92                 | □£75.33<br>□£35.02                                | 8<br>8<br>500<br>150     | Doc.m Value Pack  |

🛛 £34.49

🛛 £57.98

🛛 £49.39 500

300

180



### 1000mm Washing Trough

Grid waste 11/2" unslotted, chrome

Sola Bib extension tube/wall plates 190mm

Sola Bib 11/2" taps X heads

WF4343CP

SF2302CP

SF2702CP

| 1000mm Washing Trough |   |         |          |        |
|-----------------------|---|---------|----------|--------|
| <br>Part Number       | Description                               | White   | Other    | Pallet |
| FC2350WH              | Washing trough 1000 x 390 x 200mm         | £989.38 |          | 9      |
| SR1350XX              | Brackets (pair) for trough (White)        |         | □£136.40 | 60     |
| WF4343CP              | Grid waste 11/2" unslotted, chrome        |         | □£34.49  | 300    |
| SF2301CP              | Sola Bib 11/2" taps lever                 |         | □£66.74  | 180    |
| SF2701CP              | Sola Bib extension tube/wall plates 150mm |         | □£49.39  | 500    |

### Doc.m Value Pack Part Number Description Doc.M value pack (WH/BE/G

PK8184..



Doc.m Rimless Value Pack Part Number Description

PK8145..

Doc.M rimless value pack (W

|     | White     | Other     | Pallet |
|-----|-----------|-----------|--------|
| GY) | £1,025.14 | £1,025.14 | 1      |

|           | White     | Other     | Pallet |
|-----------|-----------|-----------|--------|
| WH/BE/GY) | £1,312.92 | £1,312.92 | 1      |

GROUP TE

Pallet

Other

Other

£2,491.40

Pallet

1

£627.07

White

£2,491.40

Pallet

1

1 1

(GROUP 4)

#### Colours Available - White (WH), Blue (BE), Grey (GY) Rails



| Doc.m Rimless Super Pack |  |           |           |  |
|--------------------------|--|-----------|-----------|--|
| Part Number              | Description                                      | White     | Other     |  |
| PK8246                   | Doc.M rimless super pack - left hand (WH/BE/GY)  | £1,618.49 | £1,618.49 |  |
| PK8346                   | Doc.M rimless super pack - right hand (WH/BE/GY) | £1,618.49 | £1,618.49 |  |



#### 1000mm Disposal Hopper And Worktop

| Part Number | Description   |  |  |
|-------------|---|--|--|
|             | Disposal hopper and worktop 1<br>w(HTM64 ref. DU H) |  |  |
| PS8101SS    | Left hand drainer, top inlet                        |  |  |
| PS8102SS    | Left hand drainer, back inlet                       |  |  |
| PS8103SS    | Right hand drainer, top inlet                       |  |  |
| PS8104SS    | Right hand drainer, back inlet                      |  |  |
|             |   |  |  |
|             | Extras to be ordered separately                     |  |  |
| PS9017SS    | Stainless steel removable outle                     |  |  |
| PS9018SS    | Stainless steel cantilever brack                    |  |  |
| PS9019SS    | Stainless steel front leg suppor                    |  |  |



| Doc.m Rimless Ambulant Back-To-Wall |   |         |  |
|-------------------------------------|---|---------|--|
| Part Number                         | Description   | White   |  |
| PK8148                              | Doc.M rimless ambulant back-to-wall pack (WH/BE/GY) | £627.07 |  |

|    | 1600mr  |
|----|---------|
| RO | Part Nu |
|    | PS8105  |
|    | PS8106  |
|    | PS8107  |
|    | PS8108  |

#### 1600mm Disposal Hopper And Worktop

| Part Number | Description   | Other     |
|-------------|---|-----------|
|             | Disposal hopper, sink and worktop 1600 x 600mm                  |           |
|             | (HTM64 ref. DU-HS)  |           |
| PS8105SS    | Left hand drainer, top inlet including waste                    | £2,063.09 |
| PS8106SS    | Left hand drainer, back inlet including waste                   | £2,063.09 |
| PS8107SS    | Right hand drainer, top inlet including waste                   | £2,063.09 |
| PS8108SS    | Right hand drainer, back inlet including waste                  | £2,063.09 |
|             |   |           |
|             | Extras to be ordered separately:                                |           |
| PS9017SS    | Stainless steel removable outlet grating for hopper             | £102.01   |
| PS9018SS    | Stainless steel cantilever brackets (for use with single sinks) | £85.38    |
| PS9019SS    | Stainless steel front leg supports (for use with single sinks)  | £155.66   |

| S | Stainless steel removable of |
|---|------------------------------|
| S | Stainless steel cantilever b |
| S | Stainless steel front leg su |
|   |                              |



#### 600mm Disposal Hopper Wall Mounted Part Number Description

| Part Number | Description   | Other     |
|-------------|---|-----------|
|             | Slop hopper, wall mounted with grating                          |           |
| PS8109SS    | Top inlet 600 x 600mm   | £1,718.77 |
| PS8110SS    | Back inlet 600 x 600mm  | £1,718.77 |
| PS8112SS    | Back inlet 600 x 600mm, no grill                                | £1,718.77 |
|             |   |           |
|             | Slop hopper, wall mounted no grating (HTM64 ref DU)             |           |
| PS9017SS    | Stainless steel removable outlet grating for hopper             | £102.01   |
| PS9018SS    | Stainless steel cantilever brackets (for use with single sinks) | £85.38    |

| PS8107 |
|--------|
| PS8108 |
|        |
|        |
| PS9017 |
| PS9018 |
|        |

Doc.m Shower Pack

PK7005..

Part Number Description

Doc.M shower pack (WH/BE/GY)

#### Other

#### p 1000 x 600mm

| £1,857.45 |
|-----------|
| £1,857.45 |

|                                   | £1,857.45 |
|-----------------------------------|-----------|
|                                   | £1,857.45 |
|                                   |           |
| ely:                              |           |
| let grating for hopper            | £102.01   |
| ckets (for use with single sinks) | £85.38    |
| orts (for use with single sinks)  | £155.66   |
|                                   |           |

Number System - Colour Codes 7th and 8th characters

| Cistern And Fi | ttings For Disposal Hoppers On Previous Page          |          |         |
|----------------|---|----------|---------|
| Part Number    | Description   | White    | Other   |
|                | For back inlet unit:                                  |          |         |
| CX9560XX       | Concealed cistern, single flush, lever, 6 litre, SSIO |          | *£84.32 |
| CF3067CP       | High level adaptor kit, chrome lever                  |          | *£44.02 |
| CF6217WH       | Flushpipe, plastic                                    | *£6.07   |         |
|                |   |          |         |
|                | For top inlet unit:                                   |          |         |
| CX7630WH       | Cistern and fittings assembly, 6 litre, SSIO          | •£183.11 |         |
| SR1300XX       | Brackets, white nylon coated                          |          | +£36.02 |
| CF6409WH       | Flushpipe and clip, plastic                           | *£31.49  |         |
| CF6410WH       | Flushpipe, plastic                                    | £4.97    |         |
|                |   |          |         |

#### 120

| 1200mm Plast | er Sink And Worktop   |          |
|--------------|---|----------|
| Part Number  | Description   | Other    |
|              | Plaster sink and worktop  |          |
|              | (HTM64 ref. PS H)   |          |
| PS9115SS     | 1200 x 600mm, no tap holes left hand drainer including waste    | £2263.46 |
| PS9215SS     | 1200 x 600mm, no tap holes right hand drainer including waste   | £2263.46 |
|              |   |          |
|              | Extras to be ordered separately:                                |          |
| PS9018SS     | Stainless steel cantilever brackets (for use with single sinks) | £85.38   |
| PS9019SS     | Stainless steel front leg supports (for use with single sinks)  | £155.66  |

#### Surgeons Trough - 800, 1600mm

| Part Number | Description                                     | Other     |
|-------------|---|-----------|
|             | Surgeons scrub-up trough                        |           |
| PS9120SS    | 1 person 800 x 400mm, right hand outlet, SU H1  | £1,483.74 |
| PS9220SS    | 1 person 800 x 400mm, left hand outlet, SU H1   | £1,483.74 |
| PS9121SS    | 2 person 1600 x 400mm, right hand outlet, SU H2 | £1,955.31 |
| PS9221SS    | 2 person 1600 x 400mm, left hand outlet, SU H2  | £1,955.31 |
| PS9122SS    | 3 person 2400 x 400mm, right hand outlet, SU H3 | £2,545.62 |
| PS9222SS    | 3 person 2400 x 400mm, left hand outlet, SU H3  | £2,545.62 |



| 600mm Hospit | al Sink Single Bowl   |         |
|--------------|---|---------|
| Part Number  | Description   | Other   |
|              | Hospital sink, single bowl                                      |         |
|              | (HTM64 ref. SK/1)   |         |
| PS9023SS     | 600 x 600mm, no tap hole including waste                        | £737.10 |
| PS9223SS     | 600 x 600mm, 2 tap hole including waste                         | £737.10 |
|              | Extras to be ordered separately:                                |         |
| PS9018SS     | Stainless steel cantilever brackets (for use with single sinks) | £85.38  |
| PS9019SS     | Stainless steel front leg supports (for use with single sinks)  | £155.66 |

GROUP XX

|       | 1200mm Hosp | ital Sink Double Bowl  |           |
|-------|-------------|--|-----------|
| ALL . | Part Number | Description  | Other     |
| ALM   |             | Hospital sink, double bowl   |           |
|       |             | (HTM64 ref. SK/2)  |           |
|       | PS9024SS    | 1200 x 600mm, no tap hole including waste                              | £1,138.13 |
|       | PS9424SS    | 1200 x 600mm, 2 tap holes (2 tap holes over each sink) including waste | £1,138.13 |
|       |             |  |           |
|       |             | Extras to be ordered separately:                                       |           |
|       | PS9018SS    | Stainless steel cantilever brackets (for use with single sinks)        | £85.38    |
|       | PS9019SS    | Stainless steel front leg supports (for use with single sinks)         | £155.66   |
|       |             |  |           |

|     | Washing Troug | gh - 1200, 1800, 2400mm  |         |
|-----|---------------|--|---------|
|     | Part Number   | Description  | Other   |
|     |               | Washing Trough   |         |
| - 1 | PS9311SS      | 2 person, 1200 x 370mm, left hand outlet, no overflow, 2 tap holes, including waste  | £617.58 |
|     | PS9312SS      | 2 person, 1200 x 370mm, right hand outlet, no overflow, 2 tap holes, including waste | £617.58 |
|     | PS9313SS      | 3 person, 1800 x 370mm, left hand outlet, no overflow, 3 tap holes, including waste  | £739.94 |
|     | PS9318SS      | 3 person, 1800 x 370mm, right hand outlet, no overflow, 3 tap holes, including waste | £739.94 |
|     | PS9319SS      | 4 person, 2400 x 370mm, left hand outlet, no overflow, 4 tap holes, including waste  | £994.40 |
|     | PS9320SS      | 4 person, 2400 x 370mm, right hand outlet, no overflow, 4 tap holes, including waste | £994.40 |
|     |               |  |         |
|     |               | Extras to be ordered separately:   |         |
|     | PS4064SS      | Leg set (pair)   | £104.94 |



| 500mm Janito | rial Unit                       |
|--------------|---------------------------------|
| Part Number  | Description                     |
| PS8801SS     | 500 x 500mm Janitorial unit, in |



| 508mm x 420mm, 1 centre ta |
|----------------------------|
| 508mm x 420mm, 2 tap holes |

ncluding waste HTM 64 Ref JU

#### Other

£1,619.13

#### Other

£220.08 £220.08

ap hole no overflow including waste es no overflow including waste

Other

£202.94

£233.46



| 360mm Vanity Washbasin Round |   |
|------------------------------|---|
| Part Number                  | Description   |
| PS8503SS                     | 360mm diameter inset handrinse, no tap hole including waste |
|                              |   |



#### 406mm Inset Bowl

| Part Number | Description  | Other   |
|-------------|--|---------|
|             | Inset Bowl no overflow                                 |         |
| PS8701SS    | 406 x 260mm, 2 tap holes with overflow including waste | £181.57 |



#### Utility Sinks Drainers - 1200, 1800mm

| Part Number | Description   | Other     |
|-------------|---|-----------|
|             | Utility Sinks and Utility sinks and drainers (HTM64 ref: ST A/B/C)                              |           |
| PS4050SS    | 1200mm x 600mm, single sink and single drainer, right hand drainer, 2 tap hole including waste  | £877.86   |
| PS4150SS    | 1200mm x 600mm, single sink and single drainer, right hand drainer, no tap hole including waste | £877.86   |
| PS4051SS    | 1200mm x 600mm, single sink and single drainer, left hand drainer, 2 tap hole including waste   | £877.86   |
| PS4151SS    | 1200mm x 600mm, single sink and single drainer, left hand drainer, no tap hole including waste  | £877.86   |
| PS4052SS    | 1800mm x 600mm, single sink and double drainer, 2 tap hole including waste                      | £1,002.12 |
| PS4152SS    | 1800mm x 600mm, single sink and double drainer, no tap hole including waste                     | £1,002.12 |
| PS4053SS    | 1800mm x 600mm, double sink and single drainer, right hand drainer, 2 tap hole including waste  | £1,274.35 |
| PS4153SS    | 1800mm x 600mm, double sink and single drainer, right hand drainer, no tap hole including waste | £1,274.35 |
| PS4054SS    | 1800mm x 600mm, double sink and single drainer, left hand drainer, 2 tap hole including waste   | £1,274.35 |
| PS4154SS    | 1800mm x 600mm, double sink and single drainer, left hand drainer, no tap hole including waste  | £1,274.35 |
|             | Extras to be ordered separately:  |           |
| PS9018SS    | 2 stainless steel cantilever brackets (for use with single sinks)                               | £85.38    |
| PS9019SS    | 2 stainless steel front leg supports (for use with single sinks)                                | £155.66   |

PS4063SS 3 stainless steel front leg supports (for use with double sinks)



#### 1028mm Inset Sink Single And Single Drainer

#### Part Number Description

| 8601SS | 1028mm x 500mm, right hand drainer, 2 tap hole no overflow including waste   | £317.06 |
|--------|--|---------|
| 8602SS | 1028mm x 500mm, left hand drainer, 2 tap hole no overflow including waste    | £317.06 |
| 8603SS | 1028mm x 500mm, right hand drainer, no tap hole no overflow including waste  | £317.06 |
| 8604SS | 1028mm x 500mm, left hand drainer, no tap hole no overflow including waste   | £317.06 |
| 8611SS | 1028mm x 500mm, right hand drainer, 2 tap hole with overflow including waste | £317.06 |
| 8612SS | 1028mm x 500mm, left hand drainer, 2 tap hole with overflow including waste  | £317.06 |
|        |  |         |



#### **Bucket Sinks**

| Number | Description                        |
|--------|------------------------------------|
| 44SS   | Floor standing 648 x 580mm with g  |
| 44SS   | Wall hung 500 x 400mm with grid in |

| WC Suite - Back-To-Wall Floor Standing |                            |  |  |  |  |  |  |
|--|----------------------------|--|--|--|--|--|--|
| Part Number                            | Description                |  |  |  |  |  |  |
| *PS8301SS                              | 500mm WC pan, horizontal o |  |  |  |  |  |  |
| *PS8302SS                              | 500mm WC pan, horizontal o |  |  |  |  |  |  |

CX9560XX CX9561XX

| Description   | Other     |
|---|-----------|
| 500mm WC pan, horizontal outlet                       | £1,020.41 |
| 500mm WC pan, horizontal outlet with seat/lid         | £1,066.51 |
| *Requires the use of a concealed cistern              |           |
| Concealed cistern, single flush, lever, SSIO, 6 litre | *£84.32   |
| (chrome plated lever up to 114mm duct)                |           |
| Concealed cistern, single flush, lever, BSIO, 6 litre | *£84.32   |
| (chrome plated lever up to 114mm duct)                |           |

Other

|                        | Other   |
|------------------------|---------|
| n grid including waste | £876.05 |
| l including waste      | £330.08 |

| TWYFORD STAINLESS STEEL |  | GROUP XX | TWYFORD STEEL BATHS (POR                      | TWYFORD STEEL BATHS (PORCELAIN ENAMEL) |  | GROUP TF   |  |         |  |
|-------------------------|--|----------|---|--|--|--|--|---------|--|
|                         | Drinking Four<br>Part Number<br>PS8001SS<br>PS8002SS<br>PS8003SS |          | <b>Other</b><br>£292.06<br>£599.96<br>£611.15 | (GROUP 5)                              | Neptune 1500<br>(2.3mm Includ<br>Part Number<br>NE9402WH<br>NE9472WH<br>NL7500WH<br>NL7701WH                         | •  | White<br>£294.21<br>£309.57<br>= £50.96<br>= £30.85                                | Other   | <b>Pallet</b><br>14<br>14<br>30<br>100 |
|                         | Circular Wash<br>Part Number<br>PS8004SS                         |          | <b>Other</b><br>£10,184.50                    | • 3                                    | Neptune 1700<br>(2.3mm Includ<br>Part Number<br>NE9502WH<br>NE9592WH<br>NE9592WH<br>NL9592WH<br>NL7700WH<br>NL7701WH |  | White<br>£325.14<br>£340.53<br>£325.14<br>£325.14<br>£325.14<br>£50.96<br>■ £30.85 | Other   | <b>Pallet</b> 14 14 14 14 30 100       |
|                         |  |          |   |  | BG1365CP   | Extras to be ordered separately<br>Grips, chrome |  | •£15.37 | -                                      |

#### Celtic 1500mm Bath - Steel Thickness 1.5mm (1.8mm Including Enamel)

#### Part Number Description

BS1472WH 1500 x 700mm, 2 tap ho BS1422WH 1500 x 700mm, 2 tap ho BS1402WH 1500 x 700mm, 2 tap ho

0

0

#### Celtic 1600mm Bath - Steel Thickness 1.5mm (1.8mm Including Enamel)

| • • • • • • | 5   |         |       |        |
|-------------|---|---------|-------|--------|
| Part Number | Description   | White   | Other | Pallet |
| BS1272WH    | 1600 x 700mm, 2 tap hole, slip resistant, chrome grips    | £191.66 |       | -      |
| BS1222WH    | 1600 x 700mm, 2 tap hole, plain, chrome grips             | £191.66 |       | -      |
| BS1202WH    | 1600 x 700mm, 2 tap hole, plain, including legs, no grips | £176.27 |       | -      |
|             |   |         |       |        |

|                                       | White   | Other | Pallet |
|---------------------------------------|---------|-------|--------|
| nole, slip resistant, chrome grips    | £174.24 |       | -      |
| nole, chrome grips                    | £174.24 |       | -      |
| nole, plain, including legs, no grips | £158.85 |       | -      |
|                                       |         |       |        |

| TWYFORD STEEL BATHS (PORCELAIN ENAMEL) |  |  | GROUP TF  |                 | TWYFORD ACRYLIC BATHS (MADE FROM FULLY REINFORCED ACRYLIC SHEET) GROUP T | GROUP TH   |                               |
|--|--|--|---|-----------------|--|--|-------------------------------|
| (GROUP 5)                              |  |  |   |                 |  | (GROUP 7)  |                               |
|  | Celtic 1700mr<br>(1.8mm Includ<br>Part Number<br>BS1572WH<br>BS1522WH<br>BS1502WH<br>BS1570WH<br>chrome plated | Description<br>1700 x 700mm, 2 tap hole, slip resistant, chrome grips<br>1700 x 700mm, 2 tap hole, plain, chrome grips<br>1700 x 700mm, 2 tap hole, plain, including legs, no grips<br>1700 x 700mm, no tap hole, slip resistant, no legs, | White         O           £175.43         £175.43           £160.05         £157.74 |                 | Other Pallet<br>-<br>-<br>-  |  | llet<br>10<br>10              |
|  | Extras to be or<br>BG6041XX  | dered separately<br>Leg set and wall clips for no tap hole baths   |   | <b>●</b> £17.67 | 144  | AP8500WH 1700 x 700mm, no tap hole, no grips, encapsulated £208.05 1 | l <b>et</b><br>10<br>10<br>10 |

Pallet

GROUP TG

Pallet

Other

White

£309.57

£340.53



(GROUP 6)

STEEL BATHS (PORCELAIN ENAMEL)

| Celtic Low Volume 1700mm Bath - Steel Thickness 1.5mm<br>(1.8mm Including Enamel) |   |         |       |  |  |  |
|---|---|---------|-------|--|--|--|
| Part Number   | Description   | White   | Other |  |  |  |
| CE1572WH  | 1700 x 700mm, 2 tap hole, slip resistant, chrome grips, 140 litre | £175.43 |       |  |  |  |

| ~ | Pa |
|---|----|
|   | SE |
|   | SE |
|   |    |

the state

#### Signature Bath - Acrylic

### Part Number Description

SE8520WH SE8522WH

1700 x 700mm, no tap 1700 x 700mm, 2 tap

|  |  | Opal |
|--|--|------|

#### al 1500mm Bath - Acrylic

Part Number Description

OL8400WH OL8422WH

1500 x 700mm no tap 1500 x 700mm 2 tap h



| Part Number | Description   | White   | Other    | Pallet |
|-------------|---|---------|----------|--------|
| OL8200WH    | 1500 x 700mm, no tap hole, tread, no grips, encapsulated    | £158.04 |          | 9      |
| OL8222WH    | 1500 x 700mm, 2 tap hole, tread, chrome grips, encapsulated | £165.46 |          | 9      |
|             | Extras to be ordered separately                             |         |          |        |
| BG1365CP    | Grips, chrome plated  |         | 🛛 £15.37 |        |

#### Opal 1700mm Bath - Acrylic

| Part Number | Description                                       | White   | Other | Pallet |
|-------------|---|---------|-------|--------|
| OL8300WH    | 1700 x 700mm, no tap hole, no grips, 130 litre    | £165.95 |       | 9      |
| OL8322WH    | 1700 x 700mm, 2 tap hole, chrome grips, 130 litre | £173.36 |       | 9      |
| OL8500WH    | 1700 x 700mm, no tap hole, no grips               | £165.95 |       | 9      |
| OL8502WH    | 1700 x 700mm, 2 tap hole, no grips                | £165.95 |       | 9      |
| OL8522WH    | 1700 x 700mm, 2 tap hole, chrome grips            | £173.36 |       | 9      |
|             |   |         |       |        |

|    | $\sim$ |
|----|--------|
| t. |        |
|    | ~ ~    |

Shallow Bath And Panels - Steel Thickness 1.8mm

1500mm porcelain enamel bath:

1700mm porcelain enamel bath:

Suitable for use with bath screen

slip resistant (Low Volume 110 litres)

slip resistant (Low Volume 135 litres)

1500 x 700mm, chrome plated grips, 2 centre tap hole,

1700 x 700mm, chrome plated grips, 2 centre tap hole,

(2.3mm Including Enamel)

Part Number Description


SB1372WH

SB1772WH





15



|                      | White   | Other | Pallet |
|----------------------|---------|-------|--------|
| p hole, chrome grips | £261.52 |       | 10     |
| hole, chrome grips   | £261.52 |       | 10     |
|                      |         |       |        |

|                    | White   | Other | Pallet |
|--------------------|---------|-------|--------|
| o hole, no grips   | £158.04 |       | 14     |
| hole, chrome grips | £165.46 |       | 9      |

| TWYFORD ACRYLIC BATHS (MADE FROM FULLY REINFORCED ACRYLIC SHEET) |                      |   | GR                 | OUP TH  | TWYFORD UNIVERSAL BATH PA | TWYFORD UNIVERSAL BATH PANELS |                                  | GF  | ROUP TH                    |                   |
|--|----------------------|---|--------------------|---------|---------------------------|-------------------------------|----------------------------------|---|----------------------------|-------------------|
| (GROUP 7)  |                      |   |                    |         |                           | (GROUP 7)                     |                                  | Colours Available - White Only (WH)   |                            |                   |
|  | Opal 1700mn          | n Bath With Tread - Acrylic   |                    |         |                           |                               | Omnifit                          |   |                            |                   |
|  | Part Number          | Description   | White              | Other   | Pallet                    |                               | Part Number                      | Description   | White                      | Pallet            |
| 11 0   | OL8822WH<br>OL8802WH | 1700 x 700mm, 2 tap hole, tread, chrome grips, encapsulated 1700 x 700mm, 2 tap hole, tread, no grips, encapsulated   | £173.36<br>£165.95 |         | 9<br>9                    |                               |                                  | Acrylic panel for use with any bath 1500 and 1700mm long and up to 800mm wide   |                            |                   |
|  | OL8800WH<br>BG1395CP | 1700 x 700mm, no tap hole, tread, no grips*, encapsulated<br>Extras to be ordered separately<br>Grips, chrome plated* | £165.95            | □£53.63 | 9                         |                               | PP2175WH<br>PP2171WH<br>PP2172WH | Front panel for all 1500mm baths and 1524mm baths<br>Front panel for all 1700mm baths<br>End panel for baths 800mm wide - | £41.42<br>£41.42<br>£29.69 | 150<br>110<br>200 |
|  | 0133301              |   |                    | 8200.00 |                           |                               |                                  | can be cut to suit narrower baths   |                            |                   |

| Opal 1700mm                             | Bath With Tread - | Low Volume 13 | 0 Litre - Acrylic |
|---|-------------------|---------------|-------------------|
| • |                   |               |                   |



| Part Number | Description  | White   | Other   | Pallet |
|-------------|--|---------|---------|--------|
| OL8122WH    | 1700 x 700mm, 2 tap hole, tread, chrome grips, 130 litre | £173.36 |         | 9      |
| OL8100WH    | 1700 x 700mm, no tap hole, tread, no grips,* 130 litre   | £165.95 |         | 9      |
|             | Extras to be ordered separately                          |         |         |        |
| BG1395CP    | Grips, chrome plated*                                    |         | □£53.63 | -      |

| Galerie Callist | 0   |        |        |
|-----------------|---|--------|--------|
| Part Number     | Description   | White  | Pallet |
|                 | Acrylic panel for use with any bath 1500 and 1700mm long, widths available: 700mm |        |        |
| GN7125WH        | 1500mm front panel for all 1500mm baths   | £82.52 | 30     |
| GN7121WH        | 1700mm front panel for all 1700mm baths   | £82.52 | 30     |
| GN7122WH        | 700mm end panel for all 700mm wide baths  | £66.27 | 40     |
|                 |   |        |        |

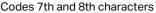
| View        |   |         |        |
|-------------|---|---------|--------|
| Part Number | Description   | White   | Pallet |
|             | Solid laminated MDF panel with magnetic fixing for use with any bath 1700mm long and 700mm wide                       |         |        |
| IS2171WH    | 1700mm front panel with Total Install® 🎩  | £161.82 | 50     |
| IS2172WH    | 700mm end panel with Total Install® 🎩   | £95.06  | 100    |
|             | Note: Full Total Install® feature can only be achieved with this<br>panel when used with the 1700mm Galerie bath only |         |        |

| Part Number | Description   | White   | Pallet |
|-------------|---|---------|--------|
|             | Twin skin polystyrene. Bonded deep ribbed backing for<br>strength and rigidity. For use with any bath 1700mm long,<br>widths available: 700 & 750mm |         |        |
| PP2181WH    | 1700mm front panel for all 1700mm baths   | £115.05 | 30     |
| PP2183WH    | 750mm end panel for all 750mm wide baths  | £90.63  | 35     |
| PP2182WH    | 700mm end panel for all 700mm wide baths  | £90.63  | 60     |

| Endurance   |  |
|-------------|--|
| Part Number | Descriptio                               |
|             | Twin skin p<br>strength ar<br>widths ava |

| TWYFORD BATH PANELS |                |   |       | G        | ROUP TH | TWYFORD WC SE    | ATS   |         | GROUP   |
|---------------------|----------------|---|-------|----------|---------|------------------|---|---------|---------|
| (GROUP 7)           |                |   |       |          |         | (GROUP 8)        | Number System - Colour Codes 7th and 8th characters   |         |         |
|                     | Neptune        |   |       |          |         | Part Number      | Description   | White   | Other   |
|                     | Part Number    | Description                                 |       | White    | Pallet  | Seat - GROUP TD  | (3)   |         |         |
|                     | NL7700WH       | 1700mm front panel                          |       | £50.96   | 30      | AV7840WH         | Avalon - 25mm seat ring and cover, CP hinges, bottom fix                                    |         | £132.71 |
|                     | NL7500WH       | 1500mm front panel                          |       | £50.96   | 30      | AV7881WH         | 25mm seat ring with CP hinges (no cover), bottom fix (Germshield)                           |         | £123.94 |
|                     | NL7701WH       | 700mm end panel                             |       | £30.85   | 100     | AV7881BE         | 25mm seat ring with CP hinges (no cover), bottom fix (Germshield)                           |         | £123.94 |
|                     |                | For use with all steel baths                |       |          |         | AV7842WH         | Cover only  | £27.25  |         |
|                     |                |   |       |          |         | AV7875WH         | Seat and Cover with SS top fix hinge, stability buffers                                     |         | £132.71 |
|                     |                |   |       |          |         | AV7865BE         | Seat and Cover with SS top fix hinge, stability buffers                                     |         | £132.71 |
|                     | Grips For Bath | IS  |       |          |         | AV7865GY         | Seat and Cover with SS top fix hinge, stability buffers                                     | £132.71 |         |
|                     | Part Number    | Description                                 | White | Other    | Pallet  | AV7886WH         | Seat ring with SS top fix hinge, stability buffers  | £123.94 |         |
|                     | BG2700CP       | Galerie                                     |       | •£113.14 | -       | AV7886BE         | Seat ring with SS top fix hinge, stability buffers  |         | £123.94 |
|                     | BG1365CP       | Signature                                   |       | •£15.37  | -       | AV7886GY         | Seat ring with SS top fix hinge, stability buffers  |         | £123.94 |
|                     | BG1365CP       | Porcelain Enamel Baths, Luna/Celtic/Neptune |       | +£15.37  | -       | AV7886RD         | Seat ring with SS top fix hinge, stability buffers  |         | £123.94 |
|                     | BG1395CP       | Option chrome plated grips (pair)           |       | •£53.63  | -       |                  |   |         |         |
|                     |                |   |       |          |         | Seat Range - GRO | )UP TI (8)  |         |         |
|                     |                |   |       |          |         | AR7810WH         | Alcona - Seat and cover with plastic hinges   | £26.95  |         |
|                     |                |   |       |          |         | AR7815WH         | Alcona - Seat and cover with metal hinges   | £42.78  |         |
|                     |                |   |       |          |         | AR7853WH         | Alcona - Seat and cover with soft closing mechanism   | £81.42  |         |
|                     |                |   |       |          |         | E57951WH         | Seat and cover, soft closing mechanism  | £92.95  |         |
|                     |                |   |       |          |         | E57961WH         | Seat and cover, top fix, standard hinge   | £63.11  |         |
|                     |                |   |       |          |         | GN7815WH         | Galerie - bottom fix stainless steel hinges   | £51.96  |         |
|                     |                |   |       |          |         | GN7865WH         | Galerie - top fix stainless steel hinges  | £51.96  |         |
|                     |                |   |       |          |         | GL7995WH         | Galerie Plan - Seat and cover with soft closing mechanism                                   | £104.45 |         |
|                     |                |   |       |          |         | GL7815WH         | Galerie Plan - Standard seat & cover  | £60.62  |         |
|                     |                |   |       |          |         | GL7851WH         | Galerie Plan - Soft close seat & cover  | £109.67 |         |
|                     |                |   |       |          |         | IY7851WH         | Galerie/Galerie Optimise - Seat and cover soft closing mechanism                            | £156.20 |         |
|                     |                |   |       |          |         | IY7864WH         | Galerie/Galerie Optimise - Seat and cover top fix with stainless steel hinges               | £70.84  |         |
|                     |                |   |       |          |         | MD7815WH         | Moda - Bottom fix stainless steel hinges  | £63.65  |         |
|                     |                |   |       |          |         | MD7851WH         | Moda - Seat and cover soft closing mechanism  | £110.27 |         |
|                     |                |   |       |          |         | OT7815WH         | Option - Seat and cover with stainless steel hinges   | £38.85  |         |
|                     |                |   |       |          |         | ST2810WH         | Option - Seat and cover with plastic hinges   | £20.35  |         |
|                     |                |   |       |          |         | ST6881           | Doc. M Value seat and cover (WH or BE)  | £52.02  |         |
|                     |                |   |       |          |         | ST6882           | BS seat and cover, bottom fix SS hinges (WH or BK)  | £95.10  |         |
|                     |                |   |       |          |         | SA1304           | School - 300mm rimless open seat ring with stainless steel hinges top fix hinges (WH or BE) | £73.26  | £73.26  |
|                     |                |   |       |          |         | SA1306           | School - 350mm rimless seat ring, with stainless steel hinges top fix hinges (WH or BE.     | £73.26  | £73.26  |

WH = White, BE = Blue, GY = Grey



| TWYFORD BATHROOM ACCESSORIES |
|------------------------------|
|------------------------------|

Avalon

#### (GROUP 8)

#### Colours Available - White (WH), Blue (BE), Grey (GY) Rails

| C |
|---|
|---|

| Part Number | Description   | White   | Other   | Pallet |
|-------------|---|---------|---------|--------|
|             | Grab Rails - with concealed fixings                       |         |         |        |
| AV4901      | Support rail 450mm (WH/BE/GY)                             | £34.37  | £34.37  | 108    |
| AV4902      | Support rail 600mm (towel rail) (WH/BE/GY)                | £36.86  | £36.86  | 70     |
| AV5908WH    | Support toilet roll holder, right hand                    | £78.54  |         | 136    |
| AV5909WH    | Support toilet roll holder, left hand                     | £78.54  |         | 136    |
| AV4910      | Hinged support rail with toilet roll holder (WH/BE/GY)    | £261.16 | £261.16 | 20     |
| AV4911      | Hinged support rail without toilet roll holder (WH/BE/GY) | £248.25 | £248.25 | 20     |
| AV4912      | Back support with cushion (WH/BE/GY)                      | £146.83 | £146.83 | 40     |
| AV7800WH    | Shower seat - White                                       | £376.64 |         | 10     |
| AV7800BE    | Shower seat - Blue  |         | £376.64 | 10     |
| AV7800GY    | Shower seat - Grey  |         | £376.64 | 10     |
| AV8800      | Shower seat (folding) with back support                   |         |         |        |
|             | Doc.M Compliant (WH/BE/GY)                                | £742.86 | £742.86 | 3      |
| AV6814WH    | Shower rail 1200 x 1200mm                                 | £223.93 |         | 24     |
| AV6817WH    | Shower curtain  | £80.51  |         | 400    |

#### Doc.m

| Part Number | Description  | White  | Other  | Pallet |
|-------------|--|--------|--------|--------|
|             | Grab rails-with exposed fixings                          |        |        |        |
| SR4922      | Back support with cushion (WH/BE/GY)                     | £77.23 | £77.23 | 42     |
| SR5902      | Support rail 600mm (WH/BE/GY)                            | £34.67 | £34.67 | 125    |
| SR5810      | Hinged support rail and toilet roll holder HL (WH/BE/GY) | £80.96 | £80.96 | 20     |



|   | Stainless Steel Grab Rails |                   |  |
|---|----------------------------|-------------------|--|
|   | Part Number                | Description       |  |
| 1 | SR6935SS                   | 355mm stainless s |  |

| SR6935SS | 355mm stainless steel grab rail | £74.69  | 180 |
|----------|---------------------------------|---------|-----|
| SR6962SS | 620mm stainless steel grab rail | £112.16 | 90  |
| SR6990SS | 900mm stainless steel grab rail | £142.02 | 60  |

White

Other

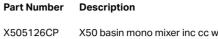
Pallet

| Spacer Boxes |  |       |         |        |
|--------------|--|-------|---------|--------|
| Part Number  | Description  | White | Other   | Pallet |
| TP9451XX     | Spacer box, to suit AV1968 165mm projection (for HTM projection 700mm)   |       | £302.09 | 35     |
| TP9452XX     | Spacer box, to suit AV1968 215mm projection (for Doc.M projection 750mm) |       | £302.09 | 20     |

# (GROUP 8)

**TWYFORD TAPS & MIXERS** 

**GROUP TI** 



X50 - For Use With Washbasins



Part Number Description

X505122CP

X50 basin mono mixer - mini in





X50 basin 1/2 inch pillar taps



X50 - For Use With Baths Part Number Description X505215CP X50 bath 3/4 inch pillar taps



X505255CP

Part Number Description X50 bath filler deck mounted



Part Number DescRiption

X505265CP

X50 bath shower mixer deck mounted

40

| waste       | Chrome Plated CP<br>£93.90  |
|-------------|-----------------------------|
| nc cc waste | Chrome Plated CP<br>£81.52  |
|             | Chrome Plated CP<br>£93.90  |
|             | Chrome Plated CP<br>£98.84  |
|             | Chrome Plated CP<br>£140.18 |

### Chrome Plated CP

£164.92

| TWYFORD TAPS & MIXE | RS  | GROUP FI                    | TWYFORD TAPS & MIXERS  |
|---------------------|---|-----------------------------|--|
| (GROUP 8)           | X52 Low Flow - For Use With WashbasinsPart NumberDescriptionX525126CPLow flow basin mono mixer 7/4 litre inc click clack waste* | Chrome Plated CP<br>£89.42  | (GROUP 8)<br>X60 - For Use With Washbasins<br>Part Number Description<br>X605126CP X60 basin mono mixer inc cc washing the second seco |
|                     | X52 Low Flow - For Use With Baths<br>Part Number Description<br>X525255CP Bath filler deck mounted*                             | Chrome Plated CP<br>£133.49 | Part Number         Description           X605122CP         X60 basin mono mixer - mini inc  |
|                     | Part Number Description         X525265CP       Bath shower mixer 6 litre deck mounted*   | Chrome Plated CP<br>£158.27 | Part Number       Description         X605205CP       X60 basin 1/2 inch pillar taps   |



X52 Low Flow - For Use With Kitchens Part Number Description

X525925CP Low flow kitchen mono mixer 5 litre\*

Chrome Plated CP £76.36 Chrome Plated CP c waste £98.58

Chrome Plated CP

£86.18

inc cc waste

Chrome Plated CP

£98.58

Chrome Plated CP

£106.00

| TWYFORD TAPS & MIXE | RS  | GROUP FI                    | TWYFORD TAPS & MIXERS | 3  |
|---------------------|---|-----------------------------|-----------------------|--|
| (GROUP 8)           | X62 - For Use With Washbasins<br>Part Number Description                            | Chrome Plated CP            |                       | X70 - For Use With Washbasins<br>Part Number Description                                       |
|                     | X625126CP X62 basin mono mixer inc cc waste   | £103.51                     |                       | X705126CP X70 basin mono mixer inc cc wast   |
| C:                  | PART NUMBERChrome Plated CPX625122CPX62 basin mono mixer - mini inc cc waste        | Description<br>£91.12       | - P                   | Part Number         Description           X705122CP         X70 basin mono mixer - mini inc co |
|                     | X62 - For Use With BathsPart NumberDescriptionX625255CPX62 bath filler deck mounted | Chrome Plated CP<br>£154.53 | b and                 | Part NumberDescriptionX705205CPX70 basin 1/2 inch pillar taps                                  |
|                     |   |                             |                       |  |



| Part Number | Description                        | Chrome Plated CP |
|-------------|------------------------------------|------------------|
| X625265CP   | X62 bath shower mixer deck mounted | £179.30          |





Part Number Description

X705265CP X70 bath shower mixer deck mounted

|            | Chrome Plated CP |
|------------|------------------|
| vaste      | £108.69          |
|            |                  |
|            |                  |
|            |                  |
|            | Chrome Plated CP |
| c cc waste | £96.30           |
|            |                  |
|            |                  |
|            | Chrome Plated CP |
|            | £108.69          |
|            |                  |
|            |                  |
|            |                  |
|            |                  |

Chrome Plated CP

£162.26

£187.03

Chrome Plated CP

| TWYFORD TAPS & MIX | ERS  | GROUP FI                    | TWYFORD COMMERCIA | L TAPS & MIXERS  | GROUP FI                    |
|--------------------|--|-----------------------------|-------------------|--|-----------------------------|
| (GROUP 8)          |  |                             | (GROUP 8)         |  |                             |
|                    | X120 - For Use With ShowersPart NumberDescriptionX205112CPX120 Thermostatic shower bar valve<br>including cool-touch technology for safety | Chrome Plated CP<br>£132.96 |                   | Sola Pillar Taps LeverPart NumberDescriptionSF2401CP1/2" pillar tap lever action, back inlet (pair)    | Chrome Plated CP<br>£111.87 |
| Servicent :        | Note: Compatible with all standard 1/2" BSP shower connectors  |                             |                   | Additional extrasSF6006XXFlow restrictors 6 litre (pair)SF2704CP6" long levers (pair)                  | £8.53<br>£35.55             |
| -                  | Part Number Description  | Chrome Plated CP            |                   |  |                             |
|                    | X205042CP X120 Thermostatic shower valve   | £217.22                     |                   |  |                             |
|                    | Note: Compatible with all standard 1/2" BSP shower connectors  |                             | T L               | Sola Pillar Taps Cross HeadPart NumberDescriptionSF2201CP1/2" pillar tap cross head, back inlet (pair) | Chrome Plated CP<br>£41.40  |



XS0045CP

#### Accessories

| Number   | Description                                     | Chrome Plated CP |
|----------|---|------------------|
| XS0045CP | Shower hose angled connector 1/2" BSP           | *£13.87          |
| XS9006XX | 6 LPM flow regulator for 1/2" pillar tap (pair) | *£5.37           |
| XS9075XX | 7.5 LPM flow regulator for mono taps            | *£5.37           |
| XS9008XX | 8 LPM flow regulator for shower outlet          | *£15.38          |
| XS9004XX | 4 LPM flow regulator for X60 mini mono          | *£29.13          |

XS9006XX



XS9075XX



XS9008XX



XS9004XX



### Sola Pillar Taps Lever High Neck Part Number Description

Additional extras

Flow restrictors 6 litre (pair)

SF2403CP 1/2" pillar taps high neck lever a

SF6006XX

Additional extras Extension tubes for use with Belfast sinks (pair) SF2703CP SF6006XX Flow restrictors 6 litre (pair) SF2704CP 6" long levers (pair)



### Sola Pillar Taps Cross Head High Neck Part Number Description SF2203CP 1/2" pillar taps high neck cross

Additional extras SF2703CP Extension tubes for use with B SF6006XX Flow restrictors 6 litre (pair)

|                | Chrome Plated CP |
|----------------|------------------|
| k inlet (pair) | £41.40           |
|                | £8.53            |
|                |                  |

£111.87

| action (pair) |  |  |  |
|---------------|--|--|--|
|               |  |  |  |
|               |  |  |  |
|               |  |  |  |

| Belfast sinks (pair) | £165.49 |
|----------------------|---------|
|                      | £8.53   |
|                      | £35.55  |
|                      |         |

|                      | Chrome Plated CP |
|----------------------|------------------|
| ss head (pair)       | £38.92           |
| Belfast sinks (pair) | £165.49          |
|                      | £8.53            |

| TWYFORD COMME | RCIAL TAPS & MIXE | RS   | (                | GROUP FI | TWYFORD COMMERCIAL TAPS & MIXERS GROUP  |
|---------------|-------------------|--|------------------|----------|---|
| (GROUP 8)     |                   |  |                  |          | (GROUP 8)   |
|               | Sola Bib Taps     | Lever  |                  |          | Non Concussive Tap Bib  |
|               | Part Number       | Description  | Chrome Plated CP | Pallet   | Part Number Description Chrome Plated   |
| al al         | ) SF2301CP        | 1/2" bib taps lever action, back inlet (pair)                    | £63.56           | 180      | SF2153CP1/2" non concussive (single) tap, bib£108.SF2705CPBib tap extension tube - 77mm extension (single - 2 required)£24.SF2706CPBib tap extension tube - 115mm extension (single - 2 required)£24. |
|               |                   | Additional extras  |                  |          |   |
| • •           | SF2701CP          | Extension tube, 77mm projection (pair)                           | £47.04           | 500      |   |
|               | SF2702CP          | Extension tube, 115mm projection (pair)                          | £47.04           | 500      |   |
|               | ZQ5567XX          | Extension tube, concealed 115mm projection (single - 2 required) | £71.32           | -        | Non Concussive Tap Temperature Controlled   |
| Q R           | SF6006XX          | Flow restrictors 6 litre (pair)                                  | £8.12            | -        | Part Number Description Chrome Plated CP Pal  |
|               | SF2704CP          | 6" long levers (pair)  | £35.55           | -        | SF2104CP Temperature controlled non concussive monobloc (single) £314.04  |
|               |                   |  |                  |          | SF1037XX         TMV3 thermostatic mixing valve -15mm         £54.56         5           SF0200XX         Flow restrictor 2.0 LPM x2 for SF2104CP         £16.84                                      |
| ~~~           |                   |  |                  |          |   |
| - 4 4         | Sola Bib Taps     | Lever Cross Head   |                  |          |   |
| 4 4           | Part Number       | Description  | Chrome Plated CP | Pallet   | Sola Touch Tap  |
| OF OF         | SF2302CP          | 1/2" bib taps cross head, back inlet (pair)                      | £55.22           | 180      | Part Number Description Chrome Plated CP Pal  |
| 1 1           |                   | Additional extras  |                  |          | SF2105CP Touch tap monobloc monobloc (single) £278.50   |
|               | SF2701CP          | Extension tube, 77mm projection (pair)                           | £49.39           | 500      | SF1037XX TMV3 thermostatic mixing valve -15mm £54.56 5  |
|               |                   |  |                  |          | SE2600XX 240v electronic conversion kit 699.90  |

| Part Number | Description  | Chrome Plated CP | Pallet |
|-------------|--|------------------|--------|
| SF2302CP    | 1/2" bib taps cross head, back inlet (pair)                      | £55.22           | 180    |
|             | Additional extras  |                  |        |
| SF2701CP    | Extension tube, 77mm projection (pair)                           | £49.39           | 500    |
| SF2702CP    | Extension tube, 115mm projection (pair)                          | £49.39           | 500    |
| ZQ5567XX    | Extension tube, concealed 115mm projection (single - 2 required) | £74.89           | -      |
| SF6006XX    | Flow restrictors 6 litre (pair)                                  | £8.53            | -      |



| Sola Wall Mounted | Basin M | lixer |
|-------------------|---------|-------|
|                   |         |       |

| Part Number | Description              | Chrome Plated CP |
|-------------|--------------------------|------------------|
| SF2501CP    | Wall mounted basin mixer | £244.16          |

|   | 1.Ed |
|---|------|
| 1 | 3/8  |
| 1 | 20   |
| 6 |      |

48

| Non Concussive Tap |   |                  |  |  |  |
|--------------------|---|------------------|--|--|--|
| Part Number        | Description   | Chrome Plated CP |  |  |  |
| SF2151CP           | 1/2" non concussive tap, hot and cold indice (single) | £47.39           |  |  |  |
| SF2152CP           | 1/2" non concussive tap, (pair)                       | £94.72           |  |  |  |

SF2600XX SF0378XX

#### Sola Infra Red Tap

| Part Number | Description                                   | Chrome Plated CP | Pallet |
|-------------|---|------------------|--------|
| SF2610CP    | Deck Mounted Infra-Red Tap - Battery operated | £447.75          | -      |
| SF2611CP    | Deck Mounted Infra-Red Tap - Mains operated   | £447.75          | -      |
| SF1037XX    | TMV3 thermostatic mixing valve -15mm          | £54.56           | 560    |
| SF2600XX    | 240v electronic conversion kit                |                  |        |

| 7 |
|---|
|   |
|   |

| Part Number | Description                    |
|-------------|--------------------------------|
| SF1249CP    | Wall mounted infra red spout - |

Sola Infra Red Spouts

SF1250CP Wall mounted infra red spout

| Description                              | Chrome Plated CP | Pallet |
|--|------------------|--------|
| Touch tap monobloc monobloc (single)     | £278.50          | -      |
| TMV3 thermostatic mixing valve -15mm     | £54.56           | 560    |
| 240v electronic conversion kit           | £88.90           | -      |
| Flow restrictor 3.78 LPM x1 for SF2105CP | £13.16           | -      |
|  |                  |        |

| Chrome Plated CP | Pallet  |
|------------------|---------|
| £491.99          | -       |
| £491.99          | -       |
|                  | £491.99 |

| VYFORD COMMERCIA<br>ROUP 8) |                      |  |                  | GROUP FI               | TWYFORD COMMERCI<br>(GROUP 8) |                              |  | GROUF               |
|-----------------------------|----------------------|--|------------------|------------------------|-------------------------------|------------------------------|--|---------------------|
| $\sim$                      | Sequental Lev        | ver Action Mixer   |                  |                        |                               | Sola Thermos                 | static Shower Valves   |                     |
| 5                           | Part Number          | Description  | Chrome Plated CP | Pallet                 | Exposed Valve                 | Part Number                  | Description  | Chrome Plated       |
| The company                 | SF5347CP             | Lever action mixer tap   | £172.29          | -                      |                               | SF1555CP                     | Thermostatic concealed shower valve including outlet elbow   | £622                |
| 0                           | SF1037XX             | TMV3 thermostatic mixing valve -15mm   | £54.56           | 560                    | ALC: NO.                      | SF1137CP                     | Thermostatic concealed shower valve only   | £546                |
|                             |                      |  |                  |                        | ~                             | SF1136CP                     | Thermostatic exposed shower valve bottom outlet  | £546                |
|                             |                      |  |                  |                        | 1                             | SF1135CP                     | Thermostatic exposed shower valve top outlet   | £546                |
|                             |                      |  |                  |                        | b.                            | SF1150CP<br>SF1256CP         | Sola wall outlet elbow for use with concealed shower valves<br>Shower rail hose & head - Single function | £75<br>£89          |
|                             | Sola Thermos         | tatic Basin Mixer Detachable Spout   |                  |                        |                               | SF1261CP                     | Shower rail hose & head - Multi function   | £100                |
|                             | Part Number          | Description  | Chrome Plated CP | Pallet                 | Concealed Valve               | SF1353CP                     | Shower vandal resistant head   | £72                 |
|                             | SF1139CP             | Thermostatic basin mixer with detachable spout and copper tails  | £486.07          | 64                     | 127                           |                              |  |                     |
|                             | Sola Thermos         | tatic Basin Mixer Fixed Spout  |                  |                        |                               |                              |  |                     |
|                             | Part Number          | Description  | Chrome Plated CP | Pallet                 |                               |                              |  |                     |
| 1                           | SF1138CP             | Thermostatic Basin Mixer With Fixed Spout And Flexible Tails   | £384.79          | 64                     |                               | Shower Diver                 | rter   |                     |
|                             | SF1140CP             | Thermostatic Basin Mixer With Fixed Spout And Copper Tails   | £384.79          | 64                     |                               | Part Number                  |  | Chrome Plated       |
|                             |                      |  |                  |                        |                               |                              |  |                     |
|                             | Sola Thermos         | tatic Wall Mounted Surgeons Mixer Infra Red  |                  |                        |                               | SF1304CP                     | Shower diverter  | £173                |
|                             | Part Number          |  | Chrome           | e Plated CP            |                               |                              |  |                     |
| AN                          |                      | -  |                  | C1 225 25              |                               |                              |  |                     |
|                             | SF1129CP<br>SF1130CP | Sola thermostatic surgeons mixer infrared tap, fixed spout<br>Sola thermostatic surgeons mixer infrared tap, detachable spout            |                  | £1,325.25<br>£1,457.76 |                               |                              |  |                     |
| •                           | SF1020CP             | Sola electric 240v conversion kit  |                  | £120.47                | <i>(</i> <b>)</b>             | Sola Non Con                 | ncussive Shower  |                     |
|                             |                      |  |                  |                        | A.                            | Part Number                  | Description  | Chrome Plated CP Pa |
|                             |                      |  |                  |                        |                               | SF1205CP                     | Non concussive shower valve and vandal resistant head  | £244.72             |
| Th                          | Sola Thermos         | tatic Wall Mounted Surgeons Mixer Lever  |                  |                        |                               | SF1037XX                     | TMV3 mixing valve - 15mm   | £54.56              |
| IT                          | Part Number          | Description  | Chrome           | e Plated CP            |                               |                              | C C C C C C C C C C C C C C C C C C C  |                     |
| 1                           | SF1131CP             | Sola thermostatic surgeons mixer lever tap, wall mounted, fixed spor   | ut               | £626.20                | 0                             |                              |  |                     |
| N                           | SF1132CP             | Sola thermostatic surgeons mixer lever tap, wall mounted, detachab   | ble spout        | £704.80                |                               |                              |  |                     |
| lin.                        | Sola Thermos         | tatic Deck Mounted Mounted Surgeons Lever  |                  |                        |                               |                              |  |                     |
| -                           | Part Number          | Description  | Chrome           | e Plated CP            |                               |                              |  |                     |
|                             | SF1133CP<br>SF1134CP | Sola thermostatic surgeons mixer lever tap, deck mounted, fixed spo<br>Sola thermostatic surgeons mixer lever tap, deck mounted, detacha |                  | £742.22<br>£813.99     |                               |                              |  |                     |
| DA. 1                       |                      |  |                  |                        |                               | Sola Shower  <br>Part Number | Panel Including Kit<br>Description   | Chrome Plated       |
|                             |                      | Mixing Valve Tmv3  |                  |                        |                               |                              | -  |                     |
| 6 trees                     | Part Number          | Description  | Chrome Plated CP | Pallet                 | 100                           | SF1211CP                     | Sola shower panel including kit pre plumbed ready to install   | £959                |
| (C)                         | SF1037XX             | TMV2 & 3 thermostatic mixing valve - 15mm (single applications)  | £51.96           | 560                    |                               |                              |  |                     |
| 612                         | SF1038XX             | TMV2 & 3 thermostatic mixing valve - 22mm (single applications)  | £64.41           |                        | L.                            |                              |  |                     |



| 038XX | TMV2 & 3 thermostatic mixing valve - 22mm (single applications) | £64.4 |
|-------|---|-------|





| Part Number | Description                  | White   |
|-------------|------------------------------|---------|
| TR6211WH    | 760mm x 760mm 4 upstand tray | £138.21 |
| TR6221WH    | 800mm x 800mm 4 upstand tray | £146.82 |
| TR6231WH    | 900mm x 900mm 4 upstand tray | £164.09 |
|             |                              |         |

**GROUP GH** 

Note leg/panel kit and waste MUST be ordered seperately if required See shower tray accessories for details

#### Rectangle - 4 Upstand Trays

Square - Flat Top Trays

| ſ |   | 1   |
|---|---|-----|
|   |   | 11  |
|   | ۲ | ) [ |

| Part Number | Description                   | White   |
|-------------|-------------------------------|---------|
| TR6431WH    | 900mm x 760mm 4 upstand tray  | £151.14 |
| TR6441WH    | 1000mm x 760mm 4 upstand tray | £166.26 |
| TR6442WH    | 1000mm x 800mm 4 upstand tray | £172.73 |
| TR6461WH    | 1200mm x 760mm 4 upstand tray | £186.77 |
| TR6462WH    | 1200mm x 800mm 4 upstand tray | £218.72 |
| TR6481WH    | 1400mm x 900mm 4 upstand tray | £267.76 |
| TR6401WH    | 1700mm x 750mm 4 upstand tray | £297.97 |
|             |                               |         |

Note leg/panel kit and waste MUST be ordered seperately if required See shower tray accessories for details



| Quadrant - 2 U | Quadrant - 2 Upstand Trays |         |  |
|----------------|----------------------------|---------|--|
| Part Number    | Description                | White   |  |
| TR6621WH       | 800mm 2 upstand tray       | £146.86 |  |
| TR6631WH       | 900mm 2 upstand tray       | £164.09 |  |
|                |                            |         |  |

Note leg/panel kit and waste MUST be ordered seperately if required See shower tray accessories for details



| Part Number | Description                   | White   |
|-------------|-------------------------------|---------|
| TR6111WH    | 760mm x 760mm flat top tray   | £126.80 |
| TR6121WH    | 800mm x 800mm flat top tray   | £134.70 |
| TR6131WH    | 900mm x 900mm flat top tray   | £150.55 |
| TR6141WH    | 1000mm x 1000mm flat top tray | £162.46 |
|             |                               |         |

Note leg/panel kit and waste MUST be ordered separately if required See shower tray accessories for details



## **Rectangle - Flat Top Trays**

| Part Number | Description                  | White   | Other |
|-------------|------------------------------|---------|-------|
| TR6331WH    | 900mm x 760mm flat top tray  | £138.66 |       |
| TR6341WH    | 1000mm x 760mm flat top tray | £152.53 |       |
| TR6342WH    | 1000mm x 800mm flat top tray | £158.47 |       |
| TR6351WH    | 1100mm x 800mm flat top tray | £182.26 |       |
| TR6361WH    | 1200mm x 760mm flat top tray | £171.35 |       |
| TR6362WH    | 1200mm x 800mm flat top tray | £182.26 |       |
| TR6463WH    | 1200mm x 900mm flat top tray | £192.14 |       |
| TR6381WH    | 1400mm x 900mm flat top tray | £245.65 |       |
| TR6391WH    | 1500mm x 800mm flat top tray | £252.57 |       |
| TR6301WH    | 1600mm x 800mm flat top tray | £257.51 |       |
| TR6302WH    | 1700mm x 700mm flat top tray | £273.38 |       |
| TR6303WH    | 1700mm x 750mm flat top tray | £273.38 |       |
| TR6304WH    | 1700mm x 800mm flat top tray | £273.38 |       |
|             |                              |         |       |

|    | Quadrant - Flat Top Trays |  |  |
|----|---------------------------|--|--|
|    | Part Number               | Description                                  |  |
| >> | TR6521WH<br>TR6531WH      | 800mm flat top tray<br>900mm flat top tray   |  |
|    |                           | Note leg/panel kit ar<br>See shower tray acc |  |



0

### Shower Tray Accessories Р

| PART NUMBER | DESCRIPTION   | White  | Other |
|-------------|---|--------|-------|
| TR6012WH    | Standard legset & panel kit<br>(for use with trays up to 1200mm)            | £55.47 |       |
| TR6013WH    | Extension legset & panel pack<br>(for use with above for trays over 1200mm) | £31.70 |       |
| TR6011WH    | Offset Quadrant legset & panel kit (including offset)                       | £63.40 |       |
| TR6014WH    | Flexible upstand/seal kit (2800mm long)                                     | £15.49 |       |
| TR6015WH    | Flexible waste pipe (1200mm long)   | £8.43  |       |



Quadrant leg set and panel kit

52

#### Note leg/panel kit and waste MUST be ordered seperately if required See shower tray accessories for details

| White   | Other |
|---------|-------|
| £134.70 |       |
| £150.55 |       |
| 4       |       |

#### I kit and waste MUST be ordered seperately if required ay accessories for details

#### Note leg/panel kit and waste MUST be ordered seperately if required

| TWYFORD      | VASTES  |   | GROUP TI | TWYFORD      | LEGS, BRACKETS & WALL HANGERS   |                    |          | GROUP TI |
|--------------|---|---|----------|--------------|---|--------------------|----------|----------|
| (GROUP 8)    |   | (GROUP 8) Number System - Colour Codes 7th and 8th characters |          |              |   |                    |          |          |
| Wastes For V | ashbasins   |   |          | Legs, Bracke | ts & Wall Hangers   |                    |          |          |
| Part Number  | Description   | Finish  |          | Part Number  | Description   | Finish             |          |          |
| CQ5823CP     | Chain waste fitting 1¼", slotted - metal plug                     | Chrome Plated   | £18.20   | SR1005XX     | Bracket for classic washbasin   | Painted cast iron  | per pair | £43.22   |
| WF4330CP     | Chain waste fitting 1¼", slotted - plastic plug                   | Chrome Plated   | £10.14   | SR1015XX     | Bolts for masonry wall, short   |                    | per pair | £7.56    |
| WF4341CP     | Grid waste fitting 1¼", long tail, unslotted                      | Chrome Plated   | £11.50   | SR1018XX     | Bolts for masonry wall, standard                                      |                    | per pair | £7.56    |
| PS4333CP     | 11/2", waste and overflow, slotted for stainless steel            |   | £35.13   | SR1300XX     | Brackets to suit high level cistern                                   | White nylon coated | per pair | £36.02   |
| PS4343CP     | 11⁄2", waste no overflow, unslotted for stainless steel           |   | £35.13   | SR1012XX     | Bracket for indulgence handrinse basin                                |                    |          | £14.28   |
| SF9225CP     | Chain-stay hole stopper   | Chrome Plated   | £3.03    | SR1031XX     | Plaster board fixings   |                    |          | £8.38    |
| WF4345CP     | Long tail waste fitting 1¼", slotted                              | Chrome Plated   | £111.50  | SR1314XX     | Sola/Spectrum fixing kit  |                    |          | £46.69   |
| WF4355CP     | Push button waste 1¼"   |   | £16.50   | SR1350XX     | Steel brackets screw-to-wall for washing trough                       |                    |          | £136.40  |
|              |   |   |          | SR1331XX     | Bracket 300mm, cantilever for cleaner's sink FC1034WH, FC1044WH       | Painted cast iron  | per pair | £35.02   |
|              |   |   |          | SR1332XX     | Brackets 350mm, built-in for FC1211WH                                 | Painted cast iron  | per pair | £35.02   |
|              |   |   |          | SR1333XX     | Bracket 400mm, cantilever for FC1231WH, FC1271WH, FC1301WH            | Painted cast iron  | per pair | £35.02   |
| Wastes For B | aths  |   |          | SR1340XX     | Bracket 300mm, screw-to-wall for FC1211WH                             | Painted cast iron  | per pair | £49.96   |
| Part Number  | Description   | Finish  |          | SR1342XX     | Bracket 400mm, screw-to-wall for FC1231WH, FC1271WH, FC1301WH         | Painted cast iron  | per pair | £49.96   |
| CQ5824CP     | Chain waste and overflow fitting 1½" - metal plug                 | Chrome Plated   | £16.23   | SR8138XX     | Wall hung bracket   | Painted cast iron  | per pair | £117.02  |
| WF5650CP     | Chain waste and overflow fitting $1\frac{1}{2}$ "                 | Chrome Plated   | £24.73   | SR3041XX     | Legs and stays for classic washbasin                                  |                    | per pair | £83.42   |
| WF5369CP     | Pop-up waste and overflow 11/2"                                   | Chrome Plated   | £28.48   | SR3044XX     | Legs and stays for sink, 760 x 455 x 255mm FC1301WH, FC1271WH, FC1231 | WH                 | per pair | £83.42   |
| WF4320CP     | All bath waste cover  |   | £21.77   | SR3046XX     | Legs and stays for sink, 455 x 380 x 200mm FC1211WH                   |                    |          | £83.42   |
|              |   |   |          | SR3048XX     | Legs and stays for cleaner's sink FC1034WH                            |                    | per pair | £75.33   |
|              |   |   |          | SR5307XX     | Wall hanger   | Galvanised         | per pair | £3.45    |
|              |   |   |          | SR5706XX     | Wall hanger   | Painted cast iron  | per pair | £5.87    |
| Wastes For S | nks/Showers   |   |          |              |   |                    |          |          |
| Part Number  | Description   | Finish  |          |              |   |                    |          |          |
| WF4333CP     | Chain waste fitting 1½", slotted                                  | Chrome Plated   | £30.46   |              |   |                    |          |          |
| WF4343CP     | Grid waste fitting 11/2", unslotted                               | Chrome Plated   | £34.49   |              |   |                    |          |          |
| WF4353XX     | Waste fitting $1\frac{1}{2}$ ", unslotted, with plug, flange 73mm | Acid proof plastic  | £53.31   |              |   |                    |          |          |
|              |   |   |          |              |   |                    |          |          |
|              |   |   |          | WC Fittings  |   |                    |          |          |

GROUP TI

#### Wastes For Urinals

| Part Number | Description                               | Finish          |        |
|-------------|---|-----------------|--------|
| WF9361XX    | Dome outlet grating 11/4"                 | Plastic - White | £21.01 |
| WF9370XX    | Dome outlet grating 11/2"                 | Plastic - White | £4.59  |
| WF9005XX    | Urinal waste kit concealed (Galerie Plan) |                 | £29.46 |

#### TRAPS

(GROUP 8)

#### Traps

| napo        |                                  |               |        |
|-------------|----------------------------------|---------------|--------|
| Part Number | Description                      | Finish        |        |
| IE6800CP    | Bottle trap and extension        | Chrome Plated | £53.46 |
| WF8438XX    | Resealing trap 1¼", S and P trap | Plastic       | £23.87 |
| WF8463CP    | Bottle trap 1¼", P outlet        | Chrome Plated | £19.53 |
| WF8467CP    | Trap extension pipe 1¼"          | Chrome Plated | £37.76 |
| WF8482XX    | Bottle trap 1¼", P outlet        | Plastic       | £14.58 |
| WF8606CP    | Bottle trap 1¼", with extension  | Chrome Plated | £44.17 |
|             |                                  |               |        |

#### CF4220XX Rubber inlet connector

CF3067CP

CF4218XX

Part Number Description

Inlet connector

| CF6217WH | 760 x 510mm flushpipe for stainless steel back inlet hospita |
|----------|--|
| CF6220WH | 560x405 mm flushpipe for Delphic back inlet WC and Nile $k$  |
| CF6414WH | HL flushpipe and clips, 1675mm                               |
| CF6415WH | Flushpipe telescopic 2 piece long                            |
| CF6408WH | Flushpipe and clip to suit Caldon Fireclay hopper, top inlet |
| CF6409WH | Flushpipe to suit stainless steel hoppers, top inlet         |
| SR1020XX | Install pan to floor fixings                                 |
| WF1240WH | Outlet connector P   |
| WF1241WH | Outlet connector S or turned P                               |
| WF1224XX | Pan connector bottom outlet                                  |
|          |  |

Remote lever including HL adapter kit

| Chrome plated lever | £44.02  |
|---------------------|---|
|                     | £2.63   |
|                     | £2.76   |
| White               | £6.07   |
| White               | £4.44   |
| Plastic             | £5.09   |
|                     | £11.29  |
| Plastic             | £5.66   |
| Plastic             | £31.49  |
| Plastic             | £5.81   |
| Plastic             | £8.82   |
| Plastic             | £19.53  |
|                     | White<br>White<br>Plastic<br>Plastic<br>Plastic<br>Plastic<br>Plastic |

Finish

£17.07

| TWYFORD REPLACEMENT PARTS LIST GRO |  | GROUP TM   |
|------------------------------------|--|------------|
| (GROUP 12)                         |  |            |
| Cistern Fitting                    | JS   |            |
| Part Number                        | Description  | List Price |
| CF1001CP                           | Single flush push button assy-siamp cp                         | £8.61      |
| CF1002CP                           | Dual flush button assy-siamp cp                                | £9.01      |
| CF1003CP                           | Dual flush button assy-optima49                                | £12.12     |
| CF1030CP                           | Dual flush button assy-flushwise                               | £13.01     |
| CF1004XX                           | Ball valve si-bs1212 .3 205 arm (hp/lp)                        | £19.50     |
| CF1005XX                           | Ball valve - bs1212 .3 215 ht 205 arm (hp/lp)                  | £41.00     |
| CF1406XX                           | Float ball 4.5mm diameter                                      | £3.50      |
| CF1701XX                           | Ball valve 250 ht 168 arm bs1212 .3                            | £45.63     |
| CF1702XX                           | Ball valve 250 ht 153 arm bs1212 .3                            | £11.63     |
| CF1704XX                           | Inlet valve bottom supply siamp                                | £16.00     |
| CF1990XX                           | Cover clip for avalon rimless security                         | £34.78     |
| CF1996XX                           | complete internals for avalon rimless cistern                  | £125.90    |
| CF2457CP                           | Optima flush valve 6/4 ltr flush                               | £13.85     |
| CF2458CP                           | Dual flush valve 4/2.6 ltr flushwise                           | £33.76     |
| CF3009CP                           | Lever assembly - Avalon cistern                                | £97.76     |
| CF3017CP                           | Lever assembly - extended 340mm wall                           | £41.52     |
| CF3275XX                           | Lever - HL adaptor kit   | £50.76     |
| CF3717CP                           | Lever assembly - advent inc 55 arm no stopper                  | £21.01     |
| CF4218XX                           | Inlet connector TI WC  | £2.76      |
| CF4220XX                           | Inlet connector 1.5 rubber                                     | £2.76      |
| CF6215WH                           | Flushbend 9.5" x 7.5" for low level cisterns                   | £28.38     |
| CF7408XX                           | Dual flush valve old style skipper 45                          | £24.24     |
| CF6426WH                           | Flushbend 560 x 460mm  | £14.56     |
| CF7030WH                           | Complete internals for CC2841WH low level side supply cistern  | £67.38     |
| CF7309CP                           | Complete internals for standard Avalon cistern                 | £132.90    |
| CF7399CP                           | Complete internals for security Avalon cistern                 | £280.32    |
| CF7311CP                           | Complete internals for clarice cistern                         | £86.88     |
| CF8003XX                           | Pan to cistern bolts 83mm                                      | £1.88      |
| CF8006XX                           | Pan to cistern bolt set 100 mm                                 | £1.52      |
| CF8007XX                           | Refresh Lever assembly and valve components                    | £19.89     |
| CF8100XX                           | Fixing kit-CC plate bolts, seal (90x58dx18) for lever cisterns | £5.50      |
| CF8142XX                           | Overflow stopper & nut & rubber washer                         | £7.74      |
| CF8174XX                           | Cistern fixing assembly - venus - avalon                       | £36.12     |
| CF8200XX                           | Fixing kit - II seals & brackets low level cisterns            | £27.37     |
| CF8704XX                           | Flushing mechanism vista back-to-wall pan                      | £29.51     |
| CF9120XX                           | Cistern cover clip assembly for low level cisterns             | £36.12     |
| CF9700CP                           | Lever hole stopper unbrd two part                              | £2.13      |
| ZH2121XX                           | Gasket 90dx58dx18 exp poly                                     | £7.13      |
| ZH2122XX                           | Gasket 108dx76dx18 (2) exp poly                                | £5.13      |
| ZH2138XX                           | Gasket 2" white adhesive                                       | £6.64      |
| ZH6249XX                           | Backplate seal   | £12.63     |
| ZQ0743CP                           | Overflow trim assembly   | £12.03     |
| ZZ6012XX                           | Bolt set for 4 hole cistern (CF2455CP, CF2495CP)               | £19.64     |
| SF9301XX                           | Urinal drip  | £95.79     |
| CF1996XX                           | Sola Avalon cistern fittings kit                               | £125.90    |
| CF2458CP                           | Optima flush valve Flushwise®                                  | £33.76     |
| CF8138XX                           | Cstn fxg assy - nocturne                                       | £45.38     |
| QE2001WH                           | Lever assembly for Clarice cistern                             | £35.75     |
|                                    |  |            |

TWYFORD REPLACEMENT PARTS LIST

### (GROUP 12)

| Part Number | Description   | List Price |
|-------------|---|------------|
| WHIF-TL-KEY | KEY Whiffaway key for Odourwise™ kits                                       | £8.00      |
| SF1508XX    | Downpipe Pipe Coupling Nut and O Ring, for concelead and Exposed Flushpipes | £10.8      |
| ZZ4816SS    | Footpipe & Spreader Assy for concealed flushpipes                           | £57.2      |
| Brassware   |   |            |
| Part Number | Description   | List Pric  |
| SF6580XX    | Headwork sub assembly aztec nolli post 1988                                 | £57.6      |
| ZQ0548CP    | Nozzle for barbican fitting   | £83.5      |
| ZQ6094CP    | Push button for drinking fitting  | £46.1      |
| ZZ6703XX    | Drinking fountain timer valve   | £130.2     |
| SF6580XX    | Headwork sub assembly aztec nolli post 1988                                 | £57.6      |
| ZQ0548CP    | Nozzle for barbican fitting   | £83.5      |
| ZQ6094CP    | Push button for drinking fitting  | £46.1      |
| ZZ6703XX    | Drinking fountain timer valve   | £130.2     |
| SF0115XX    | Flushing kit for surgeons mixer taps  | £86.1      |
| SF0116XX    | Filter housing removal tool for surgeons mixer taps                         | £19.8      |
| SF0117CP    | Removable spout for surgeons mixer taps                                     | £106.0     |
| SF0118CP    | Nozzle outlet for surgeons mixer taps                                       | £19.8      |
| SF1500XX    | Cartridge for SF1014 - SF1015CP   | £245.1     |
| SF1501XX    | Cartridge for SF2104CP  | £72.1      |
| SF1502XX    | Solenoid valve for SF2601CP   | £131.1     |
| SF1503XX    | IP67 battery box for SF2601CP   | £131.5     |
| SF1504XX    | Cartridge cool touch for SF1015CP-2009on                                    | £284.0     |
| SF1505XX    | Cartridge press action for SF2101/02CP                                      | £70.1      |
| SF1506XX    | 1/2" ceramic disc valve - pair  | £25.6      |
| SF1507XX    | 3/4" ceramic disc valve - pair  | £25.6      |

#### Seats And Covers

| Part Number | Description  |
|-------------|--|
| ST4242SS    | Galerie top fix hinge assembly ss                              |
| ST5087XX    | Entice seat hinge & buffer spares kit                          |
| ST5011XX    | Seat hinge - quick fit advent                                  |
| ZR1025XX    | Buffers 4 x BF16 seat  |
| ZR1029XX    | Buffers 4 x BF21 cover   |
| EN7870WH    | Entice seat and cover - TF hinge 230 crs                       |
| EN7860WH    | Entice - seat and cover - TF hinge 165 crs                     |
| NV7855WH    | Envy - seat and cover  |
| NV7995WH    | Envy - seat and cover with soft closing mechanism              |
| FW7851WH    | Flow seat & cover soft close hinge                             |
| T6202H      | Non reversible seat hinge for EN7870WH                         |
| QT7861WH    | Quinta - seat and cover with stainless steel hinges (Close C   |
| QT7864WH    | Quinta - seat and cover with stainless steel top fix hinges (V |
| QT7851WH    | Quinta - seat and cover soft closing mechanism                 |
|             |  |

#### List Price

£64.39 £58.88 £58.52 £27.63 £27.63 £113.96 £113.96 £156.20 £195.46 £204.62 £38.49 £104.94 £104.94 £126.59

Coupled) (Wall Hung)

| TWYFORD R     | EPLACEMENT PARTS LIST  | GROUP TM   |  |
|---------------|--|------------|--|
| (GROUP 12)    | (GROUP 12)   |            |  |
| Seats And Cov | vers   |            |  |
| Part Number   | Description  | List Price |  |
| RE7810WH      | Refresh - seat and cover with plastic hinges   | £75.33     |  |
| RE7815WH      | Refresh - seat and cover with stainless steel hinges                                 | £60.66     |  |
| RE7851WH      | Refresh - seat and cover with soft closing mechanism                                 | £92.77     |  |
| H001E         | Soft close hinge for E100, Envy, Galerie, Indulgence, Integrity, Moda, Refresh       | £20.37     |  |
| H002          | Standard hinge top fix for E100, Envy, Galerie, Indulgence, Integrity, Moda, Refresh | £21.13     |  |
| H003          | Standard bottom fix hinge for Alcona, E100, Galerie, Moda                            | £14.14     |  |
| ST5017CP      | Hinge kit for Avalon rimless and school seats  | £40.38     |  |
| AV7801XX      | Avalon seat buffer kit for AV7861/65   | £16.50     |  |
| 243.903.00.1  | Seat & Cover Bar Hinge, Top Fix for AV7875   | £20.40     |  |
| 243.915.00.1  | Seat Only Bar Hinge, Top Fix for AV7886  | £18.74     |  |
| 243.918.00.1  | Buffer & Lifting Tab Pack for AV7886/AV7875  | £5.51      |  |

#### Bath Fittings

| Part Number | Description                             | List Price |
|-------------|---|------------|
| BG1385CP    | Bath grips - envy (pair)                | £101.02    |
| BG7809XX    | Option legset                           | £53.63     |
| BG4304XX    | Ancillary pack - wood frame baths       | £61.14     |
| BG6041XX    | Leg set - Celtic                        | £17.67     |
| BG1395CP    | Option chrome plated bath grips (pair)  | £53.63     |
| BG7803XX    | Signature/Option/Refresh ancillary pack | £58.14     |
| ZP7001WH    | Omnifit panel angle strip               | £16.13     |
| RE2172WH    | 700mm end panel with Total Install® 👖   | £86.42     |
|             |   |            |

#### **Other Fittings**

| Part Number | Description  | List Price |
|-------------|--|------------|
| CF6410WH    | Flushpipe to suit stainless steel hoppers, top inlet | £4.97      |
| SR5323XX    | Wall hanger for auto cistern                         | £16.31     |
| SR9025XX    | Fixing kit - Aria bsn galvanised                     | £20.37     |





### GEBERIT

### THE PERFECT BALANCE DESIGN MEETS FUNCTION

We use our passion for design and technology to inspire and excite people all over the world. By applying our vast Know-How and almost 150 years of experience, we ensure our products are not just beautiful to look at, but truly make life easier and more comfortable.

Responsibly made from fine and durable materials, Geberit products are a perfect balance of elegant design and outstanding function. They are easy to clean, easy to use and increase comfort.

Design Meets Function is the name given to this fusion of outstanding functionality with aesthetic design for the entire bathroom.



#### 36cm handrinse washbasin W 36 / D 29 / H 15cm Visible overflow.

| Art. no.     | Product Description |
|--------------|---------------------|
| 501.406.00.6 | One tap hole        |
| 501.407.00.7 | Two tap holes       |





65cm washbasin W 65 / D 50 / H 18.5cm Visible overflow.

Art. no. 500.297.01.7 One tap hole 501.403.00.7 Two tap holes



| 45cm handrinse washbasin |  |
|--------------------------|--|
| W 45 / D 37 / H 17cm     |  |
| Visible overflow.        |  |

| Art. no.                     | Product Description           | RRP ex VAT       |
|------------------------------|-------------------------------|------------------|
| 501.408.00.6<br>501.409.00.6 | One tap hole<br>Two tap holes | £59.33<br>£59.33 |



Product Description Art. no. 501.445.00.7 One tap hole

41cm corner washbasin W 41.4 / D 41.2 / H 16.4cm Visible overflow.



### 50cm washbasin

W 50 / D 41 / H 17.7cm Visible overflow.

| Art. no.     | Product Description | RRP ex VAT |
|--------------|---------------------|------------|
| 501.048.00.6 | One tap hole        | £66.12     |
| 501.049.00.6 | Two tap holes       | £66.12     |



59cm corner washbasin W 59 / D 56 / H 17.8cm Visible overflow.

Art. no. **Product Description** 501.050.00.7 One tap hole



#### 55cm washbasin W 55 / D 44 / H 17.7cm Visible overflow.

Art. no. Product Description 501.060.00.6 One tap hole 501.400.00.6 Two tap holes

**RRP ex VAT** £74.14 £74.14



55cm semi-recessed washbasin W 55 / D 44 / H 18.5cm Visible overflow.

Art. no. 501.404.00.6 One tap hole 501.405.00.7 Two tap holes



60cm washbasin W 60 / D 48 / H 17.7cm Visible overflow.

Art. no. Product Description 501.401.00.6 One tap hole 501.402.00.7 Two tap holes

**RRP ex VAT** £87.01 £87.01



Product Description Art. no.

White

W 21.5 / D 23.7 / H 31.5cm

501.448.00.6

60

Product Description

**RRP ex VAT** £98.48 £98.48

**RRP ex VAT** £54.45

**RRP ex VAT** £68.43

Product Description

**RRP** ex VAT £135.72 £135.72

Semi pedestal for handrinse basin

Includes fixings. For use with 45cm handrinse washbasin.

**RRP ex VAT** £60.47

|     | <b>Semi pedestal</b><br>W 27.5 / D 28.5<br>For use with 65<br><b>Art. no.</b><br>501.455.00.6 |  |
|-----|---|--|
|     | <b>Full pedestal</b><br>W 19 / D 17 / H<br>For use with 65<br><b>Art. no.</b><br>501.449.00.6 | 70cm<br>5/55/50cm washbasins and 50cm corner basin.<br><b>Product Description</b><br>White   |
|     | W 36 / D 67 / H   | <b>g toilet, for close coupled exposed cistern</b><br>39cm<br>et, 6/4 litre or 4/2.6 litre.<br><b>Product Description</b><br>White |
|     | Floor standing<br>W 36 / D 67 / H<br>Bottom outlet.<br>Art. no.<br>501.040.00.6               |  |
| 487 | Floor standing  | g premium toilet, for close coupled  |



Floor standing premium toilet, for close coupled exposed cistern W 36 / D 68 / H 40cm Horizontal outlet, 6/4 litre or 4/2.6 litre.

Art. no. Product Description 501.042.00.6 White



Floor standing premium toilet, for close coupled exposed cistern, Rimfree® W 36 / D 68 / H 40cm Horizontal outlet, 6/4 litre or 5/3 litre

Art. no. Product Description 500.285.01.6 White

**RRP ex VAT** £52.48

**RRP ex VAT** 

**RRP ex VAT** 

**RRP ex VAT** 

£110.10

£110.10

£50.80



Floor standing premium toilet, for close coupled exposed cistern W 35.6 / D 66.5 / H 40cm Bottom outlet. 6/4 litre.









Wall-hung toilet, Rimfree® W 35.5 / D 53 / H 37cm

Art. no. Product Description 500.694.01.7 White

**RRP ex VAT** £159.86

**RRP ex VAT** 

£121.09

| Bottom outlet.  | 6/4 litre.  |                              |
|---|---|------------------------------|
| <b>Art. no.</b><br>500.151.01.7                       | Product Description<br>White  | <b>RRP ex VAT</b><br>£121.09 |
| W 36.5 / D 16.  | t <b>ern, bottom water supply connection</b><br>3 / H 38cm<br>d dual flush 4/2.6 or 6/4 litre |                              |
| <b>Art. no.</b><br>501.047.00.6                       | <b>Product Description</b><br>White   | RRP ex VAT<br>£90.89         |
| <b>Wall-hung to</b><br>W 35.8 / D 53<br>Horizontal ou |   |                              |
| <b>Art. no.</b> 500.260.01.7                          | Product Description<br>White  | RRP ex VAT<br>£122.88        |
| <b>Wall-hung toi</b><br>W 35.5 / D 53 /               |   |                              |
| <b>Art. no.</b><br>501.045.00.7                       | Product Description<br>White  | <b>RRP ex VAT</b><br>£168.74 |
| W 36 / D 53 / H                                       | <b>ilet, Rimfree®</b><br>H 33cm<br>ed, suitable for top fix hinges only.                      |                              |
| <b>Art. no.</b> 501.545.01.7                          | Product Description<br>White  | <b>RRP ex VAT</b><br>£237.68 |

Raised seat height shrouded, suitable for top fix hinges only.

**RRP ex VAT** £444.17

| Floor standing toilet, back-to wall   |  |      | 55cm square washbasin, barrie   |
|---|--|------|---|
| W 35.5 / D 53 / H 40cm<br>Horizontal outlet, 6/4 litre or 4/2.6 litre.<br>Art. no. Product Description<br>501.043.00.6 White  | <b>RRP ex VAT</b><br>£148.89                       | Pro- | W 55 / D 52.5 / H 15.5cmArt. no.Product Descrip500.785.00.7Visible overflow500.786.00.7Without overflow500.787.01.7Without overflow   |
| Floor standing toilet, back-to-wall Rimfree®<br>W 35.2 / D 53 / H 40cm<br>Horizontal outlet.<br>Art. no. Product Description<br>500.393.01.7 White  | <b>RRP ex VAT</b><br>£163.78                       |      | 65cm square washbasin, barrier<br>W 65 / D 55 / H 15.5cm<br>Visible overflow.<br>Art. no.<br>500.788.01.7<br>Visible overflow<br>500.789.01.7<br>Without overflow<br>500.790.01.7 |
| Floor standing bidet, back-to-wall<br>W 35 / D 53 / H 40cm<br>Hidden water supply connection, visible overflow,<br>hidden fastening.<br>Art. no. Product Description                                      | RRP ex VAT   |      | <b>55cm square washbasin</b><br>W 55 / D 55 / H 15cm<br>Less abled.<br><b>Art. no. Product Descrip</b><br>501.461.00.7 One tap hole   |
| 500.289.01.7 One tap hole Toilet seat   | £142.43  |      | <b>65cm square washbasin</b><br>W 65 / D 55 / H 15cm<br>Less abled.<br><b>Art. no. Product Descrip</b><br>501.463.00.7 One tap hole   |
| W 36 / D 45 / H 5cm Art. no. Product Description 500.330.01.1 Plastic, bottom fix hinges. White   | <b>RRP ex VAT</b><br>£40.47                        |      | Floor standing toilet, for close of W 36 / D 67 / H 46cm<br>Raised height, horizontal outlet.<br>Art. no. Product Descrip<br>501.456.00.6 White                                   |
| <b>Toilet seat</b><br>W 36.2 / D 44.8 / H 5cm   |  |      |   |
| Art. no.Product Description500.335.01.1Soft close, quick release hinges. White500.331.01.1L Shape, bottom fix hinges. White500.333.01.1Soft close, top fix hinges. White500.337.01.1Top fix hinges. White | RRP ex VAT<br>£98.64<br>£44.90<br>£87.07<br>£47.16 |      | Square lever cisternW 36.8 / D 18.7 / H 40.9cmRaised height, lever cisternArt. no.Product Descript501.562.00.7White   |
| <b>Family toilet seat</b><br>W 37.5 / D 47 / H 6.5cm<br>Soft close, quick release, top fix hinges   |  |      |   |
| Art. no.Product Description500.339.01.1White  | <b>RRP ex VAT</b><br>£94.28                        |      | Round wall-hung toilet<br>W 35.5 / D 70 / H 34cm<br>70cm projection.  |

70cm projection.

**Art. no.** 501.044.00.7 **Product Description** White

64

#### in, barrier free

| scription                | RRP ex VAT |
|--------------------------|------------|
| flow. Centered tap hole  | £214.79    |
| rflow. Centered tap hole | £214.79    |
| rflow. Without tap hole  | £214.79    |
|                          |            |
|                          |            |

#### in, barrier free

| cription                 | RRP ex VAT |
|--------------------------|------------|
| flow. Centered tap hole  | £266.73    |
| rflow. Centered tap hole | £266.73    |
| rflow. Without tap hole  | £266.73    |
|                          |            |

#### ct Description

t Description

or close coupled exposed cistern

t Description

ct Description

RRP ex VAT £172.20

**RRP ex VAT** £123.11

RRP ex VAT £271.58

**RRP ex VAT** £97.98

RRP ex VAT £107.79



66

Art. no.

500.133.00.1

500.133.00.2

Product Description

White

Carmine red

**RRP ex VAT** 

£118.99

£125.24

| scription                        | RRP ex VAT                   |
|----------------------------------|------------------------------|
|                                  | £57.16                       |
| S                                | £57.16                       |
|                                  |                              |
| h a du                           |                              |
| basin                            |                              |
| cription                         | <b>RRP ex VAT</b><br>£147.06 |
|                                  | £147.06                      |
|                                  |                              |
|                                  |                              |
|                                  |                              |
|                                  |                              |
|                                  |                              |
|                                  |                              |
| cription                         | RRP ex VAT                   |
|                                  | £62.31                       |
| S                                | £62.31                       |
|                                  |                              |
| basin                            |                              |
|                                  |                              |
| cription                         | <b>RRP ex VAT</b><br>£153.67 |
|                                  | £153.67                      |
|                                  |                              |
|                                  |                              |
|                                  |                              |
| l projection, with shelf surface |                              |
| cription                         | RRP ex VAT                   |
| ap hole                          | £60.02                       |
| hole                             | £56.33                       |
|                                  |                              |
| basin, with shelf surface        |                              |
| scription                        | RRP ex VAT                   |
| or ip doit                       | £150.01                      |
|                                  | £150.01                      |
|                                  |                              |

|   | <b>50cm washbasin</b><br>W 50 / D 42 / H 17cm<br>Visible overflow.   |                                  | <b>55cm countertop basin</b><br>W 55 / D 45 / H 17cm<br>Visible overflow.   |
|---|--|----------------------------------|---|
|   | Art. no.Product Description501.460.00.6One tap hole  | <b>RRP ex VAT</b><br>£71.83      | Art. no.Product Description501.466.00.7One tap hole   |
|   | Cabinet for 50cm washbasin<br>W 41.8 / D 38.6 / H 55.7cm<br>Service Space.<br>Art. no. Product Description | RRP ex VAT                       | <b>55cm semi-recessed washbasin</b><br>W 55 / D 44 / H 18.5cm<br>Visible overflow.<br><b>Art. no. Product Description</b> |
|   | 501.621.01.1 White<br>501.621.JK.1 Lava  | £157.51<br>£157.51               | 501.467.00.7 One tap hole<br>501.468.00.7 Two tap holes   |
|   | <b>55cm washbasin</b><br>W 55 / D 44 / H 17.5cm<br>Visible overflow.                                       |                                  | Full pedestal<br>W 16.5 / D 15 / H 72cm<br>For use with 65/55/50/45/36cm washbas<br>Art. no. Product Description          |
|   | Art. no.Product Description501.462.00.6One tap hole  | <b>RRP ex VAT</b><br>£79.52      | 501.476.00.6 White  |
|   | <b>Cabinet for 55cm washbasin</b><br>W 46.4 / D 40.6 / H 55.7cm<br>Service space.                          |                                  |   |
|   | Art. no.Product Description501.622.01.1White501.622.JK.1Lava   | RRP ex VAT<br>£165.39<br>£165.39 | Semi pedestalW 25 / D X25.1 / H 30cmFor use with 45/50cm washbasins.Art. no.Product Description501.477.00.7White          |
|   | <b>60cm washbasin</b><br>W 60 / D 46 / H 14.5cm<br>Visible overflow.                                       |                                  | <b>O</b> ursing distal  |
|   | Art. no.Product Description501.464.00.6One tap hole  | RRP ex VAT<br>£90.76             | Semi pedestal<br>W 27.5 / D 28.5 / H 32.5cm<br>For use with 65/55/50cm washbasins.<br>Art. no. Product Description        |
|   | <b>Cabinet for 60cm washbasin</b><br>W 49.3 / D 42.6 / H 55.7cm<br>Service space.                          |                                  | 501.455.00.6 White  |
|   | Art. no.Product Description501.623.01.1White501.623.JK.1Lava   | RRP ex VAT<br>£173.67<br>£173.67 |   |
| • |  |                                  |   |
|   | <b>65cm washbasin</b><br>W 65 / D 48 / H 18cm<br>Visible overflow.   |                                  |   |
|   | Art. no.Product Description501.465.00.7One tap hole  | <b>RRP ex VAT</b><br>£104.21     |   |

| <b>Description</b> | <b>RRP ex VAT</b><br>£100.17 |
|--------------------|------------------------------|
| hbasin             |                              |
| escription         | <b>RRP ex VAT</b>            |
| ble                | £142.52                      |
| bles               | £142.52                      |
| 6cm washbasins.    | <b>RRP ex VAT</b>            |
| <b>escription</b>  | £53.35                       |

RRP ex VAT £55.10

**RRP** ex VAT £52.48

|   | Plinth for 36cm cabinetW 30 / D 22.8 / H 19.3cmArt. no.Product Description501.581.00.1White  | RRP ex VAT<br>£32.37                    |   | <b>50cm mirror cabinet</b><br>W 41.8 / D 17.6 / H 85cm<br>One door and one pull down door<br><b>Art. no. Product Descrip</b><br>500.155.01.1 White<br>501.412.JK.1 Lava |
|---|--|---|---|---|
|   | Plinth for 45cm cabinet           W 39.6 / D 20 / H 19.3cm           Art. no.         Product Description           501.582.00.1         White | <b>RRP ex VAT</b><br>£33.01             | 1 | <b>55cm mirror cabinet</b><br>W 47 / D 17.6 / H 85cm<br>One door and one pull down door<br><b>Art. no. Product Descrip</b><br>500.156.01.1 White<br>501.413.JK.1 Lava   |
|   | Plinth for 50cm cabinetW 41.8 / D 36 / H 19.3cmArt. no.Product Description501.583.00.1White  | RRP ex VAT<br>£34.65                    |   | <b>60cm mirror cabinet</b><br>W 49.3 / D 17.6 / H 85cm<br>One door and one pull down door   |
|   | Plinth for 55cm cabinetW 46.4/ D 38 / H 19.3cmArt. no.Product Description501.584.00.1White   | <b>RRP ex VAT</b><br>£36.37             |   | Art. no. Product Descrip<br>500.157.01.1 White<br>501.414.JK.1 Lava   |
|   | Plinth for 60cm cabinetW 49.3 / D 40 / H 19.3cmArt. no.Product Description501.585.00.1White  | RRP ex VAT<br>£38.20                    |   | Mirror cabinet, one door, left ha<br>W 70.8 / D 17.6 / H 85cm<br>One door and two pull down door<br>Art. no. Product Descrip<br>500.186.01.1 White<br>501.390.JK.1 Lava |
| F | Small side cabinetW 33 / D 33.5 / H 65.4cmArt. no.Product Description500.181.01.1White501.393.JK.1Lava   | RRP ex VAT<br>£175.57<br>£175.57        |   | Mirror cabinet, right hand stora  |
|   | Large side cabinetW 33 / D 33.5 / H 86.6cmArt. no.Product Description500.182.01.1White501.392.JK.1Lava   | <b>RRP ex VAT</b><br>£193.14<br>£193.14 |   | W 70.8 / D 17.6 / H 85cm<br>One door and two pull down door<br><b>Art. no. Product Descrip</b><br>500.185.01.1 White<br>501.391.JK.1 Lava                               |

70

| <b>RRP ex VAT</b> |
|-------------------|
| £193.75           |
| £193.75           |
|                   |
|                   |
|                   |
|                   |
|                   |
|                   |
| RRP ex VAT        |
| £213.10           |
| £213.10           |
|                   |
|                   |
|                   |
|                   |
|                   |
|                   |
|                   |
| RRP ex VAT        |
| £234.43           |
| £234.43           |
|                   |
|                   |
|                   |
|                   |
|                   |
|                   |
|                   |
|                   |
|                   |

Product Description

**RRP ex VAT** £286.93 £286.93



#### ight hand storage

pull down doors.

**Product Description** 

RRP ex VAT £286.93 £286.93





Wall-hung toilet, Rimfree® W 35 / D 54 / H 33cm Semi shrouded.

Art. no. Product De White 501.546.01.7



Semi shrouded, visible over Art. no. Product De 501.547.01.7 White

Wall-hung bidet

W 35 / D 54 / H 26cm



Floor standing bidet, back W 35 / D 53 / H 40cm Semi shrouded

Art. no. Product De 500.483.01.7 White

Toilet seat W 35.5 / D 45 / H 5cm Art. no. 500.332.01.1 500.338.01.1 500.334.01.1 500.336.01.1

Product De Hinges mad hinges. White Hinges made of stainless steel, top fix hinges. White Soft close, top fix hinges. White Soft close, quick release top fix hinges. White

Wall-hung toilet, Rimfree®

W 35 / D 53 / H 34cm Square wall-hung horizontal outlet, 6/4 litre or 4/2.6 litre.

Art. no. Product Description 501.458.00.7 White

**RRP ex VAT** 

£177.18



Toilet seat W 35.5 / D 44.5 / H 4.5cm For use with 501.546.01.7

Art. no. Product Des 501.555.01.1 Hinges made top fix hinge 501.556.01.1 Soft close, to 501.557.01.1 Soft close, q hinges. White

| Description              | <b>RRP ex VAT</b><br>£249.86 |
|--------------------------|------------------------------|
| rflow                    | <b>RRP ex VAT</b>            |
| Description              | £196.85                      |
| k-to wall                | <b>RRP ex VAT</b>            |
| Description              | £165.43                      |
| <b>escription</b>        | <b>RRP ex VAT</b>            |
| Ide of metal, bottom fix | £47.16                       |

RP ex VAT £47.16 £49.51

£87.07 £98.64

| scription              | RRP ex VAT |
|------------------------|------------|
| le of stainless steel, | £78.07     |
| es. White              |            |
| top fix hinges. White  | £124.91    |
| quick release top fix  | £137.95    |
| te                     |            |
|                        |            |



Towel hook W 6 / D 3.6 / H 3.8cm

Art. no. 500.193.21.1

Lighting kit

501.280.00.1

Art. no.

W 30 / D10 / H 3.5cm



Set of furniture legs W3/D4/H20.2cm For use with Selnova Square furniture. Art. no. 500.199.21.1

Internal door storage W 31 / D 9.5 / H 8.5cm For use with 50/55/60cm basin furniture units. Art. no. 501.580.00.1

**RRP ex VAT** £54.36

**RRP ex VAT** 

£30.64

**RRP ex VAT** 

**RRP ex VAT** 

£22.28

£27.96



50cm washbasin

Visible overflow.

W 50 / D 25 / H 10cm



Unit for 55cm washbasin W 50 / D 33.7 / H 60.4cm

Art. no. Product Description 501.614.42.1 Grey 501.614.01.1 White

GEBERIT SELNOVA SQUARE BATHROOM FURNITURE COLOURS

# **BODY / FRONT**



White, high-gloss Lava, matt coated coated

74

| Visible overflow   | w.  |   |
|--|---|---|
| <b>Art. no.</b><br>501.507.00.7                              | Product Description<br>One tap hole   | RRP ex VAT<br>£93.36                    |
| <b>50cm washba</b><br>W 50 / D 25 / H<br>Visible overflo     |   |   |
| <b>Art. no.</b><br>501.506.00.7                              | <b>Product Description</b><br>One tap hole with left hand shelf space                             | RRP ex VAT<br>£98.07                    |
| <b>50cm washbas</b><br>W 50 / D 25 / H<br>Visible overflow   |   |   |
| <b>Art. no.</b><br>501.513.00.7                              | <b>Product Description</b><br>One tap hole with right hand shelf space                            | <b>RRP ex VAT</b><br>£98.07             |
| Unit for 50cm<br>W 44.8 / D 22.2<br>Art. no.<br>501.495.00.1 | <b>handrinse basin, left hand towel rail</b><br>2/ H 60.4cm<br><b>Product Description</b><br>Grey | <b>RRP ex VAT</b><br>£235.87            |
| 501.496.00.1   | White   | £235.87                                 |
| <b>Unit for 50cm</b><br>W 44.8 / D 22.2                      | <b>handrinse basin, right hand towel rail</b><br>2 / H 60.4cm.                                    |   |
| <b>Art. no.</b><br>501.497.00.1<br>501.498.00.1              | <b>Product Description</b><br>Grey<br>White   | <b>RRP ex VAT</b><br>£235.87<br>£235.87 |
|  |   |   |
| <b>55cm washbas</b><br>W 55 / D 37 / H<br>Visible overflow   | 10cm  |   |
| Art. no.   | Product Description   | RRP ex VAT                              |
| 501.509.00.6<br>501.510.00.7                                 | One tap hole<br>Two tap holes   | £98.07<br>£98.07                        |
|  |   |   |

**RRP ex VAT** £247.65 £247.65







# Unit for 45cm washbasin W 40 / D 31 / H 60.4cm

| Art. no.     | Product Description | RRP ex VAT |
|--------------|---------------------|------------|
| 501.613.42.1 | Grey                | £175.92    |
| 501.613.01.1 | White               | £175.92    |



| Light grey, high | White, I |
|------------------|----------|
| gloss coated     | coated   |

**BODY/FRONT** 

coated

high-gloss Chrome

FEET/SKIRTING BOARDS





Art. no. 501.485.00.1 Grey 501.486.00.1 White

76

| nse  | basin |
|------|-------|
| 1190 | busin |

| Visible overflow  |   |                             |
|---|---|-----------------------------|
| <b>Art. no.</b><br>501.519.00.6                             | Product Description<br>One tap hole       | <b>RRP ex VAT</b><br>£73.52 |
| *dimension for corr   | ner to corner measurement                 |                             |
| <b>Unit for corner</b><br>W 30 / D 30 / H                   | <b>45cm handrinse basin</b><br>60.4cm     |                             |
| Art. no.  | Product Description                       | RRP ex VAT                  |
| 501.483.00.1  | Grey                                      | £242.58                     |
| 501.484.00.1  | White                                     | £242.58                     |
|   |   |                             |
| <b>70cm* round c</b><br>W 50 / D 50 / H<br>Visible overflov |   |                             |
| Art. no.  | Product Description                       | RRP ex VAT                  |
| 501.508.00.7  | One tap hole                              | £93.36                      |
| *dimension for corr   | ner to corner measurement                 |                             |
|   |   |                             |
| <b>Unit for corner</b><br>W 48.2 / D 48.2                   | 7 <b>0cm handrinse basin</b><br>/H 60.4cm |                             |
| Art. no.  | Product Description                       | RRP ex VAT                  |

£314.04 £314.04

GEBERIT SELNOVA COMPACT BATHROOM FURNITURE COLOURS

|  | W 30.8 / D 18.2 / H 15cm   |                      |
|--|--|----------------------|
|  | Art. no. Product Description<br>501.586.00.1 Grey                    | RRP ex VAT<br>£36.87 |
|  | 501.587.00.1 White   | £36.87               |
|  |  |                      |
|  | Plinth for 45cm washbasin unit                                       |                      |
| -  | W 36 / D 27 / H 15cm   |                      |
|  | Art. no. Product Description   | RRP ex VAT           |
|  | 501.590.00.1 Grey<br>501.591.00.1 White                              | £38.71<br>£38.71     |
|  |  |                      |
|  | Plinth for 50cm handrinse basin unit                                 |                      |
| a .  | W 40 / D 18 / H 15cm   |                      |
| 10   | Art. no. Product Description   | RRP ex VAT           |
|  | 501.588.00.1 Grey<br>501.589.00.1 White                              | £51.90<br>£51.90     |
|  |  |                      |
| h  | Plinth for 55cm washbasin unit                                       |                      |
| The second secon | W 45.8 / D 29.7 / H 15cm   |                      |
|  | Art. no. Product Description   | RRP ex VAT           |
|  | 501.592.00.1 Grey<br>501.593.00.1 White                              | £54.46<br>£54.46     |
|  |  | £34.40               |
|  |  |                      |
| De   | <b>Plinth for 60cm washbasin unit</b><br>W 51 / D 29.5 / H 15cm      |                      |
|  | Art. no. Product Description   | RRP ex VAT           |
|  | 501.594.00.1 Grey  | £57.20               |
|  | 501.595.00.1 White   | £57.20               |
|  |  |                      |
| -  | Plinth for 45cm corner washbasin unit                                |                      |
| _ T  | W 37 / D 16.5 / H 15cm   |                      |
|  | Art. no. Product Description<br>501.598.00.1 Grey                    | RRP ex VAT<br>£53.35 |
| the second second  | 501.599.00.1 White   | £53.35               |
|  |  |                      |
| ¥/   | <b>Plinth for 70cm corner washbasin unit</b><br>W 63 / D 26 / H 15cm |                      |
| - 1  | Art. no. Product Description   | RRP ex VAT           |
|  | 501.601.00.1 Grey  | £69.07               |
| and the second   | 501.602.00.1 White   | £69.07               |
|  |  |                      |
|  | Furniture feet set   |                      |
|  | W 4 / D 4 / H 15-16.5cm  |                      |
|  | Art. no. Product Description   | RRP ex VAT           |





# W 35.5 / D 45 / H 5cm for use with 501.504.00.7 **Product Description** 500.334.01.1 Selnova Square Soft Close

Toilet seat

Art. no.

78

| projection.  |                              |
|--|------------------------------|
| scription  | <b>RRP ex VAT</b><br>£199.36 |
|  |                              |
| toilet   |                              |
| scription  | <b>RRP ex VAT</b><br>£156.12 |
| limfree®   |                              |
| projection, shrouded.  |                              |
| scription  | <b>RRP ex VAT</b><br>£272.15 |
| scription  | RRP ex VAT                   |
|  | £142.84                      |
| scription  | <b>RRP ex VAT</b><br>£130.69 |
| ning from above.   |                              |
| <b>scription</b><br>de of metal, fastening from                            | <b>RRP ex VAT</b><br>£56.33  |
| te<br>de of metal, fastening from<br>: close seat and cover,               | £81.41                       |
| rom above. White<br>de of metal, fastening from<br>: close seat and cover. | £100.18                      |

500.338.01.1 Selnova Square Standard Close 500.336.01.1 Selnova Square Soft Close Quick Release **RRP** ex VAT £49.51 £87.07 £98.64

|   | 55cm washbasinW 55 / D 48 / H 16.5cmVisible overflow.Art. no.Product Description500.227.01.1Centered tap hole   | <b>RRP ex VAT</b><br>£119.70 |  |
|---|---|------------------------------|--|
|   | 60cm washbasinW 60 / D 48 / H 16.5cmVisible overflow.Art. no.Product Description500.228.01.1Centered tap hole   | <b>RRP ex VAT</b><br>£131.67 |  |
|   | 65cm washbasinW 65 / D 48 / H 17cmVisible overflow.Art. no.Product Description500.230.01.1Centered tap hole   | <b>RRP ex VAT</b><br>£144.85 |  |
|   | 70cm washbasinW 70 / D 48 / H 17cmVisible overflow.Art. no.Product Description500.248.01.1Centered tap hole   | <b>RRP ex VAT</b><br>£170.15 |  |
| ľ | Full pedestalW 19/ D 17 / H 70cmFor use with Smyle 550 -700mm basins.Art. no.Product Description501.449.00.6White   | <b>RRP ex VAT</b><br>£50.80  |  |
|   | Half pedestalW 22.5 / D 30 / H 32.5cmFor use with all Smyle 550-1200mm basins.Art. no.Product Description500.576.01.1White  | <b>RRP ex VAT</b><br>£83.02  |  |
|   | Floor standing toilet, for close-coupled exposed cistern,Rimfree®W 35 / D 64 / H 41cmWashdown semi shrouded toilet pan, multidirectional outlet,hidden fastening.Art. no.Product Description500.212.01.1White | <b>RRP ex VAT</b><br>£244.40 |  |
|   | Exposed cistern, bottom water supply connectionW 37.5 / D 14.5 / H 43cmClose coupled, dual flush 4/2.6 litre, water supply connection.Art. no.Product Description500.214.01.1White                            | <b>RRP ex VAT</b><br>£138.85 |  |

Exposed cistern, bottom wa W 37.5 /D 14.7 / H 43cm Close coupled, dual flush 4/2.

Product Des Art. no. 500.219.01.1 White

W 35 /D 54 / H 33.5cm Washdown toilet pan, 6/4 litre Art. no. Product Des 500.211.01.1 White

Wall-hung toilet

Floor standing toilet, back-to W 35 /D 54 / H 41cm Washdown toilet pan, 6/4 litre horizontal or vertical outlet.

Art. no. Product Des White 500.213.01.1

Wall-hung toilet, Rimfree® W 35 /D 54 / H 34cm Washdown toilet pan, 6/4 litre

Art. no. Product Des 500.210.01.1 White

Toilet seat, overlapping lid W 35.5 /D 45 / H 4.5cm Hinges maded of metal.

Art. no. Product Des 500.235.01.1 White 500.236.01.1 White, soft cl 500.979.01.1 White, soft cl

Square toilet seat W 35.5 / D 45 / H 4.5cm

Hinges made of metal.

Art. no. Product Des 500.234.01.1 White 500.233.01.1 White, soft cl 500.980.01.1 White, soft cl

Floor standing bidet, back-to W 35 /D 54 / H 41cm Hidden water supply connect

Art. no. Product Desc 500.217.01.1 White £

Wall-mounted bidet



W 35 /D 54 / H 33.5 Hidden water supply connection, visible overflow Art. no. Product Description

500.216.01.1 White

| ater supply connection                   |                               |
|--|-------------------------------|
| .6 litre, water supply connection.       |                               |
| scription                                | <b>RRP ex VAT</b><br>£138.85  |
|  |                               |
| e or 4/2.6 litre, with flush rim.        |                               |
| scription                                | <b>RRP ex VAT</b><br>£199.13  |
| to-wall                                  |                               |
| e or 4/2.6 litre, with flush rim,        |                               |
| scription                                | <b>RRP ex VAT</b><br>£240.46  |
|  |                               |
| e or 4/2.6 litre                         |                               |
| scription                                | <b>RRP ex VAT</b><br>£ 229.01 |
|  |                               |
| scription                                | <b>RRP ex VAT</b><br>£83.72   |
| closing<br>closing, quick release        | £128.7<br>£131.04             |
|  |                               |
| scription                                | <b>RRP ex VAT</b><br>£83.72   |
| closing                                  | £128.70                       |
| closing, quick release                   | £131.04                       |
| to-wall                                  |                               |
| tion, visible overflow, hidden fastening |                               |
| scription                                | RRP ex VAT                    |

£194.89

**RRP ex VAT** £229.01



# 55cm slim basin and two drawer vanity unit W 55 / D 50.2 / H 65.2cm

| Art. no.     | Product Description |
|--------------|---------------------|
| 501.232.00.1 | White               |
| 501.233.00.1 | Lava                |
| 501.234.00.1 | Hickory             |
| 501.235.00.1 | Light hickory       |
| 501.235.00.1 | Light hickory       |



**RRP ex VAT** 

£469.95

£469.95

£469.95

£469.95



# 60cm slim basin and one door vanity unit W 60 / D 50.2 / H 65.2cm

| Art. no.     | Product Des   |
|--------------|---------------|
| 501.252.00.1 | White         |
| 501.253.00.1 | Lava          |
| 501.254.00.1 | Hickory       |
| 501.255.00.1 | Light hickory |
|              |               |

W 80 / D 50.2 / H 65.2cm



# 60cm slim basin and two drawer vanity unit W 60 / D 50.2 / H 65.2cm

| Art. no.     | Product Description | RRP ex VAT |
|--------------|---------------------|------------|
| 501.236.00.1 | White               | £498.14    |
| 501.237.00.1 | Lava                | £498.14    |
| 501.238.00.1 | Hickory             | £498.14    |
| 501.239.00.1 | Light hickory       | £498.14    |





| Art. no.     | Product Description | RRP ex VAT |
|--------------|---------------------|------------|
| 501.256.00.1 | White               | £501.45    |
| 501.257.00.1 | Lava                | £501.45    |
| 501.258.00.1 | Hickory             | £501.45    |
| 501.259.00.1 | Light hickory       | £501.45    |
|              |                     |            |



# 80cm slim basin and two drawer vanity unit W 80 / D 50.2 / H 65.2cm

| <b>Art. no.</b><br>501.240.00.1<br>501.241.00.1<br>501.242.00.1 | Product Description<br>White<br>Lava<br>Hickory | RRP ex VAT<br>£683.78<br>£683.78<br>£683.78<br>£683.78 |
|---|---|--|
| 501.242.00.1<br>501.243.00.1                                    | Hickory<br>Light hickory                        | £683.78<br>£683.78                                     |
|   |   |  |





# 100cm slim basin and two drawer vanity unit W 100 / D 50.2 / H 65.2cm

| Art. no.     | Product Description | RRP ex VAT |
|--------------|---------------------|------------|
| 501.244.00.1 | White               | £881.31    |
| 501.245.00.1 | Lava                | £881.31    |
| 501.246.00.1 | Hickory             | £881.31    |
| 501.247.00.1 | Light hickory       | £881.31    |
|              |                     |            |



# 55cm slim basin and one door vanity unit W 55 / D 50.2 / H 65.2cm

| Art. no.     | Product Description | RRP ex VAT |
|--------------|---------------------|------------|
| 501.248.00.1 | White               | £326.39    |
| 501.249.00.1 | Lava                | £326.39    |
| 501.250.00.1 | Hickory             | £326.39    |
| 501.251.00.1 | Light hickory       | £326.39    |
|              |                     |            |





# 100cm slim basin and two door vanity unit m

| 501.260.00.1 | white         |
|--------------|---------------|
| 501.261.00.1 | Lava          |
| 501.262.00.1 | Hickory       |
| 501.263.00.1 | Light hickory |

| 1  |   | - | 2 |
|----|---|---|---|
| 1. | - | - |   |
|    |   |   |   |
|    |   |   |   |

| W 100 / D 50.2 | /H65.2cn  |
|----------------|-----------|
| Art. no.       | Product   |
| 501.260.00.1   | White     |
| 501.261.00.1   | Lava      |
| 501.262.00.1   | Hickory   |
| 501 263 00 1   | Light big |



# 80cm slim basin and one door vanity unit

ct Description

# **RRP** ex VAT

£653.39 £653.39 £653.39 £653.39





# Low cabinet with one door W 33 / D 29.7 / H 65cm

| Art. no.     | Product Description |
|--------------|---------------------|
| 501.272.00.1 | White               |
| 501.273.00.1 | Lava                |
| 501.274.00.1 | Hickory             |
| 501.275.00.1 | Light hickory       |



**RRP ex VAT** 

**RRP ex VAT** 

£273.50

£273.50

£273.50

£273.50

£243.12 £243.12 £243.12



# Medium cabinet with one door W 33 / D 29.7 / H 85cm

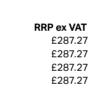
| Art. no.     | Product Description |
|--------------|---------------------|
| 501.276.00.1 | White               |
| 501.277.00.1 | Lava                |
| 501.278.00.1 | Hickory             |
| 501.279.00.1 | Light hickory       |





# 58.8cm mirror cabinet, two doors W 58.8 / D 17.5 / H 85cm

| Art. no.     | Product Description |
|--------------|---------------------|
| 501.264.00.1 | White               |
| 501.265.00.1 | Lava                |
| 501.266.00.1 | Hickory             |
| 501.267.00.1 | Light hickory       |





# 78.8cm mirror cabinet, two doors W 78.8 / D 17.5 / H 85cm

| Art. no.     | Product Description |
|--------------|---------------------|
| 501.268.00.1 | White               |
| 501.269.00.1 | Lava                |
| 501.270.00.1 | Hickory             |
| 501.271.00.1 | Light hickory       |

melamine



**RRP ex VAT** 

£347.74

£347.74

£347.74

£347.74

# GEBERIT SELNOVA SQUARE S BATHROOM FURNITURE COLOURS

melamine

| BODY / FRONT                |                   |                                 |                           | FEET / SKIRTING BOARDS |
|-----------------------------|-------------------|---------------------------------|---------------------------|------------------------|
|                             |                   |                                 | No.                       |                        |
| White, high<br>coated gloss | Lava, matt coated | Light Hickory,<br>wood-textured | Hickory,<br>wood-textured | Chrome                 |

# 55cm slim rim washbasin W 55 / D 48 / H 16.8cm

# Cabinet for 55cm washbasin

| Art. no.  | Product Desc |
|-----------|--------------|
| 869555000 | White        |
| 869556000 | Lava         |
| 869557000 | Elm          |
| 869558000 | Oak          |
|           |              |



# 60cm slim rim washbasin W 60 / D 48 / H 16.8cm

Art. no. 122260000

# Cabinet for 60cm washbasin W 58.8 / D 47.3 / H 58.5cm

| Art. no.  | Product Des |
|-----------|-------------|
| 869560000 | White       |
| 869561000 | Lava        |
| 869562000 | Elm         |
| 869563000 | Oak         |
|           |             |



# 80cm slim rim washbasin W 80 / D 48 / H 16.8cm

# Cabinet for 80cm washbasin W 78.8 / D 47.3 / H 58.5cm

| Product D |
|-----------|
| White     |
| Lava      |
| Elm       |
| Oak       |
|           |

| W 55 / D 48 / H  | 16.8cm   |   |
|--|--|---|
| Can be installe  | d with washbasin cabinet, visible overflow.                  |   |
| <b>Art. no.</b><br>122255000                                 | Product Description<br>Centred tap hole                      | <b>RRP ex VAT</b><br>£203.56                                      |
| <b>Cabinet for 55</b><br>W 53.8 / D 47.3                     |  |   |
| Wall mounted, I  | nandleless design, with concealed internal drawer. Delivered | pre assembled   |
| Art. no.<br>869555000<br>869556000<br>869557000<br>869558000 | Product Description<br>White<br>Lava<br>Elm<br>Oak           | RRP ex VAT<br>£414.75<br>£414.75<br>£414.75<br>£414.75<br>£414.75 |
|  |  |   |
| <b>60cm slim rim</b><br>W 60 / D 48 / H                      | 16.8cm   |   |
| Can be installe  | d with washbasin cabinet, visible overflow.                  |   |
| <b>Art. no.</b><br>122260000                                 | Product Description<br>Centred tap hole                      | <b>RRP ex VAT</b><br>£212.85                                      |
| <b>Cabinet for 60</b><br>W 58.8 / D 47.3                     |  |   |
| Wall mounted, I  | nandleless design, with concealed internal drawer. Delivered | pre assembled.  |
| Art. no.   | Product Description  | RRP ex VAT  |
| 869560000  | White  | £478.92   |
| 869561000<br>869562000                                       | Lava<br>Elm  | £478.92<br>£478.92  |
| 869563000  | Oak  | £478.92   |
|  |  |   |
| <b>80cm slim rim</b><br>W 80 / D 48 / H                      |  |   |
| Can be installe  | d with washbasin cabinet, visible overflow.                  |   |
| <b>Art. no.</b><br>122280000                                 | Product Description<br>Centred tap hole                      | <b>RRP ex VAT</b><br>£388.66                                      |
| <b>Cabinet for 80</b><br>W 78.8 / D 47.3                     | /H 58.5cm  |   |
| Wall mounted, I  | nandleless design, with concealed internal drawer. Delivered | pre assembled.  |

Description **RRP ex VAT** £546.59 £546.59 £546.59 £546.59





| 100cm slim rim washbasin                                   |                     |  |
|--|---------------------|--|
| W 100 / D 48 / H 16.8cm                                    |                     |  |
| Can be installed with washbasin cabinet, visible overflow. |                     |  |
| Art. no.   | Product Description |  |
| 122200000  | Centred tap hole    |  |





## Cabinet for 100cm washbasin W 98.8 / D 47.3 / H 58.5cm

Wall mounted, handleless design, with concealed internal drawer. Delivered pre assembled.

| Art. no.<br>869500000<br>869501000<br>869502000 | Product Description<br>White<br>Lava<br>Elm<br>Oak | RRP ex VAT<br>£638.91<br>£638.91<br>£638.91<br>£638.91 |  |
|---|--|--|--|
| 869503000                                       | Oak  | £638.91  |  |

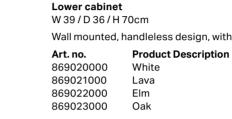




**RRP ex VAT** 

£801.99





Medium cabinet W 39 / D 36 / H 105cm

Tall cabinet

Upper cabinet W 39 / D 17.3 / H 70cm

# 130cm slim rim washbasin W 130 / D 48 / H 16.8cm

Can be installed with washbasin cabinet, visible overflow.

| Art. no.  | Product Description |  |
|-----------|---------------------|--|
| 122230000 | Centred tap hole    |  |



# Cabinet for 130cm double washbasin W 129 / D 47.3 / H 58.5cm

Wall mounted, handleless design, with concealed internal drawer. Delivered pre assembled.

| Art. no.  | Product Description | RRP ex VAT |
|-----------|---------------------|------------|
| 869530000 | White               | £766.33    |
| 869531000 | Lava                | £766.33    |
| 869532000 | Elm                 | £766.33    |
| 869533000 | Oak                 | £766.33    |
|           |                     |            |



# GEBERIT RENOVA PLAN BATHROOM FURNITURE COLOURS

**BODY / FRONT** 

86



White, high-gloss Lava, matt coated coated



Oak, foil-covered

| Wall mounted, handleless d<br>Delivered pre assembled |            |  |
|---|------------|--|
| Art. no.  | Product De |  |
| 869030000   | White      |  |
| 869031000   | Lava       |  |
| 869032000   | Elm        |  |
| 869033000   | Oak        |  |
|   |            |  |



| W 39 / D 36 / H 180cm    |           |  |
|--------------------------|-----------|--|
| Wall mounted, handleless |           |  |
| Art. no.                 | Product I |  |
| 86900000                 | White     |  |
| 869001000                | Lava      |  |
| 869002000                | Elm       |  |
| 869003000                | Oak       |  |

# Rectangular bath with feet Built in bath, with feet.

| Art. no.     | Product Desci |
|--------------|---------------|
| 554.310.01.1 | 140cm x 70cm  |
| 554.311.01.1 | 150cm x70cm   |
| 554.312.01.1 | 160cm x 70cm  |
| 554.313.01.1 | 160cm x 75cm  |
| 554.314.01.1 | 170cm x 70cm  |
| 554.315.01.1 | 170cm x 75cm  |
| 554.316.01.1 | 180cm x 80cm  |
|              |               |

Ar 55 55


| Wall mounted, | handleless design, with two integrated shelves. D | Delivered pre assembled. |
|---------------|---|--------------------------|
| Art. no.      | Product Description                               | RRP ex VAT               |
| 869010000     | White   | £382.91                  |
| 869011000     | Lava  | £382.91                  |
| 869012000     | Elm   | £382.91                  |
| 869013000     | Oak   | £382.91                  |
|               |   |                          |
|               |   |                          |



Wall mounted, handleless design, with two integrated shelves. Delivered pre assembled.



design with three shelves.



s design, with integrated shelves. Delivered pre assembled. Description

**RRP ex VAT** £717.86 £717.86 £717.86 £717.86



| cription | RRP ex VAT |
|----------|------------|
| m        | £382.70    |
| n        | £382.70    |
| m        | £382.70    |
| m        | £411.05    |
| m        | £382.70    |
| m        | £411.05    |
| m        | £453.58    |
|          |            |

| <b>Round lay-on basin</b><br>Dia 40cm  |   | <b>Rectangular lay-on basin</b><br>W 55 / D 40cm   |
|--|---|--|
| Art. no.Product Description500.768.01.2No tap hole without overflow  | <b>RRP ex VAT</b><br>£200.72            | Art. no.Product De500.779.01.2No tap hole  |
| Round lay-on basinDia 45cmArt. no.Product Description500.769.01.2One tap hole with overflow500.770.01.2One tap hole without overflow         | <b>RRP ex VAT</b><br>£200.72<br>£200.72 | Rectangular lay-on basinW 60 / D 45cmArt. no.Product De500.780.01.2One tap ho500.781.01.2One tap ho  |
| Oval lay-on basinW 55 / D 40cmArt. no.Product Description500.771.01.2No tap hole without overflow  | <b>RRP ex VAT</b><br>£217.44            | <b>75cm cabinet for lay-on wa</b><br>W 75 / D 51 / H 23.5cm<br>With integrated shelf surfac<br><b>Art. no. Product De</b><br>501.159.00.1 White<br>501.160.00.1 Lava<br>501.162.00.1 Hickory |
| Oval lay-on basinW 60 / D 45cmArt. no.Product Description500.772.01.2One tap hole with overflow500.773.01.2One tap hole without overflow     | <b>RRP ex VAT</b><br>£227.49<br>£227.49 | <b>90cm cabinet for lay-on wa</b><br>W 90 / D 51 / H 23.5cm<br>With integrated shelf surfac<br><b>Art. no. Product De</b><br>501.165.00.1 White<br>501.166.00.1 Lava                         |
| Elliptic lay-on basinW 55 / D 40cmArt. no.Product Description500.774.01.2No tap hole without overflow  | <b>RRP ex VAT</b><br>£224.14            | 501.168.00.1 Hickory<br><b>120cm cabinet for lay-on w</b><br>W 120 / D 51 / H 23.5cm<br>With integrated shelf surface<br><b>AArt. no. Product De</b>   |
| Elliptic lay-on basinW 50 / D 40cmArt. no.Product Description500.775.01.2One tap hole with overflow500.776.01.2One tap hole without overflow | <b>RRP ex VAT</b><br>£217.44<br>£217.44 | 501.171.00.1 White<br>501.172.00.1 Lava<br>501.174.00.1 Hickory  |
| Elliptic lay-on basinW 60 / D 45cmArt. no.Product Description500.777.01.2One tap hole with overflow500.778.01.2One tap hole without overflow | <b>RRP ex VAT</b><br>£234.18<br>£234.18 | 135cm cabinet for lay-on wayW 135 / D 51 / H 23.5cmWith integrated shelf surfaceArt. no.Product Des501.177.00.1White501.178.00.1Lava501.180.00.1Hickory                                      |

**Ict Description** p hole without overflow **RRP ex VAT** £230.83

| asin  |                    |
|---|--------------------|
| luct Description                              | RRP ex VAT         |
| tap hole with overflow                        | £240.86            |
| tap hole without overflow                     | £240.86            |
|   |                    |
| on washbasin, with one drawer                 |                    |
| surface and trap.                             |                    |
| uct Description                               | RRP ex VAT         |
| e   | £816.44            |
| 1   | £816.44            |
| ory   | £816.44            |
|   |                    |
| -on washbasin, with one drawer                |                    |
|   |                    |
| surface and trap.                             |                    |
| luct Description                              | RRP ex VAT         |
| e   | £910.18<br>£910.18 |
| ory   | £910.18            |
|   |                    |
| r-on washbasin, with two drawers<br>n         |                    |
| surface and trap.                             |                    |
| uct Description                               | RRP ex VAT         |
|   | £1,424.24          |
|   | £1,424.24          |
| bry   | £1,424.24          |
|   |                    |
| r <b>-on washbasin, with two drawers</b><br>n |                    |
| surface and trap.                             |                    |
| uct Description                               | RRP ex VAT         |
|   | £1 530 1 <i>1</i>  |

£1,539.14 £1,539.14 £1,539.14

# GEO PIVOT DOOR



120cm cabinet for lay-on washbasin, with three drawers W 120 / D 51 / H 55cm

With integrated shelf surface and trap.

Product Description Art. no. 501.183.00.1 White 501.184.00.1 Lava 501.186.00.1 Hickory






135cm cabinet for lay-on washbasin, with three drawers W 135 / D 51 / H 55cm With integrated shelf surface and trap.

Art. no. Product Description 501.189.00.1 White 501.190.00.1 Lava 501.192.00.1 Hickory





Square drawer insert low W 18 / D 37.3 / H 5.7cm H-partition suitable for Variform units. Art. no. 501.156.00.1

**RRP ex VAT** £60.48



# Square drawer insert high W 18 / D 37.3 / H 14.3cm H-partition suitable for Variform units. Art. no.

GEBERIT VARIFORM FURNITURE COLORS



coated wood-textured melamine

501.157.00.1

# GEO SLIDING DOOR



## Art. no. Product Description

| 560.133.00.2 | 1000mm Slic |
|--------------|-------------|
| 560.143.00.2 | 1100mm Slid |
| 560.153.00.2 | 1200mm Slid |
| 560.163.00.2 | 1400mm Slic |
| 560.173.00.2 | 1500mm Slic |
| 560.183.00.2 | 1600mm Slic |
| 560.193.00.2 | 1700mm Slid |
|              |             |

SLIDING DOOR 6MM THICK

## SLIDING DOOR 8MM THICK

| Art. no.     | Pr |
|--------------|----|
| 560.154.00.2 | 12 |
| 560.164.00.2 | 14 |
| 560.174.00.2 | 15 |

Art. no.

560.105.00.2

560.115.00.2

560.125.00.2

# GEO QUADRANT

Art. no. 560.111.00.2 560.121.00.2

Product Description **GEO Shower Enclosure GEO Shower Enclosure** Quadrant 900mm 6mm

# **RRP ex VAT** £66.53

# GEO CORNER ENTRY



560.122.00.2

Entry 800mm 6mm



# Art. no.

560.112.00.2



90

**Product Description** 760mm Pivot Door, LH or RH 800mm Pivot Door, LH or RH 900mm Pivot Door, LH or RH

# **RRP** ex VAT

£257.24 £272.81 £296.49

iding Door, LH or RH ding Door, LH or RH

# roduct Description

200m Sliding Door, LH or RH 400mm Sliding Door, LH or RH 500mm Sliding Door, LH or RH

Quadrant R550 800mm 6mm

# **RRP ex VAT**

£345.99 £364.54 £383.02 £401.53 £426.20 £450.90 £475.57

# **RRP ex VAT**

£558.26 £567.77 £577.16

# **RRP ex VAT** £420.30

£443.98

Product Description GEO Shower Enclosure Corner GEO Shower Enclosure Corner Entry 900mm 6mm

# **RRP ex VAT** £496.18

£506.51

# GEO BI FOLD DOOR



| Art. no.     | Product Description    |
|--------------|------------------------|
| 560.106.00.2 | Geo 760mm Bifold Door, |
|              | LH or RH, 6mm glass    |
| 560.116.00.2 | Geo 800mm Bifold Door, |
|              | LH or RH, 6mm glass    |
| 560.126.00.2 | Geo 900mm Bifold Door, |
|              | LH or RH, 6mm glass    |

| <b>RRP ex VAT</b><br>£336.60 |  |
|------------------------------|--|
| £347.83                      |  |
| £359.04                      |  |



40cm mirror with functional side lighting W 40 / D 4.2 / H 65cm Mechanical switch, LED lighting. Art. no. 500.580.00.1

# GEO WALK IN FLAT PANEL



| Art. no.     | Product Description           | RRP ex VAT |
|--------------|-------------------------------|------------|
| 560.119.00.2 | Geo 800mm Walk in Flat Panel  | £304.16    |
|              | 8mm glass                     |            |
| 560.129.00.2 | Geo 900mm Walk in Flat Panel  | £332.12    |
|              | 8mm glass                     |            |
| 560.139.00.2 | Geo 1000mm Walk in Flat Panel | £365.88    |
|              | 8mm glass                     |            |
| 560.149.00.2 | Geo 1100mm Walk in Flat Panel | £375.63    |
|              | 8mm glass                     |            |
| 560.159.00.2 | Geo 1200mm Walk in Flat Panel | £385.39    |
|              | 8mm glass                     |            |
| 560.169.00.2 | Geo 1400mm Walk in Flat Panel | £395.15    |
|              | 8mm glass                     |            |
|              |                               |            |

# **GEO SIDE PANELS**



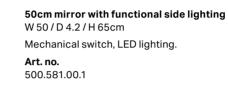
| Art. no.     | Product Descri |
|--------------|----------------|
| 560.107.00.2 | 760mm Side Pa  |
| 560.117.00.2 | 800mm Side Pa  |
| 560.127.00.2 | 900mm Side Pa  |
|              |                |

Art. no.

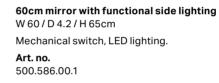
| Product Description          |  |
|------------------------------|--|
| 760mm Side Panel, LH or RH   |  |
| 800mm Side Panel, LH or RH   |  |
| 900mm Side Panel, LH or RH 1 |  |

| RRP ex VAT |  |
|------------|--|
| £189.12    |  |
| £195.70    |  |
| £201.76    |  |











70cm mirror with functional side lighting W 70 / D 4.2 / H 65cm Mechanical switch, LED lighting. Art. no. 500.587.00.1



80cm mirror with functional side lighting W 80 / D 4.2 / H 65cm Mechanical switch, LED lighting. Art. no. 500.588.00.1

# GEO BATH SCREEN



Product Description 560.118.00.2 1500mm x 800mm Single Panel Bath Screen, LH or RH

**RRP ex VAT** £180.01

ADDITIONAL PRODUCT 560.199.00.1 Geo extension profile 25mm

for extra adjustment

**RRP** ex VAT £279.18

**RRP ex VAT** £292.43

**RRP** ex VAT £309.57

**RRP ex VAT** £322.29

**RRP ex VAT** £338.94

| <b>90cm mirror with functional side lighting</b><br>W 90 / D 4.2 / H 65cm<br>Mechanical switch, LED lighting.<br><b>Art. no.</b><br>500.589.00.1                                | <b>RRP ex VAT</b><br>£350.85 | <b>75cm Option Plus illuminated n</b><br>W 75 / D 3.5 / H 70cm<br>With direct and indirect lighting,<br><b>Art. no.</b><br>501.072.00.1                                    |
|---|------------------------------|--|
| <b>100cm mirror with functional lighting from the top</b><br>W 100 / D 4.2 / H 65cm<br>Mechanical switch, LED lighting.<br><b>Art. no.</b><br>500.584.00.1                      | <b>RRP ex VAT</b><br>£384.18 | <b>90cm Option Plus illuminated n</b><br>W 90 / D 3.5 / H 70cm<br>With direct and indirect lighting,<br><b>Art. no.</b><br>501.073.00.1                                    |
| <b>120cm mirror with functional lighting from the top</b><br>W 120 / D 4.2 / H 65cm<br>Mechanical switch, LED lighting.<br><b>Art. no.</b><br>500.585.00.1                      | <b>RRP ex VAT</b><br>£411.98 | <b>120cm Option Plus illuminated</b><br>W 120 / D 3.5 / H 70cm<br>With direct and indirect lighting,<br><b>Art. no.</b><br>501.074.00.1                                    |
| <b>40cm Option Plus illuminated mirror</b><br>W 40 / D 3.5 / H 70cm<br>With direct and indirect lighting, dimmable<br>and antimist function.<br><b>Art. no.</b><br>501.070.00.1 | <b>RRP ex VAT</b><br>£729.35 |  |
| 60cm Option Plus illuminated mirror<br>W 60 / D 3.5 / H 70cm<br>With direct and indirect lighting, dimmable<br>and antimist function.<br>Art. no.                               | RRP ex VAT                   | 60cm mirror cabinet with funct<br>two doors<br>W 60 / D 15 / H 70cm<br>LED lighting, indirect lighting, to<br>bottom light, power socket, mirr<br>Art. no.<br>500.590.P5.1 |

£759.75

501.071.00.1

# ed mirror

ing, dimmable and antimist function.

**RRP ex VAT** £820.52

# ed mirror

ing, dimmable and antimist function.

**RRP ex VAT** £881.31

ted mirror

ing, dimmable and antimist function.

**RRP ex VAT** £1,002.87

inctional and ambient lighting,

g, touch sensor switch for the upper light, touch sensor switch for the mirrored body, doors mirrored on both sides, movable shelves.

**RRP ex VAT** £595.72



## 90cm mirror cabinet with functional and ambient lighting, two doors

# W 90 / D 15 / H 70cm

LED lighting, indirect lighting, touch sensor switch for the upper light, touch sensor switch for the bottom light, power socket, mirrored body, doors mirrored on both sides, movable shelves.

| Art. no.     | RRP ex VAT |
|--------------|------------|
| 500.591.P5.1 | £675.27    |





Complete wall-hung solution.

| Art. no.     | Product Desc   |
|--------------|----------------|
| 146.290.11.1 | White alpine   |
| 146.290.SI.1 | White glass    |
| 146.290.SJ.1 | Black glass    |
| 146.290.FW.1 | Stainless stee |
|              |                |



Geberit AquaClean Tuma Classic W 36 / D 55.3 / H 44.6cm Complete wall-hung solution.

Art. no. **Product Description** 146.090.11.1 White alpine



# Option plus 60cm mirror cabinet with functional and ambient lighting, two doors W 60 / D 17.2 / H 70cm

LED lighting, indirect lighting, touch sensor switch for the upper light, touch sensor switch for the bottom light, power socket, USB port, mirrored body, mirrored back side, doors mirrored on both sides, movable shelves. The Option Plus mirror cabinets also include a magnetic accessory holder.

Art. no. 500.595.P5.1 **RRP** ex VAT £770.60




# Option plus 90cm mirror cabinet with functional and ambient lighting, three doors W 90 / D 17.2 / H 70cm

LED lighting, indirect lighting, touch sensor switch for the upper light, touch sensor switch for the bottom light, power socket, USB port, mirrored body, mirrored back side, doors mirrored on both sides, movable shelves. The Option Plus mirror cabinets also include a magnetic accessory holder.

Art. no. 500.596.P5.1 RRP ex VAT £929.39



Art. no. Product Description 146.320.11.1 White alpine





Geberit AquaClean Tuma Comfort floorstanding W 36 / D 56 / H 43cm Complete solution.

Art. no. Product Description 146.310.11.1 White alpine 146.310.SI.1 White glass 146.310.SJ.1 Black glass 146.310.FW.1 Stainless steel brushed




# Option plus 120cm mirror cabinet with functional and ambient lighting, three doors W 120 / D 17.2 / H 70cm

LED lighting, indirect lighting, touch sensor switch for the upper light, touch sensor switch for the bottom light, power socket, USB port, mirrored body, mirrored back side, doors mirrored on both sides, movable shelves. The Option Plus mirror cabinets also include a magnetic accessory holder.

Art. no. 500.597.P5.1 **RRP** ex VAT £1,088.34

# COLOURS GEBERIT AQUACLEAN TUMA, DESIGN COVERS



# cription **RRP ex VAT** £2,560.30 £2,599.71 £2.599.71 el brushed £2,625.96 Design cover **RRP** ex VAT £1,606.65 **RRP ex VAT** £1,813.18 **RRP ex VAT** £2,766.83 £2,805.68 £2,805.68 £2,831.93 Design cover



brushed

# ENHANCEMENT SOLUTIONS



## Geberit AquaClean Tuma Comfort W 36 / D 52.3 / H 10.6cm

Enhancement solution.

| Art. no.     | Product Description     |
|--------------|-------------------------|
| 146.278.11.1 | White alpine            |
| 146.278.SI.1 | White glass             |
| 146.278.SJ.1 | Black glass             |
| 146.278.FW.1 | Stainless steel brushed |

# **RRP** ex VAT £2,166.41 £2,205.81 £2,205.81 £2,232.07

Design cover



100 C

\_

RECTANGULAR





# Geberit AquaClean Tuma Classic W 36 / D 52.3 / H 10.6cm Enhancement solution. Art. no.

Product Description 146.078.11.1 White alpine






Geberit Sigma30 W 24.6 / D 1.2 / H 16.4cm Art. no. Prod 115.893.KJ.1 Anti-115.893.KX.1 Anti-115.893.KY.1 Anti-115.893.JT.1 Antigloss 115.893.14.1 Anti-/ glos



Geberit AquaClean 4000 W 40 / D 50.5 / H 15.5cm Enhancement solution for your introduction to the world of shower toilets.

Product Description White alpine







Geberit AquaClean 4000 toilet enhancement solution with toilet ceramic W 40 / D 52 / H 48.5cm Enhancement solution and ceramic pan.

Art. no. Product Description 146.138.11.1 White alpine





115.788.SQ.2 Umbe 115.788.SD.2 115.788.00.2 115.788.JM.2 115.788.JX.2 115.788.JV.2



Geberit Sigma60 W 21.4 / D 2.4 - 5 / H 13 Art. no. Produ 115.640.SI.1 White 115.640.SQ.1 Umbe 115.640.SJ.1 Black 115.640.GH.1 Chro



# Geberit Sigma30

98

# W 24.6 / D 1.2 / H 16.4cm

| luct Description                        | RRP ex VAT |
|---|------------|
| e / gloss chrome / white                | £90.00     |
| e / gold-plated / white                 | £102.85    |
| e / matt chrome / matt chrome           | £102.85    |
| s chrome / matt chrome / gloss chrome   | £115.71    |
| chrome / gloss chrome / matt chrome     | £115.71    |
| k / gloss chrome / black                | £102.85    |
| -fingerprint coating / matt chrome /    | £99.23     |
| s chrome / matt chrome                  |            |
| -fingerprint coating / matt white /     | £99.23     |
| s chrome / matt white                   |            |
| -fingerprint coating / matt black /     | £99.23     |
| s chrome / matt black                   |            |
| e / matt white                          | £110.25    |
| -fingerprint coating matt white / white | £152.25    |
| k /matt black                           | £110.25    |
| -fingerprint coating matt black / black | £152.25    |
|   |            |

| duct Description                      | RRP ex VAT |
|---------------------------------------|------------|
| -tamper white / gloss chrome          | £167.14    |
| -tamper chrome brushed / gloss chrome | £192.85    |
| -tamper gloss chrome / chrome brushed | £192.85    |
| -fingerprint coating / matt white /   | £165.38    |
| s chrome/matt white                   |            |
| -fingerprint coating / matt black     | £165.38    |
| ss chrome / matt black                |            |
|                                       |            |

| - 1.307 H 10.4CIII              |            |
|---------------------------------|------------|
| Product Description             | RRP ex VAT |
| White alpine                    | £210.69    |
| Jet black RAL 9005              | £210.69    |
| Gloss chrome-plated             | £346.12    |
| Brushed chrome                  | £346.12    |
| Sand glass                      | £261.63    |
| Umber                           | £261.63    |
| Smoked glass reflective         | £261.63    |
| Customisation                   | £206.06    |
| Mustang slate                   | £346.12    |
| Black walnut / chrome plated    | £497.99    |
| Concrete effect / chrome plated | £346.12    |
|                                 |            |

| 3.2cm            |            |  |
|------------------|------------|--|
| duct Description | RRP ex VAT |  |
| te glass         | £449.99    |  |
| per glass        | £449.99    |  |
| k glass          | £449.99    |  |
| ome brushed      | £449.99    |  |
|                  |            |  |

| ÷                       |
|-------------------------|
| 15.8cm                  |
| n cistern.              |
| Product Description     |
| White glass             |
| Umber glass             |
| Black glass             |
| Customisation           |
| Stainless steel brushed |
|                         |

# **RRP ex VAT**

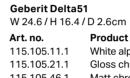
£373.74 £373.74 £373.74 £324.14 £410.96

# RECTANGULAR



| <b>Geberit Delta50</b><br>W 24.6 / H 16.4 / D 2.4 |      |  |
|---|------|--|
| Art. no.  | Pro  |  |
| 115.135.11.1                                      | Whi  |  |
| 115.135.21.1                                      | Glos |  |
| 115.135.46.1                                      | Mat  |  |





| 115.105.11.1<br>115.105.21.1 |
|------------------------------|
| 115.105.46.1                 |
|                              |

| Geberit Sigr<br>W 24.6 / D 1.3 |                                      |            |
|--------------------------------|--------------------------------------|------------|
| Art. no.                       | Product Description                  | RRP ex VAT |
| 115.770.11.5                   | White alpine                         | £57.51     |
| 115.770.DW.                    | 5 Jet black RAL 9005                 | £70.06     |
| 115.770.21.5                   | Gloss chrome                         | £65.04     |
| 115.770.46.5                   | Matt chrome                          | £65.04     |
| 115.770.KA.                    | 5 Gloss chrome / matt chrome         | £81.90     |
| 115.770.DT.5                   | Fine brass galvanised                | £268.50    |
| 115.770.LA.5                   | White/ yellow / green                | £105.44    |
| 115.770.LB.5                   | White / blue / red                   | £105.44    |
| 115.770.JQ.5                   | Anti-fingerprint coating matt chrome | £81.90     |



# Geberit Sigma10

| Ceberre origina  |  |            |
|------------------|--|------------|
| W 24.6 / D 1.4 / | H 16.4cm   |            |
| Art. no.         | Product Description  | RRP ex VAT |
| 115.758.KJ.5     | White / gloss chrome / white   | £78.06     |
| 115.758.KK.5     | White / gold-plated / white  | £96.50     |
| 115.758.KL.5     | White / matt chrome / matt chrome  | £96.50     |
| 115.758.KH.5     | Gloss chrome / matt chrome / gloss chrome  | £106.19    |
| 115.758.KN.5     | Matt chrome / gloss chrome / matt chrome   | £106.19    |
| 115.758.KM.5     | Black / gloss chrome / black   | £96.50     |
| 115.758.SN.5     | Stainless steel brushed / polished / brushed   | £158.35    |
| 115.758.JT.5     | Anti-fingerprint coating / matt white/<br>gloss chrome/matt white                      | £159.86    |
| 115.758.14.5     | Anti-fingerprint coating / matt black /<br>gloss chrome/matt black                     | £159.86    |
| 115.787.SN.5     | Anti-fingerprint coating & anti-vandal<br>stainless steel brushed / polished / brushed | £199.67    |
| 115.758.JQ.5     | Anti-fingerprint coating matt chrome   | £106.18    |
|                  |  |            |

|  |   | - |
|--|---|---|
|  |   |   |
|  |   |   |
|  |   |   |
|  | 1 |   |

















# Geberit Kappa50 W 21.1 / D 1.5 / H 14.2cm

Geberit Sigma70

Art. no.

115.627.SI.1

115.627.SJ.1

115.627.SQ.1

115.627.00.1

115.627.FW.1

Geberit Omega30 W 21.2 / D 1 / H 14.2cm

Art. no.

115.080.KJ.1

115.080.KK.1

115.080.KL.1

115.080.KH.1

115.080.KN.1

115.080.KM.1 115.080.JQ.1

Geberit Omega60 W 18.4 / D 2.4 - 9 / H 11.4cm

Art. no.

115.081.SI.1

115.081.SQ.1

115.081.SJ.1

115.081.GH.1

Geberit Omega70 W 11.2 / D 0.9 / H 5cm

Art. no.

115.089.SI.1

115.089.SJ.1

115.089.SQ.1

115.089.FW.1

W 24 / D 1.1 / H 15.8cm For Sigma 8cm cistern.

Product Description

Stainless steel brushed

Product Description

White / gloss chrome / white

White / matt chrome / matt chrome

Anti-fingerprint coating matt chrome /

Gloss chrome / matt chrome / gloss chrome

Matt chrome / gloss chrome / matt chrome

White / gold-plated / white

Black / gloss chrome / black

gloss chrome / matt chrome

Product Description

White glass

Umber glass

Black glass

For furniture. Solid wall version also available.

White glass

Black glass

Umber glass

Product Description

Brushed stainless steel

Chrome brushed

White glass

Black glass

Umber glass

Customisation

| Art. no.     | Product Description     | RRP ex VAT |
|--------------|-------------------------|------------|
| 115.260.11.1 | White alpine            | £134.87    |
| 115.260.21.1 | Gloss chrome            | £134.87    |
| 115.260.46.1 | Matt chrome             | £134.87    |
| 115.258.00.1 | Brushed stainless steel | £134.87    |

# **RRP ex VAT** £98.35 £108.18

£108.18

£118.03

**RRP ex VAT** 

£458.99

£458.99

£458.99

£458.99

**RRP ex VAT** 

£392.11

£392.11

£392.11

£458.99

**RRP ex VAT** 

£373.74

£373.74

£373.74

£324.14

£410.96

| £118.03 |  |  |
|---------|--|--|
| £108.18 |  |  |
| £147.53 |  |  |
|         |  |  |
|         |  |  |
|         |  |  |
|         |  |  |
|         |  |  |
|         |  |  |

|  |  | ( |
|--|--|---|
|  |  |   |
|  |  |   |

# ROUND



| ALC: NO.     |
|--------------|
| 115.770.11.5 |
| 115.770.DW.5 |
| 115.770.21.5 |
| 115.770.46.5 |



# 

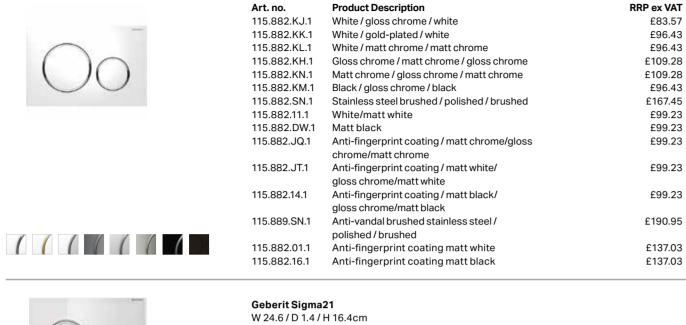
.5cm oduct Description nite alpine oss chrome-plated att chrome-plated

# **RRP ex VAT** £43.35 £59.46 £59.46

Product Description White alpine Gloss chrome-plated Matt chrome-plated

**RRP** ex VAT £55.57 £81.04 £81.04

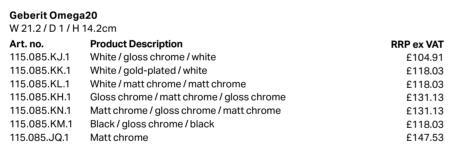
| 1 | $\sim$ |     |            |  |
|---|--------|-----|------------|--|
| ( |        | )(  | $\bigcirc$ |  |
|   | -      | ~ ` |            |  |



Geberit Sigma20

W 24.6 / D 1.2 / H 16.4cm







| <b>Geberit Kappa20</b><br>W 21.3 / D 1.6 / H 14.2cm |                     |            |  |
|---|---------------------|------------|--|
| Art. no.  | Product Description | RRP ex VAT |  |
| 115.228.11.1  | White alpine        | £50.62     |  |
| 115.228.21.1  | Gloss chrome        | £62.34     |  |
| 115.228.46.1  | Matt chrome         | £62.34     |  |



| <b>Geberit Kappa21</b><br>W 21.2 / D 1 / H 14.2cm |   |  |
|---|---|--|
| Art. no.  | Product Description                       |  |
| 115.240.KH.1                                      | Gloss chrome / matt chrome / gloss chrome |  |
| 115.240.KJ.1                                      | White/ gloss chrome                       |  |
| 115.240.KK.1                                      | White/gold-plated                         |  |
| 115.240.KL.1                                      | White/matt chrome                         |  |
| 115.240.KM.1                                      | Black/ gloss chrome                       |  |
|   |   |  |

# ROUND

)







# W 24.6 / H 16.4 / D 3cm Stop and go flush, screwable. Art. no. 115.101.00.1



| $\sim$ |   | $\sim$ |  |
|--------|---|--------|--|
| )      | Y | )      |  |



| eberit Delta    | 21       |
|-----------------|----------|
| / 24.6 / H 16.4 | / D 3.10 |
| rt. no.         | Prod     |
| 15.125.11.1     | White    |
| 15.125.21.1     | Gloss    |
|                 |          |

| ) |  |  |
|---|--|--|

|   | 115.240.KK.1 | White/gold-plated        |
|---|--------------|--------------------------|
|   | 115.240.KL.1 | White/matt chrome        |
|   | 115.240.KM.1 | Black/ gloss chrome      |
| ( | 115.240.KN.1 | Matt chrome/gloss chrome |

102

| t Kappa | 21  |            |
|---------|---|------------|
| /D1/H   | 14.2cm                                    |            |
|         | Product Description                       | RRP ex VAT |
| 0.KH.1  | Gloss chrome / matt chrome / gloss chrome | £109.98    |
| 0.KJ.1  | White/ gloss chrome                       | £86.82     |
| 0.KK.1  | White/gold-plated                         | £103.03    |
| 0.KL.1  | White/matt chrome                         | £103.03    |
| 0.KM.1  | Black/ gloss chrome                       | £103.03    |
|         |   |            |

£109.98

| - | <b>Geberit Delta2</b><br>W 24.6 / H 16.4 |     |
|---|--|-----|
| Α | rt. no.                                  | Pro |
| 1 | 15.125.11.1                              | Wh  |
| 1 | 15.125.21.1                              | Glo |
|   |  |     |

115.100.46.1

# Product Description Gloss chrome

**RRP** ex VAT £60.97

Product Description Stainless steel

**RRP** ex VAT £71.78

Product Description White alpine Gloss chrome-plated Matt chrome-plated

**RRP ex VAT** £30.96 £45.06 £45.06

lcm duct Description te alpine ss chrome-plated 115.125.46.1 Matt chrome-plated

**RRP ex VAT** £43.35 £59.46 £59.46

# FLUSH BUTTONS Ge w For Art 116 116 116 For 116 116 116 116 Ge WS For Art 116.04 116.04 116.04 Sigm W 9.4 Art. n 116.04 116.04 116.04 Sig W 9. Art. 116.0 116.0 116.0 Geb W 1







104

| eberit remote flush button Type01<br>/ 10 / D 0.6 / H 10cm<br>or furniture. |  |            |  |  |
|---|--|------------|--|--|
| rt. no.   | Product Description                                  | RRP ex VAT |  |  |
| 16.050.11.1   | White  | £69.32     |  |  |
| 16.050.21.1   | Gloss chrome   | £81.93     |  |  |
| 16.050.46.1   | Matt chrome  | £81.93     |  |  |
| or solid wall   |  |            |  |  |
| 16.042.11.1   | White alpine   | £69.32     |  |  |
| 16.042.21.1   | Gloss chrome-plated                                  | £81.93     |  |  |
| 16.042.46.1   | Matt chrome-plated                                   | £81.93     |  |  |
| 16.044.11.1   | Protruding design, white alpine                      | £71.41     |  |  |
| eberit remo<br>/ 9.4 / D 7.3 / H<br>or furniture.                           | <b>te flush button Type01 Single flush</b><br>19.4cm |            |  |  |
|   |  |            |  |  |
| rt. no.   | Product Description                                  | RRP ex VAT |  |  |
| 10010111  |  | CC 2 2 2   |  |  |

| 10.                         | Product Description | RRP ex VAI |
|-----------------------------|---------------------|------------|
| 040.11.1                    | White alpine        | £63.02     |
| 040.21.1                    | Gloss chrome-plated | £75.63     |
| 040.46.1 Matt chrome-plated |                     | £75.63     |
| na 8cm Si                   | ngle flush          |            |
| 4 / D 7.3 / I               | 19.4cm              |            |
| no.                         | Product Description | RRP ex VAT |
| 041.11.1                    | White alpine        | £63.02     |
| 041.21.1                    | Gloss chrome-plated | £75.63     |
| 041.46.1                    | Matt chrome-plated  | £75.63     |

| <b>gma 8cm du</b><br>9.4 / D 7.3 / I |                     |            |
|--------------------------------------|---------------------|------------|
| t. no.                               | Product Description | RRP ex VAT |
| 6.043.11.1                           | White alpine        | £69.32     |
| 6.043.21.1                           | Gloss chrome-plated | £81.93     |
| 6.043.46.1                           | Matt chrome-plated  | £81.93     |

| <b>Geberit remote flush button Type10 Dual flush</b><br>W 10 / D 0.6 / H 10cm<br>For furniture. |                            |            |  |
|---|----------------------------|------------|--|
| Art. no.  | Product Description        | RRP ex VAT |  |
| 116.056.KH.1  | Gloss chrome / matt chrome | £103.87    |  |
| 116.056.KJ.1  | White / gloss chrome       | £97.38     |  |
| 116.056.KK.1  | White / gold               | £149.30    |  |
| 116.056.KM.1  | Black / gloss chrome       | £103.87    |  |
| 116.056.KN.1  | Matt chrome / gloss chrome | £103.87    |  |

# Geberit remote flush button Type10 W 10 / D 0.6 / H 10cm

For furniture.

| For furniture. |                                    |            |
|----------------|------------------------------------|------------|
| Art. no.       | Product Description                | RRP ex VAT |
| 116.057.KJ.1   | White / gloss chrome               | £97.38     |
| 116.057.KK.1   | White / gold                       | £149.30    |
| 116.057.KH.1   | Gloss chrome / matt chrome         | £103.87    |
| 116.057.KN.1   | Matt chrome / gloss chrome         | £103.87    |
| 116.057.KM.1   | Black / gloss chrome               | £103.87    |
| 116.057.SN.1   | Brushed stainless steel / polished | £239.47    |
| For solid wall |                                    |            |
| 116.055.KH.1   | Gloss chrome / matt chrome         | £103.87    |
| 116.055.KJ.1   | White                              | £97.38     |
| 116.055.KK.1   | White / gold                       | £149.30    |
| 116.055.KM.1   | Matt black / chrome-plated         | £103.87    |
| 116.055.KN.1   | Brushed stainless steel            | £103.87    |
|                |                                    |            |

# REMOTE



| W 12.9 / D 7.4 / H 8cm<br>Battery powered version also available. |   |  |  |
|---|---|--|--|
| Product Description   | RRP ex VAT  |  |  |
| Brushed chrome  | £200.38   |  |  |
| Bright chrome-plated  | £100.70   |  |  |
| White high gloss  | £100.70   |  |  |
| Black high gloss  | £100.70   |  |  |
| Protruding design, gloss chrome-plated                            | £113.79   |  |  |
| For Sigma 8cm cistern.  |   |  |  |
| Product Description   | RRP ex VAT  |  |  |
| Brushed chrome  | £200.38   |  |  |
| Bright chrome plated  | £100.70   |  |  |
| White high gloss  | £100.70   |  |  |
| Black high gloss  | £100.70   |  |  |
| Protruding design, gloss chrome-plated                            | £113.79   |  |  |
|   | ed version also available.  Product Description Brushed chrome Bright chrome-plated White high gloss Black high gloss Protruding design, gloss chrome-plated For Sigma 8cm cistern.  Product Description Brushed chrome Bright chrome plated White high gloss Black high gloss Black high gloss |  |  |



# TOUCHLESS

# 

# Geberit Sigma10 touc W 26.4 / D 1.4 / H 16.4c Battery powered version

| Art. no.     | Produ   |
|--------------|---------|
| 115.907.KJ.1 | White   |
| 115.907.KK.1 | White   |
| 115.907.KL.1 | White   |
| 115.907.KN.1 | Matt c  |
| 115.907.KH.1 | Gloss   |
| 115.907.KM.1 | Black   |
| 115.907.SN.1 | Stainle |
|              |         |

# Geberit Sigma80

W 24.7 / D 1 / H 16.4cm For Sigma 12cm cister Art. no. Produ 116.090.SM.1 Glass 116.090.SG.1 Black glass



. .

# Geberit Sigma80 W 24.7 / D 1 / H 16.4cm For Sigma 8cm cistern.

Art. no. 116.092.SM.1 116.092.SG.1

# Geberit Remote square flush controls

| chless                        |
|-------------------------------|
| cm                            |
| ion also available.           |
| uct Description               |
| e / gloss chrome              |
| e / gold-plated               |
| e / matt chrome               |
| chrome / gloss chrome         |
| s chrome / matt chrome        |
| / gloss chrome                |
| less steel brushed / polished |
|                               |
|                               |

| n               |  |
|-----------------|--|
| rn.             |  |
| uct Description |  |
| s reflective    |  |
| kalass          |  |

| LJJU./J |
|---------|
| £564.53 |
| £564.53 |
| £550.79 |
| £619.63 |
|         |
|         |
|         |

**RRP ex VAT** 

£537.00

£550.79

£550.79

**RRP** ex VAT £1,100.88 £1,100.88

Product Description Glass reflective Black glass

**RRP ex VAT** £1,100.88 £1,100.88

# GEBERIT FLUSH PLATES

# ACCESSORIES

# Odour extraction and insert for DuoFresh stick



Insert for Geberit DuoFresh stick

|  | Product Description   | RRP ex VA  |
|--|---|--|
| Art. no.<br>115.050.21.1   | Gloss chrome-plated   | £341.78  |
| 115.050.BZ.1   | Anthracite grey RAL 7016  | £336.2   |
|  | esh module with manual activation and insert for<br>esh stick, for Sigma concealed cistern 12cm   |  |
| Art. no.   | Product Description   | RRP ex VA  |
| 115.051.21.1   | Gloss chrome-plated   | £275.63  |
| 115.051.BZ.1   | Anthracite grey RAL 7016  | £270.1   |
|  | esh module with automatic activation and insert for<br>esh stick, for Sigma concealed cistern 8cm   |  |
| Art. no.   | Product Description   | RRP ex VA  |
| 115.052.21.1   | Gloss chrome-plated   | £341.7   |
| 115.052.BZ.1   | Anthracite grey RAL 7016  | £336.2   |
|  | esh module with manual activation and insert for<br>esh stick, for Sigma concealed cistern 8cm  |  |
| Art. no.   | Product Description   | RRP ex VA  |
| 115.053.21.1<br>115.053.BZ.1   | Gloss chrome-plated<br>Anthracite grey RAL 7016   | £275.6<br>£270.1                                 |
|  |   |  |
| cistern 12 cm  | erit DuoFresh stick, for Sigma concealed  |  |
| Art. no.   | Product Description   | RRP ex VA  |
| 115.062.21.1   | Gloss chrome-plated   | £66.1<br>£60.6                                   |
| 115.062.BZ.1   | Anthracite grey RAL 7016  | 200.04   |
|  |   |  |
|  | erit DuoFresh stick, for Sigma concealed  |  |
| Insert for Geb<br>cistern 8 cm<br>Art. no.   | erit DuoFresh stick, for Sigma concealed<br>Product Description   | RRP ex VA  |
| <b>cistern 8 cm</b><br><b>Art. no.</b><br>115.063.21.1   | Product Description<br>Gloss chrome-plated  | £66.1  |
| cistern 8 cm<br>Art. no.   | Product Description   | £66.1  |
| <b>cistern 8 cm</b><br><b>Art. no.</b><br>115.063.21.1   | <b>Product Description</b><br>Gloss chrome-plated<br>Anthracite grey RAL 7016   | £66.1  |
| cistern 8 cm<br>Art. no.<br>115.063.21.1<br>115.063.BZ.1<br>Geberit DuoFr<br>Art. no.  | <b>Product Description</b><br>Gloss chrome-plated<br>Anthracite grey RAL 7016   | RRP ex VA<br>£66.1<br>£60.6<br>RRP ex VA         |
| cistern 8 cm<br>Art. no.<br>115.063.21.1<br>115.063.BZ.1<br>Geberit DuoFr<br>Art. no.<br>244.186.00.1  | Product Description<br>Gloss chrome-plated<br>Anthracite grey RAL 7016<br>resh stick  | £66.1<br>£60.6                                   |
| cistern 8 cm<br>Art. no.<br>115.063.21.1<br>115.063.BZ.1<br>Geberit DuoFr<br>Art. no.<br>244.186.00.1<br>Power supply  | <b>Product Description</b><br>Gloss chrome-plated<br>Anthracite grey RAL 7016   | £66.1<br>£60.6<br><b>RRP ex VA</b>               |
| cistern 8 cm<br>Art. no.<br>115.063.21.1<br>115.063.BZ.1<br>Geberit DuoFr<br>Art. no.<br>244.186.00.1<br>Power supply<br>for Geberit Du<br>Art. no.                                    | Product Description<br>Gloss chrome-plated<br>Anthracite grey RAL 7016<br>resh stick<br>unit 230 V / 12 V / 50 Hz,  | £66.1<br>£60.6<br><b>RRP ex VA</b>               |
| cistern 8 cm<br>Art. no.<br>115.063.21.1<br>115.063.BZ.1<br>Geberit DuoFr<br>Art. no.<br>244.186.00.1<br>Power supply  | Product Description<br>Gloss chrome-plated<br>Anthracite grey RAL 7016<br>resh stick<br>unit 230 V / 12 V / 50 Hz,  | £66.1<br>£60.6<br>RRP ex VA<br>£5.1<br>RRP ex VA |
| cistern 8 cm<br>Art. no.<br>115.063.21.1<br>115.063.BZ.1<br>Geberit DuoFr<br>Art. no.<br>244.186.00.1<br>Power supply<br>for Geberit Du<br>Art. no.<br>243.971.00.1<br>Installation se | Product Description<br>Gloss chrome-plated<br>Anthracite grey RAL 7016<br>resh stick<br>unit 230 V / 12 V / 50 Hz,  | £66.1<br>£60.6<br>RRP ex VA<br>£5.1<br>RRP ex VA |
| cistern 8 cm<br>Art. no.<br>115.063.21.1<br>115.063.BZ.1<br>Geberit DuoFr<br>Art. no.<br>244.186.00.1<br>Power supply<br>for Geberit Du<br>Art. no.<br>243.971.00.1<br>Installation se | Product Description<br>Gloss chrome-plated<br>Anthracite grey RAL 7016<br>esh stick<br>unit 230 V / 12 V / 50 Hz,<br>oFresh module, for outlet mounting box<br>t with flush-mounting box, | £66.1<br>£60.6<br><b>RRP ex VA</b><br>£5.1       |

Geberit DuoFresh module with automatic activation and insert for

Geberit DuoFresh stick, for Sigma concealed cistern 12cm

# BUTTON WASTE

|  | <b>Geberit 1 1/4" exposed push</b><br><b>Art. no.</b><br>500.055.00.1                        |
|--|--|
|  | <b>Geberit 1 1/4" push button w</b><br><b>Art. no.</b><br>500.087.00.1                       |
|  | Geberit 1 1/4" x 50mm running<br>with no overflow<br>Art. no.<br>152.050.21.1                |
|  | <b>Geberit 1 1/4" x 80mm running</b><br>with no overflow<br><b>Art. no.</b><br>152.080.21.1  |
|  | <b>Geberit 1 1/4" plastic bottle t</b><br><b>Art. no.</b><br>500.129.00.1                    |
|  | Geberit bottle trap with dip t<br>horizontal outlet: gloss chron<br>Art. no.<br>151.039.21.1 |
|  | Geberit bottle trap with dip t<br>model, horizontal outlet: d=3<br>Art. no.<br>151.116.11.1  |
|  | <b>Geberit adaptor</b><br><b>Art. no.</b><br>243.134.00.1                                    |

# h button waste chrome plated

**RRP ex VAT** £20.77

waste chrome plated

**RRP ex VAT** £20.77

ng waste chrome plated for basins

**RRP ex VAT** £72.56

ng waste chrome plated for basins

**RRP ex VAT** £72.56

e trap with connection bend white

**RRP ex VAT** £24.60

tube, for washbasin, connector BSP, ome-plated

> **RRP ex VAT** £57.47

tube for washbasin, space-saving 32mm, G=1 1/4", white alpine

> **RRP ex VAT** £41.67

**RRP ex VAT** £27.54

| Geberit washbasin connector clou with lever actuation for basins with<br>no overflow<br>Art. no.<br>152.018.00.1  | <b>RRP ex VAT</b><br>£74.64             |
|---|---|
| <b>Geberit fastening set for washbasins</b><br><b>Art. no.</b><br>500.121.00.1  | <b>RRP ex VAT</b><br>£18.46             |
| <b>Geberit fastening set for handrinse washbasins</b><br><b>Art. no.</b><br>500.122.00.1  | <b>RRP ex VAT</b><br>£18.46             |
| <b>Geberit connection set 300mm in length for wall-hung toilets</b><br><b>Art. no.</b><br>152.441.46.1  | <b>RRP ex VAT</b><br>£45.33             |
| Geberit bath drain with turn handle actuationWith ready-to-fit-set and straight connector:<br>gloss chrome-plated.Art. no.Product Description150.535.21.1D 52 / L 23cm150.536.21.1D 52 / L 70cm           | <b>RRP ex VAT</b><br>£50.95<br>£57.60   |
| Geberit bath drain with turn handle actuation and inletWith ready-to-fit-set and straight connector:<br>gloss chrome-plated.Art. no.Product Description150.712.21.1D 52 / L 23cm150.713.21.1D 52 / L 70cm | <b>RRP ex VAT</b><br>£189.84<br>£196.53 |
| Coborit both drain with puch actuation BuchControl  |   |



# Geberit Sigma concealed cistern, 6/3 litres

Art. no. 109.792.00.1 109.309.00.5

# Geberit Omega concealed cistern 12cm, 6/3 litres

8cm cistern,

Art. no. 109.041.00.1 109.051.00.1

109.061.00.1



# **Product Description**

Art. no. 109.724.21.2 Installation height 79cm

actuation for single or dual flush buttons Art. no.



REUT

# Geberit Kappa concealed cistern, 6/3 litres

Art. no. 109.205.00.1



Geberit bath drain with push actuation PushControl With ready-to-fit-set and straight connector: gloss chrome-plated.

**RRP ex VAT** Art. no. Product Description £93.68 150.770.21.1 D 52 / L 26cm D 52 / L 50cm £96.54 150.771.21.1 150.772.21.1 D 52 / L 60cm £96.54

# Product Description

installation height 120cm 12cm cistern, installation height 108cm

**RRP** ex VAT £211.83

£165.85

Product Description Installation height 82cm Installation height 98cm Installation height 106cm

# Geberit low-height furniture cistern, 6/3 litres, pneumatic flush actuation, complete with Type 01 button, gloss chrome

Geberit low-height furniture cistern, 6/3 litres, pneumatic flush Product Description 109.721.00.2 Installation height 79cm

**RRP ex VAT** £236.06 £236.06 £236.06

**RRP ex VAT** £133.81

**RRP ex VAT** £77.84

Product Description 15cm, installation height 82cm **RRP ex VAT** £157.56





# Geberit Duofix toilet frame with Kappa cistern 15cm

| Art. no.     | Product Description      |
|--------------|--------------------------|
| 111.260.00.1 | Installation height 82cm |

**RRP ex VAT** £340.32

# Geberit Duofix toilet frame with Sigma cistern 8cm

Art. no. 111.799.00.1



Art. no. 111.383.00.5 111.384.00.5 111.380.00.5



# Geberit Duofix toilet frame with Sigma cistern 12cm

Art. no.

111.911.00.5

Art. no. 458.118.21.1



Product Description Installation height 114cm **RRP** ex VAT £427.58

# Geberit Duofix toilet frame with Sigma cistern 12cm

# Product Description

Includes drainage and brackets, 112cm Wthout drainage and brackets, 112cm Freestanding, reinforced includes drainage, 112cm

**RRP ex VAT** £360.60 £301.39 £413.44

Product Description Installation height 98cm **RRP ex VAT** £328.55

# Geberit Duofix frame for wall-hung WC with Delta cistern 12cm

**Product Description** Installation height 112cm, with Delta21 Flush plate gloss chrome plated.

**RRP ex VAT** £359.04



# Geberit Duofix frame for wall-hung WC with Delta cistern 12cm

Art. no. Product Description Installation height 112cm, with Delta50 458.119.21.1 Flush plate gloss chrome plated.

RRP ex VAT £359.04



# Geberit Duofix system rail set

Art. no. **Product Description** 111.878.00.1 2 x 3m rails

Geberit Duofix stud, room-height

| Art. no.     | Product Des |
|--------------|-------------|
| 111.871.00.1 | 220-280cm   |
| 111.872.00.1 | 260-320cm   |
| 111.873.00.1 | 300-360cm   |
| 111.874.00.1 | 340-400cm   |



# Geberit Duofix frame for wall-hung WC, with Delta concealed cistern 12 cm

Art. no. Product Description 458.132.00.1 Installation height 112cm **RRP ex VAT** £300.98



| wall-mounted | tap, concealed   |
|--------------|------------------|
| Art. no.     | Product Descrip  |
| 111.493.00.1 | With PreWall bra |
|              | elbows and chro  |
| 111.567.00.1 | 130cm washbas    |
|              | with concealed   |
| 111.568.00.1 | 130cm washbas    |
|              | with concealed   |
|              | concealed trap   |
|              |                  |

# SPECIAL APPLICATIONS



# Geberit Duofix toilet frame with Sigma cistern 12cm

Art. no. Product Description 111.352.00.5 Less-abled installation, 112cm RRP ex VAT £465.75

**RRP ex VAT** 

£386.77

£346.83



Geberit Duofix frame for wall-hung toilet, 79cm, with low-height furniture cistern

| Art. no.     | Product Description                       |
|--------------|---|
| 111.206.21.2 | Duofix element for wall-hung WC,          |
|              | 79 cm, with low-height furniture cistern, |
|              | remote flush actuation type 01,           |
|              | gloss chrome plated                       |
| 111.207.00.2 | Duofix element for wall-hung WC,          |
|              | 79 cm, with low-height furniture cistern  |
|              |   |



# Geberit Duofix frame for washbasin, 82 -98cm, deck-mounted tap

Art. no. 111.494.00.1

Product Description



# Geberit Duofix frame for washbasin, 112cm deck-mounted tap

Art. no. 111.495.00.1 111.554.00.1 111.566.00.1

|  |  | L |  |
|--|--|---|--|
|  |  | C |  |
|  |  | С |  |
|  |  | P |  |
|  |  |   |  |
|  |  |   |  |
|  |  |   |  |
|  |  |   |  |
|  |  |   |  |

112

|   | ٠ |  |  |
|---|---|--|--|
| , | ι |  |  |
|   |   |  |  |

# **RRP ex VAT** £54.85

# **RRP** ex VAT scription £70.94 £72.62 £74.33 £76.02

## Geberit Duofix frame for washbasin, 112 - 130cm, led

| scription                | RRP ex VAT |
|--------------------------|------------|
| l brackets, backplate    | £198.10    |
| chrome isolating valves  |            |
| nbasin, wall mounted tap | £362.69    |
| led function box         |            |
| nbasin, wall mounted tap | £422.13    |
| led function box and     |            |

With PreWall brackets, backplate elbows and chrome isolating valves **RRP ex VAT** £246.14

# **Product Description**

With wall brackets, backplate elbows and chrome isolating valves Concealed trap Concealed function box and concealed trap

**RRP ex VAT** £211.73

> £297.28 £356.74



# Geberit Duofix frame for bidet, 82cm, Universal

**Art. no.** 111.543.00.1

**Product Description** With wall brackets, backplate elbows and chrome isolating valves **RRP ex VAT** £361.12



# Geberit Duofix frame for bidet, 98cm, Universal

Art. no.Product Description111.544.00.1With wall brackets, backplate elbows<br/>and chrome isolating valves

**RRP ex VAT** £361.12



# Geberit Duofix frame for bidet, 112cm, Universal

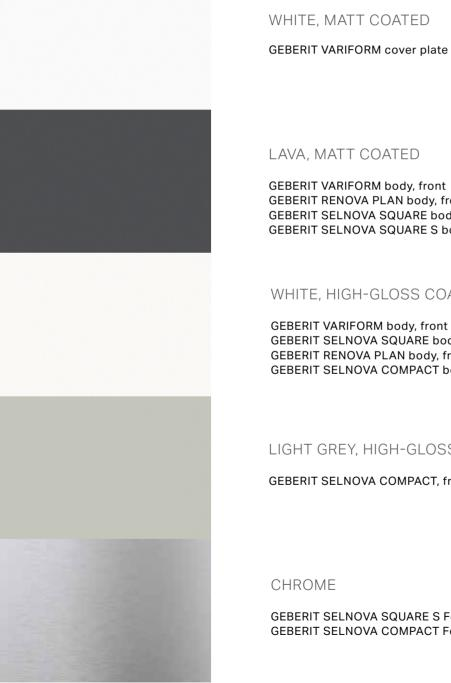
isolating valves

Art. no.Product Description111.545.00.1With wall brackets, backplate<br/>elbows and chrome

**RRP ex VAT** £325.92

115

# **IT'S ALL ABOUT** YOUR TASTE



# LAVA, MATT COATED

GEBERIT VARIFORM body, front GEBERIT RENOVA PLAN body, front GEBERIT SELNOVA SQUARE body, front GEBERIT SELNOVA SQUARE S body, front

# WHITE, HIGH-GLOSS COATED

GEBERIT VARIFORM body, front GEBERIT SELNOVA SQUARE body, front GEBERIT RENOVA PLAN body, front GEBERIT SELNOVA COMPACT body, front

LIGHT GREY, HIGH-GLOSS COATED

GEBERIT SELNOVA COMPACT, front

# CHROME

GEBERIT SELNOVA SQUARE S Feet, skirting boards GEBERIT SELNOVA COMPACT Feet, skirting boards LIGHT ELM, FOIL-COVERED

GEBERIT RENOVA PLAN body, front

OAK, FOIL-COVERED

GEBERIT RENOVA PLAN body, front

HICKORY BRIGHT, WOOD-TEXTURED MELAMINE

GEBERIT SELNOVA SQUARE S body, front

HICKORY DARK, WOOD-TEXTURED MELAMINE

GEBERIT VARIFORM body, front GEBERIT SELNOVA SQUARE S body, front



# 

| SEAT OPTIONS  |              | Selnova           |                                      |              |  |   |              |                       |  |                                  |                                   |  |  |  |
|---|--------------|-------------------|--------------------------------------|--------------|--|---|--------------|-----------------------|--|----------------------------------|-----------------------------------|--|--|--|
|   |              | Close-<br>Coupled | Close-<br>Coupled<br>Vertical Outlet |              | Close-<br>Coupled<br>Premium<br>Rimfree® | Close-<br>Coupled<br>Vertical Outlet<br>Premium | Wall-hung    | Wall-hung<br>Rimfree® | Wall-hung<br>Premium<br>Fixings<br>Opening<br>Rimfree® | Wall-hung<br>Premium<br>Rimfree® | Fully<br>Back-to-wall<br>Rimfree® | Fully<br>Back-to-wall<br>Flexible Outlet<br>Rimfree® |  |  |
| Seats*  |              | 501.041.00.6      | 501.040.00.6                         | 501.042.00.6 | 500.285.01.6                             | 500.151.01.7                                    | 500.260.01.7 | 501.045.00.7          | 501.545.01.7   | 500.694.01.7                     | 501.043.00.6                      | 500.393.01.7   |  |  |
| Selnova Standard Close  | 500.337.01.1 | v                 | ~                                    | ~            | v  | ~   | V            | ~                     | ~  | v                                | v                                 | V  |  |  |
|   |              |                   |                                      |              |  |   |              |                       |  |                                  |                                   |  |  |  |
| Selnova Soft Close  | 500.333.01.1 |                   |                                      | V            | <i>V</i>                                 |   | V            | V                     | V  | V                                | V                                 | V  |  |  |
| Selnova Soft Close Quick Release<br>Selnova Standard Close        | 500.335.01.1 | ~                 | ~                                    | <i>✓</i>     | <i>✓</i>                                 | <i>✓</i>  | V            | ~                     | <ul> <li>✓</li> </ul>                                  | V                                | ~                                 | ~  |  |  |
| Fastened Below  | 500.331.01.1 | V                 | ~                                    | V            | <i>✓</i>                                 | V   | <i>✓</i>     | V                     |  |                                  | V                                 | V  |  |  |
| Selnova Standard Close Plastic<br>Hinges Fastened Below           | 500.330.01.1 | V                 | ~                                    | ~            | ~  | ~   | <i>v</i>     | ~                     |  |                                  | V                                 |  |  |  |
| Selnova Soft Close With Childrens<br>Seat Ring Quick Release      | 500.339.01.1 | ~                 | ~                                    | ~            | ~  | ~   | ~            | ~                     |  |                                  | ~                                 |  |  |  |
| Selnova Comfort Standard Close<br>Barrier Free                    | 501.559.01.1 |                   |                                      |              |  |   |              |                       |  |                                  |                                   |  |  |  |
| Selnova Comfort Red Standard<br>Close Barrier Free                | 501.560.01.1 |                   |                                      |              |  |   |              |                       |  |                                  |                                   |  |  |  |
| Selnova Comfort Standard Close<br>Barrier Free Fastened Below     | 500.133.00.1 |                   |                                      |              |  |   |              |                       |  |                                  |                                   |  |  |  |
| Selnova Comfort Red Standard<br>Close Barrier Free Fastened Below | 500.133.00.2 |                   |                                      |              |  |   |              |                       |  |                                  |                                   |  |  |  |
| Selnova Comfort Seat Ring Only<br>Barrier Free                    | 501.558.01.1 |                   |                                      |              |  |   |              |                       |  |                                  |                                   |  |  |  |
| Selnova Comfort Red Seat Ring<br>Only Barrier Free                | 501.558.01.2 |                   |                                      |              |  |   |              |                       |  |                                  |                                   |  |  |  |
| Selnova Comfort Seat Ring Only<br>Barrier Free Fastened Below     | 500.134.01.1 |                   |                                      |              |  |   |              |                       |  |                                  |                                   |  |  |  |
| Selnova Comfort Red Seat Ring<br>Only Barrier Free Fastened Below | 500.134.00.2 |                   |                                      |              |  |   |              |                       |  |                                  |                                   |  |  |  |
| Selnova Square Standard Close                                     | 500.338.01.1 |                   |                                      |              |  |   |              |                       |  |                                  |                                   |  |  |  |
| Selnova Square Soft Close   | 500.334.01.1 |                   |                                      |              |  |   |              |                       |  |                                  |                                   |  |  |  |
| Selnova Square Soft Close Quick<br>Release                        | 500.336.01.1 |                   |                                      |              |  |   |              |                       |  |                                  |                                   |  |  |  |
| Selnova Square Standard Close<br>Fastened Below                   | 500.332.01.1 |                   |                                      |              |  |   |              |                       |  |                                  |                                   |  |  |  |
| Selnova Square Standard Close                                     | 501.555.01.1 |                   |                                      |              |  |   |              |                       |  |                                  |                                   |  |  |  |
| Selnova Square Soft Close   | 501.556.01.1 |                   |                                      |              |  |   |              |                       |  |                                  |                                   |  |  |  |
| Selnova Square Soft Close Quick<br>Release                        | 501.557.01.1 |                   |                                      |              |  |   |              |                       |  |                                  |                                   |  |  |  |
| Selnova Compact Round Standard<br>Close                           | 501.575.01.1 |                   |                                      |              |  |   |              |                       |  |                                  |                                   |  |  |  |
| Selnova Compact Round Soft<br>Close                               | 501.576.01.1 |                   |                                      |              |  |   |              |                       |  |                                  |                                   |  |  |  |
| Selnova Compact Round Soft<br>Close Quick Release                 | 501.577.01.1 |                   |                                      |              |  |   |              |                       |  |                                  |                                   |  |  |  |
| Smyle Standard Close Round  | 500.235.01.1 |                   |                                      |              |  |   |              |                       |  |                                  |                                   |  |  |  |
| Smyle Soft Close Round  | 500.236.01.1 |                   |                                      |              |  |   |              |                       |  |                                  |                                   |  |  |  |
| Smyle Soft Soft Close Round Quick<br>Release                      | 500.979.01.1 |                   |                                      |              |  |   |              |                       |  |                                  |                                   |  |  |  |
| Smyle Standard Close Square                                       | 500.234.01.1 |                   |                                      |              |  |   |              |                       |  |                                  |                                   |  |  |  |
| Smyle Soft Close Square   | 500.233.01.1 |                   |                                      |              |  |   |              |                       |  |                                  |                                   |  |  |  |
| Smyle Soft Close Square quick release                             | 500.980.01.1 |                   |                                      |              |  |   |              |                       |  |                                  |                                   |  |  |  |
|   | 1            | L                 |                                      |              | 1  |   | L            |                       |  |                                  |                                   |  |  |  |

| Selnova Comfort  |  |                                   |                   |   |                               | Selnova                  | Square       |                       |  | Selr                             | nova Com                                    | nact                           | Smyle                         |              |              |                       |
|--|--|-----------------------------------|-------------------|---|-------------------------------|--------------------------|--------------|-----------------------|--|----------------------------------|---|--------------------------------|-------------------------------|--------------|--------------|-----------------------|
| Wall-hung<br>Premium<br>Fixings<br>Opening<br>Extended<br>Rimfree® | Wall-hung<br>Premium<br>Extended<br>Rimfree® | Wall-hung<br>Extended<br>Rimfree® | Close-<br>Coupled | Close-<br>Coupled<br>Back-to-wall<br>Rimfree® | Close-<br>Coupled<br>Rimfree® | Back-to-wall<br>Rimfree® |              | Wall-hung<br>Rimfree® | Wall-hung<br>Premium<br>Fixings<br>Opening<br>Rimfree® | Wall-hung<br>Compact<br>Rimfree® | Wall-hung<br>Premium<br>Compact<br>Rimfree® | Wall-hung<br>Square<br>Compact | Close-<br>Coupled<br>Rimfree® | Back-to-wall |              | Wall-hung<br>Rimfree® |
|  | 501.044.00.7                                 | 501.046.00.7                      | 501.456.00.6      | 500.489.01.7                                  | 501.563.01.7                  | 501.564.01.7             | 501.457.00.6 | 501.458.00.7          | 501.546.01.7   | 500.349.01.7                     | 500.377.01.7                                | 501.504.00.7                   | 500.212.01.1                  | 500.213.01.1 | 500.211.01.1 | 500.210.01.1          |
|  |  | 1                                 |                   |   |                               |                          |              |                       |  |                                  |   | 1                              | 1                             | 1            |              | 1                     |
|  |  |                                   | v                 |   |                               |                          |              |                       |  |                                  | ~   |                                |                               |              |              |                       |
|  |  |                                   | ~                 |   |                               |                          |              |                       |  |                                  | ~   |                                |                               |              |              |                       |
|  |  |                                   | ~                 |   |                               |                          |              |                       |  |                                  | ~   |                                |                               |              |              |                       |
|  |  |                                   | ~                 |   |                               |                          |              |                       |  |                                  |   |                                |                               |              |              |                       |
|  |  |                                   |                   |   |                               |                          |              |                       |  |                                  |   |                                |                               |              |              |                       |
|  |  |                                   | ~                 |   |                               |                          |              |                       |  |                                  |   |                                |                               |              |              |                       |
| ~  | ~  | ~                                 | ~                 |   |                               |                          |              |                       |  |                                  |   |                                |                               |              |              |                       |
| ~  | ~  | ~                                 | ~                 |   |                               |                          |              |                       |  |                                  |   |                                |                               |              |              |                       |
|  | ~  | ~                                 | ~                 |   |                               |                          |              |                       |  |                                  |   |                                |                               |              |              |                       |
|  | ~  | ~                                 | ~                 |   |                               |                          |              |                       |  |                                  |   |                                |                               |              |              |                       |
| ~  | ~  | ~                                 | ~                 |   |                               |                          |              |                       |  |                                  |   |                                |                               |              |              |                       |
| ~  | ~  | ~                                 | ~                 |   |                               |                          |              |                       |  |                                  |   |                                |                               |              |              |                       |
|  | ~  | ~                                 | ~                 |   |                               |                          |              |                       |  |                                  |   |                                |                               |              |              |                       |
|  | ~  | ~                                 | ~                 |   |                               |                          |              |                       |  |                                  |   |                                |                               |              |              |                       |
|  |  |                                   |                   | ~   | V                             | ~                        | ~            | ~                     |  |                                  |   | ~                              |                               |              |              |                       |
|  |  |                                   |                   | ~   | ~                             | ~                        | ~            | ~                     |  |                                  |   | ~                              |                               |              |              |                       |
|  |  |                                   |                   | ~   | ~                             | ~                        | ~            | ~                     |  |                                  |   | ~                              |                               |              |              |                       |
|  |  |                                   |                   | ~   | ~                             | ~                        | ~            | ~                     |  |                                  |   |                                |                               |              |              |                       |
|  |  |                                   |                   |   |                               |                          |              |                       | ~  |                                  |   |                                |                               |              |              |                       |
|  |  |                                   |                   |   |                               |                          |              |                       | ~  |                                  |   |                                |                               |              |              |                       |
|  |  |                                   |                   |   |                               |                          |              |                       | ~  |                                  |   |                                |                               |              |              |                       |
|  |  |                                   |                   |   | <u> </u>                      |                          |              |                       |  | ~                                |   |                                |                               |              |              |                       |
|  |  |                                   |                   |   | <u> </u>                      |                          |              |                       |  | ~                                |   |                                |                               |              |              |                       |
|  |  |                                   |                   |   | <u> </u>                      |                          |              |                       |  | · ·                              |   |                                |                               |              |              |                       |
|  |  |                                   |                   |   |                               |                          |              |                       |  |                                  |   |                                | ~                             | ~            | ~            | ~                     |
|  |  |                                   |                   |   |                               |                          |              |                       |  |                                  |   |                                | · ·                           | ~            |              |                       |
|  |  |                                   |                   |   |                               |                          |              |                       |  |                                  |   |                                | ~                             | ~            | · ·          | ~                     |
|  |  |                                   |                   |   |                               |                          |              |                       |  |                                  |   |                                | v<br>v                        | ~            | v<br>v       | ~                     |
|  |  |                                   |                   |   |                               |                          |              |                       |  |                                  |   |                                | ~                             | <i>v</i>     | ~            |                       |
|  |  |                                   |                   |   |                               |                          |              |                       |  |                                  |   |                                |                               |              |              | V                     |
|  |  |                                   |                   |   |                               |                          |              |                       |  |                                  |   |                                | ~                             | ~            | ~            | ~                     |

# GENERAL

- In these Conditions of Sale "The Company" means Geberit Sales Ltd. "The Customer" means the person, firm or company with whom The Company contracts. "The Contract" Any contract between The Company and the Customer for the sale and purchase of the Goods incorporating the Conditions (including any part or parts of them). "The Goods" Any Goods agreed in the Contract to be supplied to the Customer by The Company (including any part or parts of them).
- These Conditions of Sale apply to and govern any contract between The Company and the Customer to the exclusion of any other conditions contained on, or in, any letter, order form, receipt of similar document emanating from the Customer. No variation of these Conditions of Sale shall be effective unless expressly agreed by The Company in writing.
- (a) All quotations are for information only and are not to be considered as an offer by The Company. No Contract shall come into existence until an order by the Customer has been accepted by The Company.
  - (b) Acceptance by The Company of any order shall be on the basis that Goods will be invoiced at the prices contained in The Company's price list current at the date of despatch unless otherwise agreed in writing by The Company.
- 4. (a) Except where otherwise stated in the contract or in The Company's current price list all prices include the cost of packaging and delivery (but not installation). The Company reserves the right to make additional charges if the Customer requires a method of packaging or delivery different from that normally employed by The Company.
  - (b) The Customer shall, in addition to the net purchase price, pay to The Company the amount of any Value Added Tax or other sales tax at the rate in force at the time the Goods are invoiced.

# PAYMENT

- 5. (a) All Goods will be invoiced at the time of, or soon after, despatch. Payment for the Goods must be received by The Company not later than the last day of the month following the date of the invoice. In the event of late payment The Company reserves the right to charge interest at a rate of 2% per month.
  - (b) In the event of the Customer postponing delivery, or requesting that The Company suspend the manufacture of the Goods, or failing to give The Company sufficient information to enable it to process any order, the Customer shall pay any additional costs and expenses thereby incurred by The Company.
  - (c) Unless otherwise agreed in writing by The Company the Customer shall not be entitled to set off against any moneys due to The Company under the Contract any sums claimed by or due to the Customer from The Company under the Contract or any other Contract between The Company and the Customer.

# ILLUSTRATION AND DIMENSIONS

- 6. (a) All information and illustrations contained in brochures, catalogues, price lists, trade literature and advertising material produced by The Company are approximate only, intended to indicate only the general character of the Goods, and do not form any part of any contract between The Company and the Customer.
  - (b) The dimensions of the Goods are subject to manufacturing tolerances customary within the trade. Dimensions contained in quotations, acknowledgements of orders, or catalogues, price lists, advertising matter and other trade literature are therefore approximate only.

## SUBSTITUTED GOODS

7. The Company reserves the right to substitute Goods which are similar to the Goods ordered by the Customer provided that such substituted Goods are no less suitable for the purpose for which they are generally used than Goods ordered by the Customer.

# DELIVERY

- 8. The Company cannot offer a timed delivery service, although we will try to meet the customer needs wherever possible. Any deliveries required outside our delivery schedule will be at the customer's expense.
- 9. Delivery shall be made to the Customer's premises only.
- 10. The Customer shall be responsible for unloading the Goods at the point of delivery.
- The Customer will confirm the goods are received at the time of delivery by signing the Proof Of Delivery document (POD) providing a signature, date and printed name.
- 12. Immediately on collection or delivery, whichever is appropriate, the Customer shall examine the goods. Any shortages, damages or other delivery discrepancies must be notified directly to the Customer Support team of The Company in writing within three working days of delivery or collection. Credits will not be given if a POD has been signed and there have been no reported anomalies within 3 working days of the delivery date.
- 13. The Company will use its best endeavours to comply with any delivery date, however, collection or delivery dates and times indicated by the Company shall be regarded as best estimates only. The Company cannot be responsible for any loss or damage whatsoever caused by late delivery where circumstance beyond The Company's control have caused such delay.
- The Company operates a minimum delivery value requirement for deliveries to the Customer's premises. This currently stands at £300.
- 15. Orders placed below the minimum order value will be subject to a £10 minimum order value charge.
- 16. Express orders should be placed before our cut offs for delivery the next day. These orders are subject to a carriage charge to the customer and will be priced based on weight.

# RETURNS

17. The Company does not operate a returns policy for saleable stock or for stock that is defective or damaged upon receipt. Any agreed stock return is at the discretion of The Company and only with prior written consent. Where such consent is given, a handling charge of a minimum of 30% of invoiced value will be made

# RISK AND RETENTION OF OWNERSHIP

- The risk in the Goods contracted to be sold by The Company shall pass to the Customer when the Goods are delivered to or collected by the Customer.
- 19. (a) Notwithstanding any passing of risk to the Customer, The Company retains ownership of the Goods the subject matter of this Contract the property in which shall not pass to the Customer and the Customer shall keep any Goods delivered to it as bailee for and on behalf of The Company until The Company has received full payment of the price of all Goods (whether or not the Goods are delivered in instalments and some have been paid for by the Customer).
  - (b) Until ownership of the Goods has passed to the Customer the Customer;

(i) shall insure the Goods against any loss or damage with an insurance office of repute.

- (ii) shall store the Goods separately or in some other way ensure that they are readily identifiable as the property of The Company.
- (iii) irrevocably authorise the representative of The Company at any time and from time to time (whether or not payment is due) to repossess the Goods and for such purpose to enter any premises occupied by the Customer or where the Goods are or are thought to be and to sever the Goods from anything to which they are attached without being responsible for any damage caused.
- (iv) shall keep the Goods free from any charge, lien or other encumbrance
- (c) If, while under The Company's ownership, the Goods or any of them are processed or incorporated into other Goods ("the New Goods") then, provided the Goods remain a readily identifiable and removable part of the New Goods, the provisions of conditions (a) and (b) shall apply.

- (d) The Company (acting on its own account, not as agent for the Customer) may sell or agree to sell any of the Goods or the New Goods in The Company's possession on such terms as it may in its sole discretion consider appropriate.
- (e) The Company shall be entitled to a general lien over all Goods and materials of the Customer which is in The Company's possession or control from time to time for any sums due at any time whatsoever to The Company.
- (f) Nothing in this condition shall confer any right upon the Customer to refuse or delay payment therefore.

# LIMITATION OF LIABILITIES

- 20. (a) Goods may be delivered in cartons, bundles, returnable containers, loose or in other packaging. In any case where it is established to the satisfaction of The Company that the Goods have been damaged or lost (whether wholly or in part) in transit The Company will, at its own cost, repair or replace same provided that:
  - (i) in the case of partial loss or damage, the Customer has returned to The Company's representative (or where the Goods have been delivered by a Carrier his representative) The Company' receipt note duly signed by the Customer's representative and indicating thereon as shortage of or damage to cartons, bundles, returnable containers, loose Goods or other such packages as shall make up the delivery and full particulars are notified directly to The Company in writing within three working days of delivery:
  - (ii) in the case of damage the Goods and their packaging are retained by the Customer for inspection by The Company's representative. The Company will not be liable for any loss or damage in transit, except as above.
- (b) Where it is established to the satisfaction of The Company that Goods delivered by them or collected by the Customer, contain at the time of receipt by the Customer some defect in quality (not being a defect caused by some act or neglect of the Customer or a third party) and the Goods are returned to The Company at the Customer's expense within three months of despatch to the Customer, The Company will at its own cost repair or replace them (the choice being at The Company's option).
- (c) Save as aforesaid and to the extent permitted by law The Company will not be liable to the Customer for any loss or damage whatsoever suffered as a result of a defect in quality or defective installation or the fact that the Goods are not fit for a particular purpose save for the conditions implied by section 12 of the Sale of Goods Act 1979 and without prejudice to the generality of the foregoing any implied term, condition or warranty statutory or otherwise as to the quality of the Goods sold or their fitness for any particular purpose or as to their correspondence with any description or sample is hereby excluded.
- 21. No warranty or representation given by or on behalf of The Company including without prejudice to the generality of the foregoing any advice as to the installation quantities use or performance of Goods supplied by The Company shall be binding upon The Company unless specifically stated in writing by The Company to be incorporated in the contract. Nothing in these Conditions excludes or limits the liability of The Company for death or personal injury caused by The Company's negligence or fraudulent misrepresentation.

## CONSEQUENTIAL LOSS

22. Without prejudice to the generality of the foregoing provisions The Company shall not in any event be liable to the Customer for any indirect or consequential loss of or damage (whether for loss of profit, loss of business, depletion of goodwill or otherwise) costs, expenses or other claims for consequential compensation whatsoever (howsoever caused) which arise out of or in connection with the Contract.

# INSOLVENCY AND BREACH OF CONTRACT

- 23. The Company shall have the option (without prejudice to any of its other rights against the Customer) by notice in writing to the Customer to rescind the contract or to suspend delivery in the following events: (i) should any sum owing by the Customer to The Company be overdue.
  - (ii) should the Customer be in breach of any term of the contract with The Company.

(iii) should the Customer enter into any composition or arrangement with, or for the benefit of its creditors or have a receiving order in bankruptcy made against him or (if a body corporate) should it go into liquidation either voluntary or compulsory or under supervision or have a receiver and/or manager administrative receiver or administrator appointed over all or any part of its assets, or in Scotland should the Customer become notour bankrupt, or sequestrated, or a receiver, or judicial factor, or trustee is appointed, for any portion of the Customer's estate or effects or suffer any arrestment charge pending or other diligence to be issued or levied upon the Customer his estate or effects.

# HEALTH AND SAFETY

24. As The Company is under a duty pursuant to S 6 of the Health and Safety at Work Act 1974 in respect of the design, manufacture and supply of any article for use at work, the Customer shall be deemed to have been afforded by The Company reasonable opportunity for the testing and examination of Goods or materials in respect of their safety and risk to health prior to delivery to the Customer, and he shall be deemed to have been afforded by The Company adequate information about the Goods and materials in respect of the use for which they are designed, and have been tested, and of any conditions necessary to ensure that when put to that use they will be safe and without risk to health, whether or not the said information has been requested by the Customer.

## INDUSTRIAL AND INTELLECTUAL PROPERTY RIGHTS

25. The Company is the proprietor or beneficial owner of patents, registered designs, trademarks and tradenames, copyright or other industrial or intellectual property rights relating to the Goods and The Company reserves all such rights to itself and no authorisation of licence is granted to the Customer to use the Goods or any drawing or specifications relating to the same provided to the Customer by The Company otherwise than for the purpose provided.

# FORCE MAJEURE

26. The Company reserves the right to defer the date of delivery or to cancel the Contract or reduce the volume of the Goods ordered by the Customer (without liability to the Customer) if it is prevented from or delayed in the carrying on of its business due to circumstances beyond the reasonable control of the Company including without limitation, acts of God, Governmental actions, war or national emergency, riot, civil commotion, fire, explosion, flood, epidemic, lock out, strikes or other labour disputes (whether or not relating to either party's workforce) or restraints or delays affecting carriers or inability or delay in obtaining supplies of adequate suitable materials.

## WAIVER

27. Forbearance or indulgence by The Company shown or granted to the Customer whether in respect of these Conditions of Sale or otherwise, shall not affect or prejudice the rights of The Company against the Customer or be taken as a waiver of any of these Conditions of Sale.

# GOVERNING LAW

28. Any contract incorporating these Conditions of Sale shall be governed by and construed in accordance with the laws of England and The Company and the Customer hereby agree to submit to the jurisdiction of the English Courts.

# HEADNOTES

29. The head notes to these Conditions have been inserted for convenience and shall not affect their construction. Conditions Of Sale Geberit Sales Ltd Geberit House, Academy Drive Warwick, Warwickshire CV34 6QZ

Effective February 2016

NOTES

# NOTES

Geberit Sales Ltd Geberit House Edgehill Drive Warwick CV34 6NH

T 01926 516800 F 01926 400101 E enquiries@geberit.co.uk

Literature 0800 007 5133

www.geberit.co.uk

Whilst every care has been taken to ensure that the information included in this document was accurate at the time of printing, we reserve the right to change product specifications at any time without prior notice. The photographs reproduced in this publication are within the constraints of the printing process and are not to be used for matching purposes. All photographs are used for approximate representation only and may not show the actual products on offer. E&OE.