

## THE SELECT COLLECTION

Prices in GBP valid from April 2024





## **CONTENTS**

#### GEBERIT

SUSTAINABILITY	4
PRODUCT GUARANTEE	5
DESIGN MEETS FUNCTION	6
INSPIRING BATHROOMS	8
CREATE YOUR SANCTUARY	12
HYGIENE	14
SPACE	16
WELLBEING	18

## FUNCTIONS & SOLUTIONS

WALL-HUNG	22
RIMFREE®	24
SHOWER TOILET	26
GEBERIT DUOFRESH MODULE	28
SMART STORAGE	30
EVOLUTION OF THE BATHROOM	32
DUOFIX FRAMES	34
·	

#### COLLECTIONS

SMYLE & SMYLE SQUARE	38
VARIFORM	60
RENOVA PLAN	74
SELNOVA COMPACT	88
SELNOVA SQUARE	104
SELNOVA	124
AQUACLEAN SHOWER TOILET	142
MONOLITH	154

#### BATHS & SHOWERS

RENOVA PLAN BATHS	82
GEO SHOWERING	166

#### MIRRORS

<b>OPTION AND</b>	OPTION PLUS	176

#### FINISHES

FLUSH PLATES	194
COLOURS AND MATERIALS	222

#### OUR **APPROACH**


Sustainability has been an integral part of Geberit's corporate strategy since 1990, with the goal of using innovative sanitary products to continuously improve people's quality of life. To achieve this, we develop sanitary products and services while taking economical, ecological and social aspects into account. As the European market leader, we want to contribute to a more sustainable sanitary industry.

## OUR KEY **FOCUS**

Environmentally friendly, resource-saving, durable products are extremely important at Geberit. The key here is eco-design, with all products developed consistently in line with the eco-design principle since 2007: Seen across the entire product life cycle – from the provision of raw materials to disposal – each product must be better than its predecessor from an ecological perspective, without sacrificing on quality, functionality or durability. Eco-design covers all stages of this life cycle, thus contributing to the circular economy.



Geberit, has received a Platinum seal from EcoVadis in recognition of its best-in-class sustainability management. This is the second consecutive year that we have attained the Platinum rating and cements the company's position as a sustainability leader within the sanitary industry.



# UP TO 50 YEARS SPARE PARTS AVAILABILITY\*

#### **QUALITY GUARANTEED**

Geberit concealed cisterns are now classics in modern bathroom installation. The proverbial Geberit quality ensures that you can always count on clean and thorough flushing of your toilets. Our one-piece, blow-moulded cistern can be easily accessed at any time, simply remove the flush plate for quick and easy maintenance.

#### PRODUCT CONFIDENCE

Due to extensive product testing Geberit offers up to 50 years spare part availability\* for all working parts within Geberit concealed cisterns and flush plates.

This gives new construction or renovation the safety and security of parts availability for years to come.

#### THOROUGHLY TESTED

In the endurance testing labs, cisterns, filling valves, shower toilets, flush plates and taps are subjected to computer-controlled lifecycle testing.

150 cisterns are simultaneously evaluated at a rate of at least 200,000 flushes per cistern.

The results of short and long-term testing serve as a guideline for production release and country-specific approvals.

\*25 years for Delta & Kappa, 50 years for Omega & Sigma

# THE PERFECT BALANCE. DESIGN MEETS FUNCTION

We use our passion for design and technology to inspire and excite people all over the world. By applying our vast Know-How and 150 years of experience, we ensure our products are not just beautiful to look at, but truly make life easier and more comfortable.

Responsibly made from fine and durable materials, Geberit products are a perfect balance of elegant design and outstanding function. They are easy to clean, easy to use and increase comfort.

Design Meets Function is the name given to this fusion of outstanding functionality with aesthetic design for the entire bathroom.

DESIGN MEETS FUNCTION






# INSPIRATIONAL BATHROOMS. DESIGNED FOR LIFE

Geberit is a European market leader in the field of sanitary products, providing outstanding added value in sanitary technology and bathroom products.

Geberit is a global ambassador for quality with sales offices in over 50 countries. There are 29 production sites worldwide, with headquarters in Rapperswil-Jona, Switzerland, where Caspar Melchior Albert Gebert founded the company in 1874.

Over 12,000 employees are committed to providing customers with innovative, sustainable and durable products of the highest quality. We pride ourselves on our strong competence for innovation, enabled and supported by the Group's wide-ranging research and development activities. Customers can rest assured that new products meet their needs – not to mention the very highest quality standards.








### IT'S ALL ABOUT **HYGIENE**

#### Touch

Hygienic, clean, and well flushed. Domestic, semi-public and public toilets are always inviting to users with safe, touchless solutions for toilet flush activation which ensure the reliable actuation of a flush with every use.

#### Sight

Keeping the bathroom spotless is a must because cleanliness and hygiene are important, especially in the bathroom. Tricky corners and difficult-to-reach places turn cleaning into a hassle so switching to simple, modern lines looks clean and up-to-date, and eliminates areas for dirt and bacteria to hide. Rimfree® technology applies these principles to the toilet for a hygienic flush every time.





#### Smell

Bad odours in the bathroom are a universal problem and we all have our own ways of trying to get rid of them, from burning incense and spraying air fresheners to leaving windows open. Even the slightest odour can trigger associations, and we naturally associate fresh fragrances with cleanliness and hygiene.

Whereas air fresheners only mask odours temporarily and open windows can let in cold air, the Geberit DuoFresh module works without any undesired side effects. The odour extraction unit has a number of advantages; it starts automatically as soon as someone sits down on the toilet and the air is extracted directly from the toilet and returned to the room once it has been purified, meaning that odours don't spread throughout the bathroom. The DuoFresh module can be easily installed into any Geberit Sigma cistern and combined with virtually any flush plate in the Sigma range.



## WE ALL NEED A LITTLE SPACE

For the vast majority of people, the bathroom is hardly a spacious room. At Geberit we understand that space can be limited and design with that in mind, ensuring that smaller spaces can perform as well as, and look just as good as larger ones. This is particularly true for cloakrooms and ensuites, where space-saving solutions need to be both functional and stylish, and so we develop products that maximise the available space and create more room for storage.



#### **Short projection**


The Geberit Selnova Compact range offers ideal solutions for stylishly fitted out small bathrooms, ensuites and guest toilets.

Short projection toilets and handrinse washbasins with a short depth save those crucial few centimetres that make such a difference in a small room.



#### Wall-hung

Lifting the ceramic off the floor with a wall-hung toilet and concealing the cistern behind the wall makes the appearance of your bathroom tidier and more spacious. Wall-hung toilets have been a standard feature in modern bathrooms for decades and have proven their worth in millions of installations. Our Geberit Duofix frames offer a wall-hung solution for any bathroom, whether you need to squeeze a toilet under a window in a guest bathroom, or you want to give your family bathroom a modern update, there is a frame that's perfect for you.



#### Storage solutions

At Geberit we develop products which ensure you have space for everything you want to store, without compromising on taste and design.

Our bathroom furniture ranges include perfectly fitting washbasin cabinets with plenty of storage space for narrow washbasins, and different washbasin shapes. This makes it possible to transform even small bathrooms, guest bathrooms and rooms with difficult layouts whilst creating crucial storage space using our space-saving designs.



## WELLBEING STARTS IN THE BATHROOM

Now more than ever, we are aware of the importance of wellbeing and self-care. As the room where we start and end our days, the bathroom presents the perfect opportunity to take time for yourself in a calm and clean atmosphere.





#### Lighting

Lighting can affect our mood, and according to the Illuminating Engineering Society, the direction of a light source can transform a space and affect how a room might make us feel.

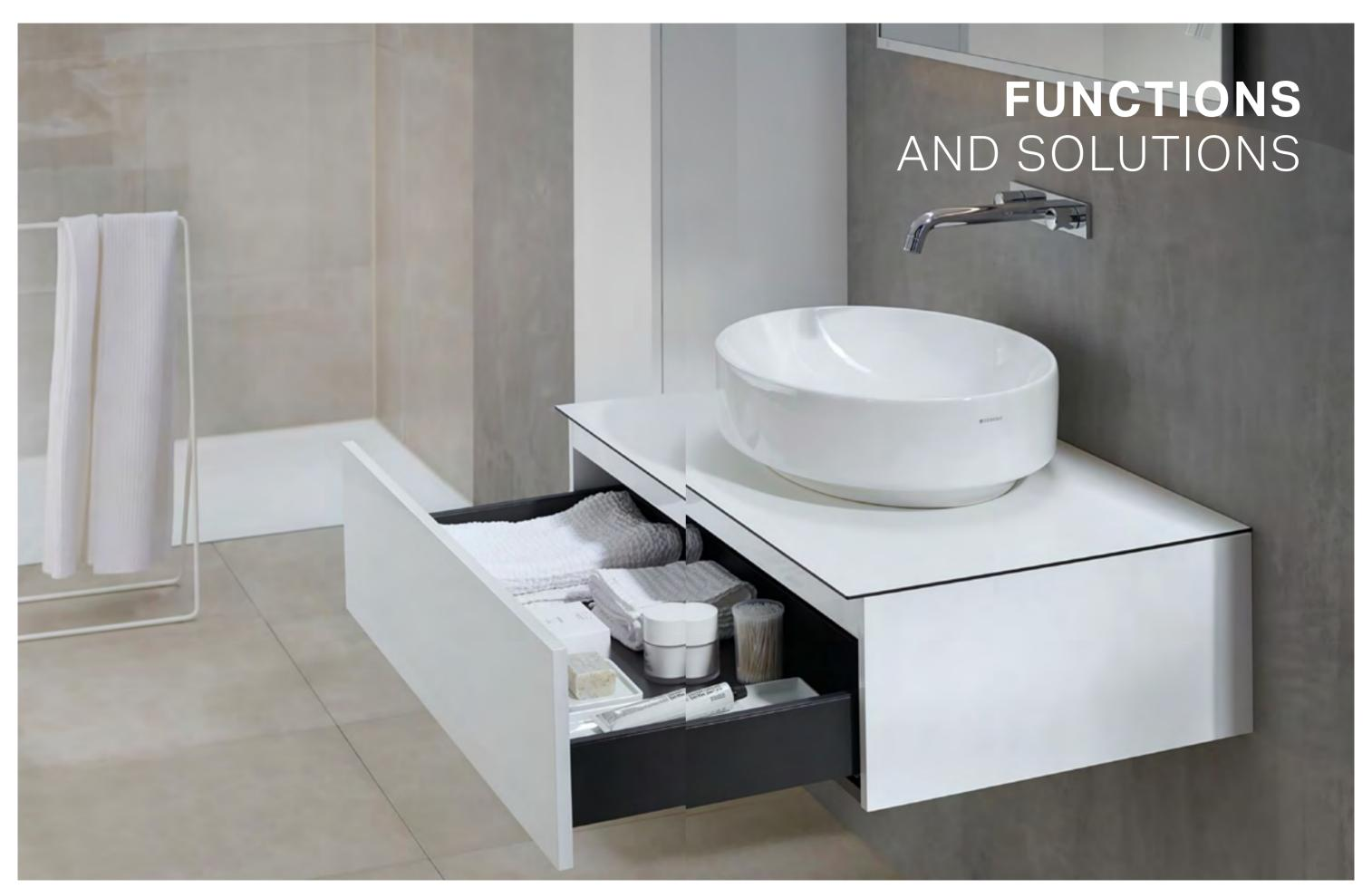
The IES advises, for instance, that lighting positioned above eye level can create a feeling of restraint, creating a more formal atmosphere. On the other hand, lighting positioned below eye level can invoke a feeling of individual importance and help establish a more informal setting. Meanwhile, exposure to harsh light sources, especially in the middle of the night can shock us and stimulate our sense of alertness, disturbing our natural sleeping patterns. Adding other sources of light such as an illuminated mirror cabinet can help switch the mood of your bathroom, from a bright space to start your day, to a relaxing environment to end your day.

#### The fresh feeling

Water is indispensable for daily personal hygiene. It cleans, freshens, and lends a unique feeling of wellbeing, which is why more and more people are embracing the natural and beneficial experience of cleaning with water. Geberit AquaClean shower toilets offer you this wellbeing at the touch of a button. Experience the completely new feeling of freshness and enjoy the extra helping of self-confidence throughout the whole day.

#### And relax

Enjoying a bath in your own bathroom provides a moment of peace, relaxation, and regeneration – one of the best ways to escape our everyday lives. Treat yourself to a little spa feeling in warm water.







DESIGN

## WALL-HUNG TOILET SOLUTIONS



#### **VERY STRONG**

No wobbling or vibrations - strength tested to bear a weight of up to 63 stone.



#### DURABLE

Installed 60 million times over the past 50 years, Geberit concealed cisterns and flush plates represent the ultimate tried and tested solution.



#### HYGIENE: SIMPLE CLEANING

No pedestal and no cistern in front of the wall means no exposed pipework for dirt and bacteria to hide.



#### **TESTED IMPERMEABILITY**

Every Geberit cistern is individually tested to guarantee water tightness.



#### SIMPLE MAINTENANCE

Simply remove the flush plate for access to all important parts. Geberit stock spare parts for 25 years.



#### **ACOUSTIC SOLUTIONS**

Acoustic solutions with the Geberit Duofix frame mean it's all quiet behind the scenes.

For further information visit **www.geberit.co.uk** 






#### CLEANLINESS

## EASY TO CLEAN RIMFREE®

Keeping the bathroom spotless is a must, because cleanliness and hygiene are important, especially in the bathroom. Cleaning should not become a hassle where one has to deal with tricky corners and difficult to reach places. Most people would also rather avoid handling harsh cleaners. Modern bathrooms are neat and orderly so it comes as no surprise that this trend also applies to the toilets, with the introduction of Geberit Rimfree®.

Geberit has introduced a completely new and patented flush technology. The flow of water is controlled just before it reaches the ceramic pan. A flush guide sends the water stream along both sides to the exact area where it is needed for a clean and thorough flush.

www.geberit.co.uk



Common toilet pans depend on a flush rim which cannot easily be cleaned. Dirt and bacteria accumulate in this difficult to reach place resulting in unpleasant odours.



With the Geberit Rimfree® technology however, there is no rim. The smooth inner surface of a Geberit Rimfree® toilet pan is cleaned with one swipe. And best of all, you can immediately see if all dirt has been removed.



#### COMFORT

# CLEANLINESS AT THE TOUCH OF A BUTTON

Geberit has spent the past 40 years continuously fine tuning the shower function and spray, the centrepiece of any shower toilet. At the same time, we have invested in developing innovative technology and comfort functions, making our shower toilets the market leader. Depending on the model, a host of features make for a truly pampering experience.

www.geberit-aquaclean.co.uk



#### NO UNPLEASANT ODOURS\*

The odour extraction unit removes unpleasant odours as the system starts automatically upon sitting.



#### USER-ORIENTED\*

An in-built proximity sensor activates the water heating system and seat heating on approach.\*



#### YOUR OWN PERSONAL WELLBEING PROGRAMME

The intuitive remote on the Geberit Tuma Comfort provides hand-held control, and the touch of a button is all it takes to call up personal settings. The Geberit App is available on Tuma Comfort and Tuma Classic.



#### GENTLE DRYING

For soft, gentle drying, the warm air dryer is the perfect solution and features five individually adjustable temperature settings. The built in nozzle in the spray arm is protected when not in use.



#### SUPERIOR COMFORT\*

The high quality ergonomic seat features integrated heating.

GENTLE PERSONAL HYGIENE\*

With an additional shower spray, the

gentle lady shower ensures safe personal hygiene using pure water.




#### PRACTICAL AND EASY TO

MAINTAIN

From the easily removable seat and lid to the automatic descaling programme, Geberit AquaClean shower toilets are specifically designed to be cleaned and maintained with minimal effort throughout their long service life.



\*Available on Geberit AquaClean Tuma Comfort shower toilet only.

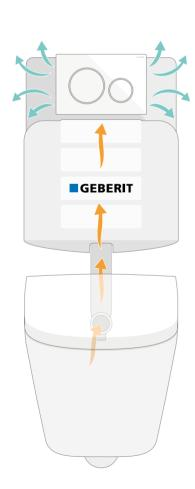


 $\sim$  26



#### COMFORT

### DUOFRESH MODULE



#### UNPLEASANT ODOURS IN THE TOILET ARE A THING OF THE PAST

It is completely normal to have an extractor fan over a hob in the kitchen to remove unpleasant odours and now the same principle is available in the bathroom. The Geberit DuoFresh module removes the air directly from the toilet, purifies it using a ceramic honeycomb filter and then returns it to the room. This is extremely effective, as it prevents unpleasant odours from spreading throughout the bathroom in the first place, rendering air fresheners, lighting matches and opening windows completely unnecessary. Thanks to a proximity sensor, the odour extraction switches on automatically as soon as someone sits down on the toilet. The odour extraction is a great idea for guest toilets, and this feature can be further enhanced by using the in-cistern sticks which add a subtle, fresh fragrance to the room.. The Geberit DuoFresh module can be easily installed in any Geberit Sigma cistern and can be combined with almost any flush plate from the Sigma range.

www.geberit.co.uk

÷**⊞**→:

EFFICIENT

The air is purified by the ceramic honeycomb filter.



QUIET

A quiet fan conveys the purified air back into the room.



ACCESSIBL

The ceramic honeycomb filter and insert for in-cistern sticks can be easily accessed via the flush plate.





SPACE-SAVING

## **SMART** STORAGE

Elegant surfaces, clean designs and elements that work beautifully with the ceramics; Geberit furniture transforms bathrooms into harmonious spaces.


Only high quality, moisture resistant materials and highly durable fittings are used. The Select Collection series comprises of a wide range of bathroom cabinets which will enhance any room layout. Further elements such as mirrors and mirror cabinets are available to complement each series. The collections incorporate many details including the clever arrangements of compartments; drawers that not only create practical storage space, but enhance the bathroom aesthetics.


www.geberit.co.uk

#### **DURABLE AND RELIABLE**

Geberit bathroom furniture is produced using high quality and moisture resistant wood based panels. Medium density fibreboard (MDF) is used, as well as high density chipboard, which prevents moisture damage. The edges are additionally sealed with PUR glue to prevent swelling.

STANDARD MATERIAL
Absorbs moisture like a sponge.





#### MOISTURE RESISTANT MATERIAL

Wood based panels designed for places with high humidity.



MOISTURE RESISTANT





## **EVOLUTION** OF THE BATHROOM

#### CHOOSE THE RIGHT SOLUTION FOR YOU

Do you remember when TVs were large, chunky and placed on a stand or cabinet? Now it's more likely to see them hung on a wall as it's not just technology that is constantly evolving, so too is furniture and home-product design. The latest must have for the bathroom is a back-to-wall or wall-hung toilet which transforms a room into a spacious, contemporary bathroom.



#### **CLOSE COUPLED**

A close coupled toilet is a more tradition solution. As you can see from the image the cistern is visible and sits on top of the pan, either with a lever or push button flush.

This is the ideal solution if you have a project with a modest budget.



#### BACK-TO-WALL

Back-to-wall toilets allow you to hide the cistern behind the wall, creating more space and reducing the amount of ceramic both on show, and to clean, in the bathroom.

To create this solution, you can pair any Geberit back-to-wall toilet with a Geberit concealed cistern, and flush plate, to complete the look.

Our Geberit flush plates allow you to access the cistern inside the wall for any repairs or maintenance.



#### WALL-HUNG

Wall-hung toilets free you from the bulky constraints of having a visible cistern sitting on the pan. They take up significantly less space, enabling you to add more storage solutions or allowing you to fit in that walk in shower you've always dreamed of.

Where space is at a premium, the use of a wall-hung option can liberate planning. The smart way to install sleek, modern looking wall-hung toilets is with Geberit Duofix frame systems which cleverly hide the cistern and frame behind the wall. You can also pair with a stylish flush plate of your choice.




## **DUOFIX** FRAMES

Strong, secure and flexible, our frame systems sit within the wall and are bolted to the floor, supporting the sanitaryware and keeping it firmly in place.

With Geberit Duofix frames it's easy to create a great contemporary look in any size bathroom or cloakroom with our range of frames. Whether you want to fit a toilet under a window or give your built-in furniture a refresh with a wall-hung toilet, there is a frame suitable for you.









With its contemporary design and ornate lines, the Geberit Smyle bathroom series creates a relaxing and positive bathroom ambience, and brings harmony and lightness into family and guest bathrooms. Available in a round and square design, Smyle achieves the highest level of convenience in the bathroom. A clear sense of order and efficient use of space makes Smyle the convenient choice for any bathroom design.









CLEANLINESS



## SMYLE AND SMYLE SQUARE WASHBASINS

#### **CAPTIVATING LIGHTWEIGHT APPEARANCE**

Ornate lines, harmonious shapes and narrow rims characterise the washbasins of the Geberit Smyle Square complete bathroom series. They provide an exciting contrast to the generous shelf surfaces at the rear of the washbasins. The profile handles of the washbasin cabinets mirror the design of the washbasins and underline the harmonious appearance. The washbasins are available in many different sizes, as well as a handrinse basin with and without a tap hole. Geberit Smyle Square offers a wide range of solutions to meet all requirements in the modern bathroom.










Lightweight in appearance, the Geberit Smyle round series stands out in any modern bathroom. The washbasins are characterised by sophisticated lines and harmonious shapes, which appear as an exciting contrast to the generous shelf surfaces.



## SMYLE SQUARE **BATHROOM FURNITURE**

#### MORE DESIGN FREEDOM IN THE BATHROOM

The washbasin cabinets, low cabinets, medium cabinets and wall shelf with towel hook can be mixed and matched to create a wide range of furniture combinations that optimally use the space in the bathroom and meet diverse furnishing wishes. As is standard at Geberit, high-quality materials, coated surfaces and modular elements are used and colour-adapted glass tops protect the shelf surfaces on the low cabinets.



Short projection toilet and furniture for smaller areas. Handy wall mounted box shelf and magnetic storage.





## SMYLE AND SMYLE SQUARE TOILETS AND BIDETS

Toilets and bidets continue the characteristically light design language and ensure a harmonious mix. The ceramic form of the toilets and bidets closely follows the design of the washbasins. The Geberit Smyle Square series offers a premium design solution for wall-hung and floor standing toilets and bidets, available in both round and square design. Geberit Rimfree® technology is integrated into the toilet pans. The slim toilet seats are available in two design versions, overlapping or sandwich.



Wall-hung toilet with overlapping seat.



Floor standing toilet with sandwich seat and bidet.



Close couple toilet with overlapping seat.



Soft closing



QuickRelease function for the

toilet seat

Rimfr

#### GEBERIT **SMYLE SQUARE** | RANGE OVERVIEW

#### **WASHBASINS**



450mm handrinse



500, 550, 600, 750, 900, 1200mm



1200mm double

#### **FURNITURE**



450, 500mm cabinet with door



550, 600, 750, 900, 1200mm cabinet with 2 drawers



Low cabinet with 2 drawers



Low cabinet short projection with open shelves



Low cabinet short projection



Semi-tall cabinet



Wall shelf & decorative feet



Draw inserts

#### WC'S



Rimfree® floor standing



Rimfree® wall-hung



Rimfree® short projection wall-hung

#### **BIDETS**



Floor standing



Wall-hung

#### GEBERIT **SMYLE** | RANGE OVERVIEW

#### **WASHBASINS**



550, 600, 650 & 700mm

#### **PEDESTALS**



Pedestals full and semi

#### WC'S



Rimfree® close coupled



Rimfree® wall hung

#### **BIDETS**



Wall-hung

#### **FINISHES**

gloss coated



coated



high-gloss coated

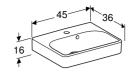


textured melamine



49



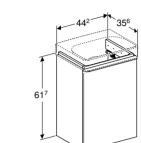


#### 45cm square handrinse washbasin

W 45 / D 36 / H 16cm

Visible overflow, can be installed with cabinet for handrinse basin.

Art. no.	Product Description	RRP ex VAT
500.222.01.1	Centred tap hole	£147.04

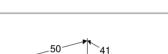


#### Cabinet for 45cm handrinse basin, with one soft closing mechanism door

W 44.2 / D 35.6 / H 61.7cm

Wall mounted, integrated handle, moisture resistant, delivered pre-assembled.

Art. no.	Product Description	RRP ex VAT
500.350.00.1	White right hand door	£365.21
500.350.JK.1	Lava right hand door	£365.21
500.350.JL.1	Sand grey right hand door	£365.21
500.350.JR.1	Hickory right hand door	£365.21
500.351.00.1	White left hand door	£365.21
500.351.JK.1	Lava left hand door	£365.21
500.351.JL.1	Sand grey left hand door	£365.21
500.351.JR.1	Hickory left hand door	£365.21



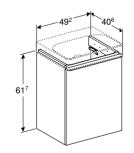


W 50 / D 41 / H 16cm

Visible overflow, can be installed with cabinet for basin.

Art. no.	Product Description	RRP ex VAT
500.256.01.1	Centred tap hole	£160.03





#### Cabinet for 50cm handrinse basin, with one soft closing mechanism door

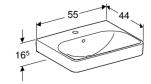
W 49.2 / D 40.6 / H 61.7cm

Wall mounted, integrated handle, moisture resistant, delivered pre-assembled.

Art. no.	Product Description	RRP ex VAT
500.363.00.1	White right hand door	£396.97
500.363.JK.1	Lava right hand door	£396.97
500.363.JL.1	Sand grey right hand door	£396.97
500.363.JR.1	Hickory right hand door	£396.97
500.364.00.1	White left hand door	£396.97
500.364.JK.1	Lava left hand door	£396.97
500.364.JL.1	Sand grey left hand door	£396.97
500.364.JR.1	Hickory left hand door	£396.97







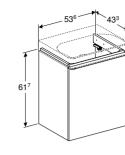
#### 55cm square washbasin

W 55 / D 44 / H 16.5cm

Visible overflow, can be installed with cabinet for basin.

Art. no.	Product Description	RRP ex VAT
500.259.01.1	Centred tap hole	£176.44
501.574.00.1	Without tap hole	£176.44





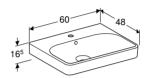
#### Cabinet for 55cm handrinse basin, with one soft closing mechanism door

W 44.2 / D 35.6 / H 61.7cm

Wall mounted, integrated handle, moisture resistant, delivered preassembled.

Art. no.	Product Description	RRP ex VAT
500.365.00.1	White right hand door	£428.75
500.365.JK.1	Lava right hand door	£428.75
500.365.JL.1	Sand grey right hand door	£428.75
500.365.JR.1	Hickory right hand door	£428.75
500.366.00.1	White left hand door	£428.75
500.366.JK.1	Lava left hand door	£428.75
500.366.JL.1	Sand grey left hand door	£428.75
500.366.JR.1	Hickory left hand door	£428.75





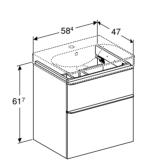
#### 60cm square washbasin

W 60 / D 48 / H 16.5cm

Visible overflow, can be installed with cabinet for basin.

Art. no	o. Produ	ict Description	RRP ex VAT
500.22	29.01.1 Centr	ed tap hole	£196.04





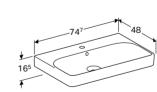
#### Cabinet for 60cm washbasin, with two soft closing mechanism drawers

W 58.4 / D 49 / H 61.7cm

Wall mounted, integrated handles, moisture resistant, delivered pre-assembled.

Art. no.	Product Description	RRP ex VAT
500.352.00.1	White	£673.25
500.352.JK.1	Lava	£673.25
500.352.JL.1	Sand grey	£673.25
500.352.JR.1	Hickory	£673.25





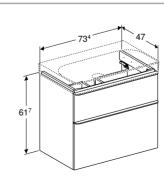
#### 75cm square washbasin

W 74.7 / D 48 / H 16.5cm

Visible overflow, can be installed with cabinet for basin.

Art. no.	Product Description	RRP ex VAT
500.249.01.1	Centred tap hole	£274.46





#### Cabinet for 75cm washbasin, with two soft closing mechanism drawers

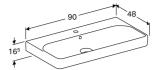
W 73.4 / D 47 / H 61.7cm

Wall mounted, integrated handles, moisture resistant, delivered pre-assembled.

Art. no.	Product Description	RRP ex VAT
500.353.00.1	White	£749.47
500.353.JK.1	Lava	£749.47
500.353.JL.1	Sand grey	£749.47
500.353.JR.1	Hickory	£749.47





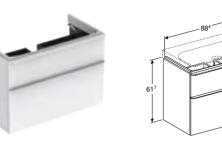


#### 90cm square washbasin

W 90 / D 48 / H 16.5cm

Visible overflow, can be installed with cabinet for washbasin.

Art. no.	Product Description	RRP ex VAT
500.251.01.1	Centred tap hole	£359.43
500.250.01.1	Without tap hole	£359.43
500.252.01.1	Right and left tap hole	£359.43



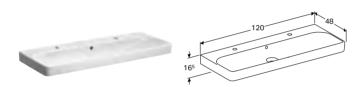
#### Cabinet for 90cm washbasin, with two soft closing mechanism drawers

W 88.4 / D 47 / H 61.7cm

Wall mounted, integrated handles, moisture resistant, delivered pre-assembled.

Art. no.	Product Description	RRP ex VAT
500.354.00.1	White	£841.58
500.354.JK.1	Lava	£841.58
500.354.JL.1	Sand grey	£841.58
500 354 IR 1	Hickory	£8/1 58



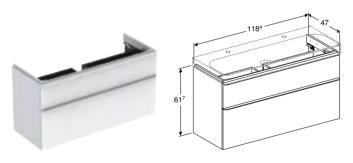


#### 120cm square washbasin

W 120 / D 48 / H 16.5cm

Visible overflow, can be installed with cabinet for washbasin.

Product Description	RRP ex VAT
Right and left tap hole	£457.44
Centred tap hole	£457.44
Without tap hole	£457.44
	Right and left tap hole Centred tap hole



#### Cabinet for 120cm handrinse basin, with two soft closing mechanism drawers

W 118.4 / D 47 / H 61.7cm

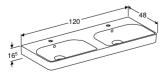
Wall mounted, integrated handles, moisture resistant,

delivered pre-assembled.

denvered pre decembled.			
Art. no.	Product Description	RRP ex VAT	
500.355.00.1	White	£1,111.48	
500.355.JK.1	Lava	£1,111.48	
500.355.JL.1	Sand grey	£1,111.48	
500.355.JR.1	Hickory	£1,111.48	







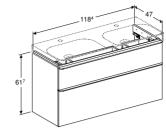
#### 120cm square double washbasin

W 120 / D 48 / H 8.5cm

Visible overflow, can be installed with cabinet for washbasin.

Art. no.	Product Description	RRP ex VAT		
500.223.01.1	Right and left tap hole	£619.19		
500.224.01.1	Without tap hole	£619.19		





#### Cabinet for 120cm double washbasin, with two soft closing mechanism drawers

W 118.4 / D 47 / H 61.7cm

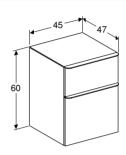
Wall mounted, integrated handles, moisture resistant,

delivered pre-assembled.

Art. no.	Product Description	RRP ex VAT
500.356.00.1	White	£1,111.48
500.356.JK.1	Lava	£1,111.48
500.356.JL.1	Sand grey	£1,111.48
500.356.JR.1	Hickory	£1,111.48







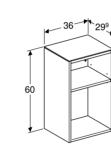
#### Low cabinet, with two soft closing mechanism drawers W 45 / D 47 / H 60cm

RRP ex VAT Art. no. **Product Description** 500.357.00.1 White £619.29 500.357.JK.1 Lava £619.29 500.357.JL.1 Sand grey £619.29



£619.29





#### Low cabinet short projection, with open shelves

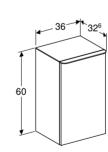
W 36 / D 29.9/ H 60cm

500.357.JR.1 Hickory

Art. no.	Product Description	RRP ex VAT
500.358.00.1	White	£279.47
500.358.JK.1	Lava	£279.47
500.358.JL.1	Sand grey	£279.47
500.358.JR.1	Hickory	£279.47








#### Low cabinet short projection

W 36 / D 32.6 / H 60cm

Art. no.	<b>Product Description</b>	RRP ex VAT
500.359.00.1	White right hand door	£374.72
500.359.JK.1	Lava right hand door	£374.72
500.359.JL.1	Sand grey right hand door	£374.72
500.359.JR.1	Hickory right hand door	£374.72
500.360.00.1	White left hand door	£374.72
500.360.JK.1	Lava left hand door	£374.72
500.360.JL.1	Sand grey left hand door	£374.72
500.360.JR.1	Hickory left hand door	£374.72







#### Semi-tall cabinet

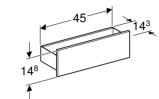
W 36 / D 29.9 / H 118cm

Wall mounted, push to open door, moisure resistant, delivered pre-assembled.

Art. no.	Product Description	RRP ex VAT
500.361.00.1	White	£524.00
500.361.JK.1	Lava	£524.00
500.361.JL.1	Sand grey	£524.00
500.361.JR.1	Hickory	£524.00







#### 450mm box shelf

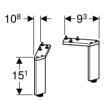
W 45 / D 14.3 / H 14.8cm

Wall mounted, delivered pre-assembled.

Art. no.	Product Description	RRP ex VAT
500.362.00.1	White	£184.19
500.362.JK.1	Lava	£184.19
500.362.JL.1	Sand grey	£184.19
500.362.JR.1	Hickory	£184.19





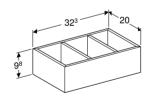


#### Square set of feet

Height adjustable.

**Art. no. RRP ex VAT** 500.367.00.1 £152.44





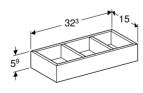
#### Square drawer insert high

W 32.3 / D 20 / H 9.8cm

H-partition suitable for Smyle furniture.

**Art. no. RRP ex VAT** 500.676.00.1 £50.82





#### Square drawer insert low

W 32.3 / D 15 / H 5.9cm

H-partition suitable for Smyle furniture.

**Art. no. RRP ex VAT** 500.677.00.1 £41.31





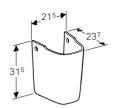
#### Square drawer insert low

W 32.3 / D 15 / H 5.9cm

 $\hbox{T-partition suitable for Smyle furniture}.\\$ 

**Art. no.** 500.678.00.1





#### Half pedestal for square handrinse basins

W 21.5 / D 23.7 / H 31.5cm

Easy fastening with Geberit fastening set Kerafix.

 Art. no.
 Product Description
 RRP ex VAT

 500.575.01.1
 White
 £77.28





#### Floor standing toilet, Rimfree®

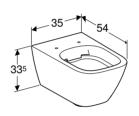
W 35 / D 54 / H 41cm

Back-to-wall, washdown toilet pan, 6/4 litre, hidden fastening.

 Art. no.
 Product Description
 RRP ex VAT

 500.840.00.1
 White
 £369.50





#### Wall-hung toilet, Rimfree®

W 35 /D 54 / H 33.5cm

Wall-hung fully shrouded toilet pan, 6/4 litre,

hidden fastening, Rimfree®.

Art. no.Product DescriptionRRP ex VAT500.208.01.1White£335.13





#### Wall-hung toilet with seat, Rimfree®

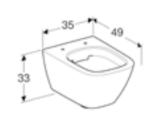
W 35.5/ D 54/H33cm

Wall-hung toilet, fully shrouded toilet pan, 6/4 litre, with hidden fastening, soft close quick release WC seat, Rimfree®

 Art. no.
 Product Description
 RRP ex VAT

 500.683.00.2
 White
 £477.67





#### Wall-hung toilet Rimfree®, short projection

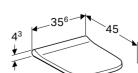
W 35 / D 49 / H 33 cm

Wall-hung fully shrouded, short projection toilet pan, 6/4 litre, hidden fastening.

 Art. no.
 Product Description
 RRP ex VAT

 500.379.01.1
 White
 £380.59





#### Toilet seat, wrap over

W 35.6 / D 45 / H 4.3cm

Hinges made of metal, slim design, overlapping lid.

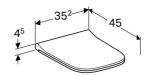
Art. no.	Product Description	RRP ex VAT
500.238.01.1	White	£137.50
500.237.01.1	White, soft closing	£171.07
500.687.01.1	White, soft closing, quick release	£198.37

54 55

RRP ex VAT

£41.31

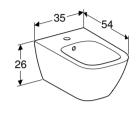




Toilet seat, sandwich W 35.2 / D 45 / H 4.5cm Hinges made of metal, slim design, sandwich lid.

Art. no.	Product Description	RRP ex VAT
500.239.01.1	White	£125.27
500.240.01.1	White, soft closing	£171.07
500.688.01.1	White, soft closing, quick release	£185.39





#### **Square wall-hung premium shrouded bidet** W 35 / D 54 / H 26cm

Art. no. **Product Description** RRP ex VAT 500.209.01.1 White £389.83






Floor standing bidet W 35 / D 54 / H 34.5cm

Back-to-wall, hidden fastening.

RRP ex VAT Art. no. **Product Description** 500.841.00.1 White £358.58









W 55 / D 48 / H 16.5cm Visible overflow.



Product Description
Centred tap hole

RRP ex VAT £148.50





60cm washbasin

W 60 / D 48 / H 16.5cm Visible overflow.

Art. no. Product Description 500.228.01.1 Centred tap hole

RRP ex VAT £163.36





65cm washbasin

W 65 / D 48 / H 17cm Visible overflow.

Art. no. Product Description 500.230.01.1 Centred tap hole

RRP ex VAT £179.72





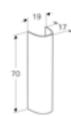
70cm washbasin

W 70 / D 48 / H 17cm Visible overflow.

Art. no. Product Description
500.248.01.1 Centred tap hole

RRP ex VAT £211.10





Full pedestal

W 19 / D 17 / H 70cm For use with Smyle 550 -700mm basins.

**Art. no. Produc** 501.449.00.6 White

Product Description

RRP ex VAT £63.02





Half pedestal

W 22.5 / D 30 / H 32.5cm For use with all Smyle 550-1200mm basins.

**Art. no.** 500.576.01.1

Product Description
White

RRP ex VAT £103.01





Floor standing toilet, for close-coupled exposed cistern,

 $\textbf{Rimfree}^{\text{@}}$ 

W 35 / D 64 / H 41cm

Washdown semi-shrouded toilet pan, multidirectional outlet, hidden fastening.

Art. no. Product Description 500.212.01.1 White

RRP ex VAT £303.22

Pictured with 500.219.01.1, both cistern and seat sold separately.





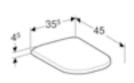
Exposed cistern, bottom water supply connection

W 37.5 / D 14.5 / H 43cm

Close coupled, dual flush 4/2.6 litre, water supply connection.

Art. no.	Product Description	RRP ex VAT
500.214.01.1	White	£172.27



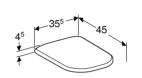


Toilet seat, overlapping lid

W 35.5 / D 45 / H 4.5cm Hinges made of metal.

Art. no.	Product Description	RRP ex VAT
500.235.01.1	White	£103.87
500.236.01.1	White, soft closing	£159.67
500.979.01.1	White, soft closing, quick release	£162.58






Square toilet seat

W 35.5 / D 45 / H 4.5cm Hinges made of metal.

Art. no.	Product Description	RRP ex VAT
500.233.01.1	White, soft closing	£159.67
500.980.01.1	White, soft closing, quick release	£162.58





The Geberit VariForm design concept is based on four basic geometric shapes; round, rectangle, oval and ellipse. Together with the VariForm bathroom furniture and its calm, understated design, the range now offers the creative freedom to design your bathroom exactly in line with your own individual wishes. Modular washbasin area solutions for absolute design freedom.



DESIGN





CLEANLINESS

USABILITY

## VARIFORM MODERN WASHBASINS

#### THE LATEST DESIGN TRENDS MADE VERSATILE AND ERGONOMIC

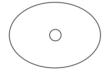
The streamlined rims of Geberit VariForm washbasins are the perfect match for cutting edge bathroom designs. The countertop and lay-on washbasins are available both with and without a tap hole bench.

The tap can be installed as a deck-mounted tap on the ceramic, or the base panel, or alternatively, as a wall-mounted tap on the prewall installation. All Geberit VariForm models feature a generous basin depth to ensure freedom of movement in ergonomic conditions. Made from high quality sanitary ceramic, the washbasins are scratchproof and resistant to cracks, as well as easy to care for.

GEBERIT VARIFORM WASHBASIN SHAPES















# VARIFORM WASHBASIN CABINETS FOR LAY-ON WASHBASINS

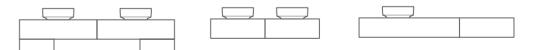
Washbasins can be added to the furniture in a number of combinations, giving you the flexibility to style your bathroom however you desire.



The interior can be used to its full potential thanks to drawers without a trap cut out.

#### FOR WASHBASIN AREAS WITH STYLE AND STORAGE SPACE

The calm, understated design of the Geberit VariForm washbasin cabinets gives the washbasin area a sense of lightness and perfectly complements their lean, modern design. The modular system permits flexible planning tailored to the space. The narrow washbasin cabinet is available in widths of 75 and 90cm, each with one drawer. The elements are additionally available as a set with a low cabinet of the same construction height, or in an L-shape with a larger low cabinet. If more storage space or two washbasins are required in the bathroom, different combinations can be connected with each other according to preference. The furniture comes in a wide range of design colours; white high-gloss coated, lava matt and hickory which blend in harmoniously with a wide range of styles.



#### GEBERIT **VARIFORM** | RANGE OVERVIEW

#### LAY-ON WASHBASINS



450mm round with overflow



600mm rectangular with overflow



550mm oval with overflow



550, 600mm elliptic with overflow



400mm round without overflow



550mm rectangular without overflow



550mm oval without overflow



550mm elliptic without overflow

#### **FURNITURE**



750, 900mm 1 drawer cabinets



1200, 1350mm 2 drawer cabinets



1200, 1350mm 3 drawer cabinets

### Scan for further product information

#### **FINISHES**



Lava matt



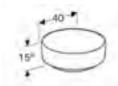




Hickory wood-textured melamine





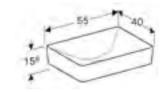


#### Round lay-on basin

Dia 40cm

Art. no. **Product Description** RRP ex VAT 500.768.01.2 No tap hole without overflow £249.03



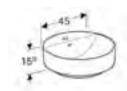


#### Rectangular lay-on basin

W 55 / D 40cm

RRP ex VAT Art. no. **Product Description** 500.779.01.2 No tap hole without overflow £286.39





Round lay-on basin

Dia 45cm

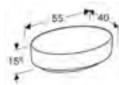
Art. no.	Product Description	RRP ex VAT
500.769.01.2	One tap hole with overflow	£249.03
500.770.01.2	One tap hole without overflow	£249.03





W 60 / D 45cm



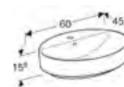


Oval lay-on basin

W 55 / D 40cm

Art. no.	Product Description	RRP ex VAT
500.771.01.2	No tap hole without overflow	£269.78



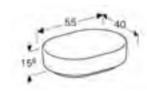


Oval lay-on basin

W 60 / D 45cm

Art. no.	Product Description	RRP ex VAT
500.772.01.2	One tap hole with overflow	£282.24
500.773.01.2	One tap hole without overflow	£282.24

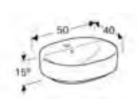




Elliptic lay-on basin W 55 / D 40cm

Art. no.	Product Description	RRP ex VAT
500.774.01.2	No tap hole without overflow	£278.09



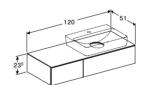


Elliptic lay-on basin

W 50 / D 40cm

Art. no.	Product Description	RRP ex VAT
500.775.01.2	One tap hole with overflow	£269.78
500.776.01.2	One tap hole without overflow	£269.78

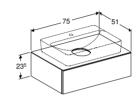




Rectangular lay-on basin

Art. no.	Product Description	RRP ex VAT
500.780.01.2	One tap hole with overflow	£298.83
500.781.01.2	One tap hole without overflow	£298.83





75cm cabinet for lay-on washbasin, with one drawer

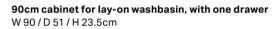
W 75 / D 51 / H 23.5cm

With integrated shelf surface and trap.

Art. no.	Product Description	RRP ex VAT
501.159.00.1	White	£1,018.44
501.160.00.1	Lava	£1,018.44
501.162.00.1	Hickory	£1,018.44
501.163.00.1	Oak	£1,018.44



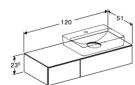




With integrated shelf surface and trap.

Product Description	RRP ex VAT
White	£1,135.35
Lava	£1,135.35
Hickory	£1,135.35
Oak	£1,135.35
	White Lava Hickory





120cm cabinet for lay-on washbasin, with two drawers

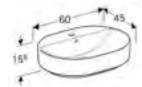
W 120 / D 51 / H 23.5cm

With integrated shelf surface and trap.

Art. no.	Product Description	RRP ex VAT
501.171.00.1	White	£1,776.60
501.172.00.1	Lava	£1,776.60
501.174.00.1	Hickory	£1,776.60
501.175.00.1	Oak	£1,776.60



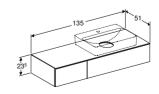




Elliptic lay-on basin W 60 / D 45cm

Art. no.	Product Description	RRP ex VA
500.777.01.2	One tap hole with overflow	£290.5
500.778.01.2	One tap hole without overflow	£290.5





135cm cabinet for lay-on washbasin, with two drawers

W 135 / D 51 / H 23.5cm

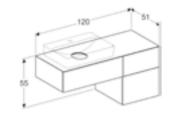
With integrated shelf surface and trap.

Art. no.	Product Description	RRP ex VAT
501.177.00.1	White	£1,919.93
501.178.00.1	Lava	£1,919.93
501.180.00.1	Hickory	£1,919.93
501.181.00.1	Oak	£1,919.93



71



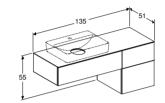


### **120cm cabinet for lay-on washbasin, with three drawers** W 120 / D 51 / H 55cm With integrated shelf surface and trap.

Art. no.	Product Description	RRP ex VAT
501.183.00.1	White	£1,965.19
501.184.00.1	Lava	£1,965.19
501.186.00.1	Hickory	£1,965.19
501.187.00.1	Oak	£1,965.19







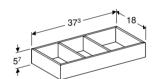
135cm cabinet for lay-on washbasin, with three drawers W 135 / D 51 / H 55cm

With integrated shelf surface and trap.

Art. no.	Product Description	RRP ex VAT
501.189.00.1	White	£2,108.53
501.190.00.1	Lava	£2,108.53
501.192.00.1	Hickory	£2,108.53
501.193.00.1	Oak	£2,108.53





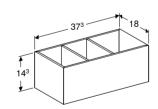


Square drawer insert low

W 18 / D 37.3 / H 5.7cm H-partition suitable for VariForm units.

Art. no. RRP ex VAT 501.156.00.1 £75.44






**Square drawer insert high** W 18 / D 37.3 / H 14.3cm H-partition suitable for VariForm units.

Art. no. 501.157.00.1


RRP ex VAT £82.99













The Geberit Renova Plan slim vanity basins offer a special sense of lightness, with a narrow circumferential rim, and are in line with the latest bathroom trends. Lots of storage space can also be created in every bathroom by adding washbasin cabinets and tall cabinets with a slim design. Elegant lines throughout the bathroom.









### RENOVA PLAN WASHBASINS

### A VARIETY OF BASINS AND FURNITURE WITH CLEAR LINES


Featuring ceramic appliances with a clear, angular design and an attractive bathroom furniture range, Geberit Renova Plan offers varying design options. The slim washbasins with a narrow circumferential rim are available in many different sizes and are in line with the latest bathroom trends. The design versions with a shelf on one, or both sides are a big plus for extra storage space. Attractive double washbasins are also available.



### RENOVA PLAN **FURNITURE**

While being rich in storage space, the Geberit Renova Plan washbasin cabinets are streamlined and light in appearance. They can be combined with high-level cabinets and smaller low cabinets in a variety of different ways. This creates bathrooms that suit your individual taste and space requirements.

The furniture range with integrated profile handles emphasises the clear lines. It is available in white and lava, as well as in light or dark hickory.



All bodies and fronts are made of moisture-resistant materials.



Plenty of room to store toiletries.





## RENOVA PLAN **BATHS**

Enjoying a bath in your own bathroom provides a moment of peace, relaxation and regeneration – one of the best ways to escape our everyday lives.

Geberit Renova Plan baths are available in a range of lengths and widths to fit into your bathroom perfectly.



### GEBERIT **RENOVA PLAN** | RANGE OVERVIEW

### **WASHBASINS WITH VANITY UNITS**



550, 600, 800 & 1000mm slim basin with one drawer vanity unit



1300mm slim double basin with 2 drawer vanity unit

### **FURNITURE**



Tall, medium & lower cabinets

Upper cabinet

### **BATHS**



1400, 1500, 1600, 1700 x 700mm 1600, 1700 x 7500mm 1800 x 800mm built in baths with feet

### **FINISHES**








Light hickory wood-textured foil



Hickory wood-textured foil









### 55cm slim basin and vanity unit

60cm slim basin and vanity unit

80cm slim basin and vanity unit

W 80 / D 48 / H 62.2cm

W 60 / D 48 / H 62.2cm

**Art. no.** 501.915.01.1

**Art. no.** 501.916.01.1

501.916.JK.1

501.916.00.1

501.916.JR.1

501.915.JK.1

501.915.00.1

501.915.JR.1

W 55 / D 48 / H 62.2cm

Wall mounted, handleless design, with concealed internal drawer.

Art. no.	Product Description	RRP ex VAT
501.914.01.1	Centred tap hole, White	£757.00
501.914.JK.1	Centred tap hole, Lava	£757.00
501.914.00.1	Centred tap hole, Light hickory	£757.00
501.914.JR.1	Centred tap hole, Hickory	£757.00

Wall mounted, handleless design, with concealed internal drawer.

Centred tap hole, Light hickory

Wall mounted, handleless design, with concealed internal drawer.

Centred tap hole, Light hickory

**Product Description** 

Centred tap hole, White

Centred tap hole, Hickory

Centred tap hole, Lava

**Product Description** 

Centred tap hole, White

Centred tap hole, Hickory

Centred tap hole, Lava



RRP ex VAT

£846.94

£846.94

£846.94

£846.94

RRP ex VAT

£1,145.04

£1.145.04

£1,145.04

£1,145.04





### Upper cabinet

W 39 / D 17.3 / H 70cm

Wall mounted, handleless design, with two integrated shelves.

Art. no.	Product Description	RRP ex VAT
501.920.01.1	White	£477.63
501.920.JK.1	Lava	£477.63
501.920.00.1	Light hickory	£477.63
501.920.JR.1	Hickory	£477.63





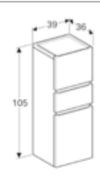
### Lower cabinet

W39/D36/H70cm

Wall mounted, handleless design, with two integrated shelves.

Art. no.	Product Description	RRP ex VAT
501.921.01.1	White	£517.36
501.921.JK.1	Lava	£517.36
501.921.00.1	Light hickory	£517.36
501.921.JR.1	Hickory	£517.36



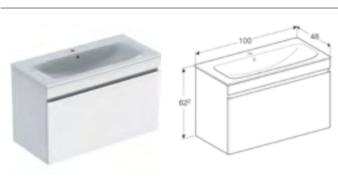




W 39 / D 36 / H 105cm

Wall mounted, handleless design with three shelves.

Art. no.	Product Description	RRP ex VAT
501.922.01.1	White	£677.44
501.922.JK.1	Lava	£677.44
501.922.00.1	Light hickory	£677.44
501.922.JR.1	Hickory	£677.44



### 100cm slim basin and vanity unit

W 100 / D 48 / H 62.2cm

Wall mounted, handleless design, with concealed internal drawer.

Art. no. 501.917.01.1 501.917.JK.1 501.917.00.1	Product Description Centred tap hole, White Centred tap hole, Lava Centred tap hole, Light hickory	RRP ex VAT £1,484.63 £1,484.63 £1,484.63
501.917.JR.1	Centred tap hole, Hickory	£1,484.63





### Tall cabinet

W39/D36/H180cm

Wall mounted, handleless design, with integrated shelves.

Art. no.	Product Description	RRP ex VAT
501.923.01.1	White	£895.46
501.923.JK.1	Lava	£895.46
501.923.00.1	Light hickory	£895.46
501.923.JR.1	Hickory	£895.46



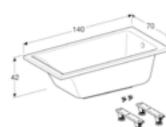
### 130cm slim double basin and vanity unit

W 130 / D 48 / H 62.2cm

Wall mounted, handleless design, with concealed internal drawer.

Art. no.	Product Description	RRP ex VAT
501.918.01.1	Centred tap hole, White	£1,920.09
501.918.JK.1	Centred tap hole, Lava	£1,920.09
501.918.00.1	Centred tap hole, Light hickory	£1,920.09
501.918.JR.1	Centred tap hole, Hickory	£1,920.09






### Rectangular bath with feet

Built in bath, with feet.

Bailt in Bath, With rect.			
Art. no.	<b>Product Description</b>	RRP ex VAT	
554.310.01.1	140cm x 70cm	£472.96	
554.311.01.1	150cm x70cm	£472.96	
554.312.01.1	160cm x 70cm	£472.96	
554.313.01.1	160cm x 75cm	£507.99	
554.314.01.1	170cm x 70cm	£472.96	
554.315.01.1	170cm x 75cm	£507.99	
554.316.01.1	180cm x 80cm	£560.55	





The Geberit Selnova Compact range offers ideal solutions for stylishly fitted out small bathrooms and ensuites. Pleasant freedom of movement.



DESIGN



CLEANLINESS



ACCESSIBILITY






### SELNOVA COMPACT WASHBASINS

### SMALL CAN BE BEAUTIFUL

The special Geberit Selnova Compact range offers ideal solutions for stylishly fitted out small bathrooms and guest toilets. As well as short projection toilets and bidets, the range includes handrinse basins with a compact depth and corner basins to save those crucial few centimetres which make such a difference in a small room.

The washbasin cabinets, available in white and grey gloss provide ample storage solutions when space is at a premium.



### SELNOVA COMPACT **TOILETS**

Available in a round and square design.









Ground

clearance



toilet seat





### GEBERIT SELNOVA COMPACT | RANGE OVERVIEW

### **HANDRINSE WASHBASINS**



360, 450mm



450mm short projection

### **WASHBASINS**



500, 550, 600, 650mm

### **FURNITURE**



500mm vanity with towel rail



450 & 700mm corner vanity





450, 500, 550 & 600mm vanity



450, 500, 550 & 600mm plinths



650mm vanity

Feet set

### WC'S



Premium round compact wall-hung



Round compact wall-hung Rimfree®



Compact back-to-wall Rimfree®



Compact close coupled Rimfree®



Rimfree® square compact & wall-hung

### **BIDETS**



Round compact wall-hung bidet



Square compact wall-hung bidet

### **FINISHES**







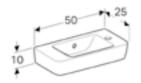
Light grey, high gloss coated



97

information

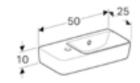




50cm washbasin W 50 / D 25 / H 10cm Visible overflow.

Art. no.	Product Description	RRP ex VAT
501.507.00.7	One tap hole	£115.83



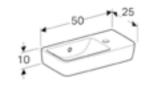


50cm washbasin with LH shelf space

W 50 / D 25 / H 10cm Visible overflow.

Art. no.	Product Description	RRP ex VAT
501 506 00 7	One tan hole with left hand shelf snace	£121 67





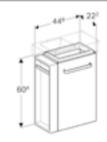
50cm washbasin with RH shelf space

W 50 / D 25 / H 10cm

Visible overflow.

Art. no.	Product Description	RRP ex VAT
501.513.00.7	One tap hole with right hand shelf space	e £121.67





Unit for 50cm handrinse basin, left hand towel rail W 44.8 / D 22.2 / H 60.4cm

Art. no.	<b>Product Description</b>	RRP ex VAT
501.495.00.1	Grey	£294.22
501.496.00.1	White	£294.22





Unit for 50cm handrinse basin, right hand towel rail W 44.8 / D 22.2 / H 60.4cm.

Art. no.	Product Description	RRP ex VAT
501.497.00.1	Grey	£294.22
501.498.00.1	White	£294.22



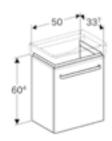


55cm washbasin

W 55 / D 37 / H 10cm Visible overflow.

Art. no.	Product Description	RRP ex VAT
501.509.00.6	One tap hole	£121.67
501.510.00.7	Two tap holes	£121.67

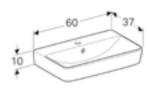




Unit for 55cm washbasin W 50 / D 33.7 / H 60.4cm

Art. no.	<b>Product Description</b>	RRP ex VAT
501.614.42.1	Grey	£308.92
501.614.01.1	White	£308.92





60cm washbasin W 60 / D 37 / H 10cm Visible overflow.


Art. no.	Product Description	RRP ex VAT
501.511.00.7	One tap hole	£127.75
501.512.00.7	Two tap holes	£127.75





Unit for 60cm washbasin W 55 / D 33.7 / H 60.4cm

**Product Description** Art. no. RRP ex VAT 501.615.42.1 Grey £324.35 501.615.01.1 White £324.35





RRP ex VAT **Product Description** 501.890.00.7 With central tap hole £157.12 501.892.00.7 Without tap hole £157.12



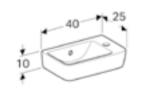


Unit for 65cm washbasin W 59.7 / D 39.7 / H 60.5cm

With two doors.

Art. no.	Product Description	RRP ex VAT
501.956.42.1	Grey	£415.95
501.956.01.1	White	£415.95





40cm handrinse washbasin

W 40 / D 25 / H 10cm Visible overflow.

Product Description	RRP ex VAT
Right tap hole	£84.11
Left tap hole	£84.11
	Right tap hole



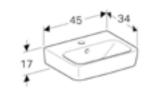


Unit for 40cm handrinse basin left hand and right hand

W 34.8 / D 22.2 / H 60.4cm

Art. no.	Product Description	RRP ex VAT
501.487.00.1	Grey	£209.00
501.488.00.1	White	£209.00





45cm handrinse washbasin

W 45 / D 34 / H 17cm Visible overflow.

Art. no.	Product Description	RRP ex VAT
501.515.00.6	One tap hole	£88.31
501.516.00.7	Two tap holes	£88.31





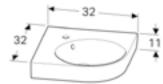
Unit for 45cm washbasin W 40 / D 31 / H 60.4cm

Art. no.	Product Description	RRP ex VAT
501.613.42.1	Grey	£219.44
501.613.01.1	White	£219.44









45cm\* round corner handrinse basin

W 32 / D 32 / H 11cm Visible overflow.

Art. no. **Product Description** 501.519.00.6 One tap hole

RRP ex VAT £91.21

\*dimension for corner to corner measurement



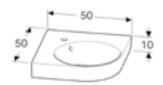


Unit for corner 45cm handrinse basin W 30 / D 30 / H 60.4cm

**Product Description** RRP ex VAT Art. no. 501.483.00.1 £302.60 Grey 501.484.00.1 White £302.60







70cm\* round corner washbasin

W 50 / D 50 / H 10cm Visible overflow.

**Product Description** RRP ex VAT Art. no. 501.508.00.7 One tap hole £115.83

\*dimension for corner to corner measurement

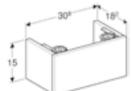




Unit for corner 70cm handrinse basin W 48.2 / D 48.2 / H 60.4cm

**Product Description** RRP ex VAT Art. no. 501.485.00.1 £391.73 Grey 501.486.00.1 White £391.73





Plinth for 40cm handrinse basin unit

W 30.8 / D 18.2 / H 15cm

Art. no. **Product Description** RRP ex VAT 501.586.00.1 Grey £45.99 501.587.00.1 White £45.99





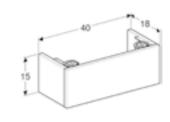


Plinth for 45cm washbasin unit

W 36 / D 27 / H 15cm

Art. no. **Product Description** RRP ex VAT 501.590.00.1 Grey £48.29 501.591.00.1 White £48.29





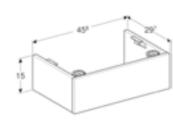
Plinth for 50cm handrinse basin unit

W 40 / D 18 / H 15cm

Art. no. **Product Description RRP ex VAT** 501.588.00.1 Grey £64.74 501.589.00.1 White £64.74







Plinth for 55cm washbasin unit

W 45.8 / D 29.7 / H 15cm

**Product Description** Art. no. Grey 501.592.00.1 501.593.00.1 White



£67.94

RRP ex VAT





Plinth for 60cm washbasin unit

W 51 / D 29.5 / H 15cm

Art. no. **Product Description** RRP ex VAT 501.594.00.1 Grey 501.595.00.1 White



£71.36

£71.36





Plinth for 45cm corner washbasin unit

W 37 / D 16.5 / H 15cm

Art. no. **Product Description** 501.598.00.1 Grey 501.599.00.1 White



£66.55

RRP ex VAT





Plinth for 70cm corner washbasin unit W 63 / D 26 / H 15cm

Art. no. **Product Description** 501.601.00.1 Grey 501.602.00.1 White



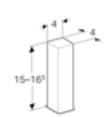
£36.78

101

£86.16

RRP ex VAT





Furniture feet set W4/D4/H15-16.5cm

Art. no. **Product Description** RRP ex VAT 500550000 Chrome plated





### Floor standing premium toilet, for close coupled cistern, Rimfree®

W 35.5 / D 60 / H 40cm Multidirectional outlet.

Art. no. **Product Description** RRP ex VAT 500.478.01.7 White £225.99

Pictured with 501.459.00.6, both cistern and seat sold separately.





Floor standing toilet, back-to-wall, Rimfree®

W 35.5 / D 48 / H 40cm Semi-shrouded.

Art. no. **Product Description** RRP ex VAT 500.394.01.7 £267.63 White

Seat sold separately.





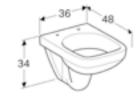
Wall-hung toilet, Rimfree®

W 35.5/D 48/H 34cm

Washdown toilet pan, short projection.

Art. no. **Product Description** RRP ex VAT 500.349.01.7 White £247.34 Seat sold separately.





Wall-hung toilet

W36/D48/H34cm Square design, short projection.

**Product Description** RRP ex VAT Art. no. 501.504.00.7 White £193.70 Seat sold separately





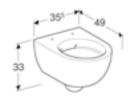
Wall-hung toilet, Rimfree®

W 35 / D 49 / H 34.5cm

Square design, short projection.

**Product Description** RRP ex VAT Art. no. 500.280.01.7 £262.43 White Seat sold separately.





Shrouded wall-hung toilet, Rimfree®

W 35.5 / D 49 / H 33cm

Washdown toilet pan, short projection, shrouded.

Art. no. **Product Description** RRP ex VAT 500.377.01.7 £337.65 White Seat sold separately





Square wall-hung bidet

W 35 / D 48 / H 34.5cm

Square design, short projection, one tap hole.

Art. no. **Product Description** RRP ex VAT 500.272.01.7 £177.22



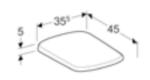


Wall-hung bidet

W 35.5 / D 48 / H 34.5cm Short projection, one tap hole.

**Product Description** RRP ex VAT 500.368.01.7 White £162.15





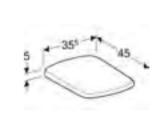
Toilet seat

W 35.5 / D 45 / H 5cm

Square design, white, metal hinges, for use with 501.504.00.7.

Art. no.	Product Description	RRP ex VAT
500.338.01.1	Standard close, top fix	£61.43
500.334.01.1	Soft close, top fix	£108.02
500.336.01.1	Soft close, quick release, top fix	£122.39





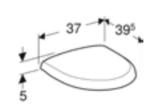
Square toilet seat

W 35.5 / D 45 / H 5cm

For use with 500.280.01.7, fastening from above.

Art. no.	Product Description	RRP ex VAT
501.928.01.1	Standard close	£61.43
501.929.01.1	Soft close	£108.02
501.930.01.1	Soft close, quick release	£122.39






Round toilet seat

W 37 / D 39.5 / H 5cm

For use with 500.394.01.7 and 500.478.01.7, fastening from above.

Art. no.	Product Description	RRP ex VAT
501.877.00.1	Standard close	£73.38
501.878.00.1	Soft close	£106.05
501.931.00.1	Soft close, quick release	£130.52





Geberit Selnova Square's modern, yet classic designs, blend harmoniously into any bathroom. This is in addition to many clever solutions for special requirements, making it very easy to turn an old bathroom into a modern space. Corners and edges, new highlights.







DESIGN

CLEANLINESS AC

ACCESSIBILITY



# SELNOVA SQUARE WASHBASINS & FURNITURE

### A CLEAN-LINED CONCEPT

The washbasins taper downwards to form a connection with the cabinets underneath, which are set noticeably further back. This approach enhances the slimline, light weight appearance of the bathroom series. The integrated, delicately curving profile handles mimic the curves formed by the fronts of the washbasins, emphasising the impression of lightness.

Modular side cabinets are available in a variety of shapes and sizes and with corresponding mirror cabinets for extra storage. The furniture is delivered fully preassembled, and available as either white high gloss or lava matt.





# SELNOVA SQUARE **TOILETS**

### SUITABLE TOILETS FOR EVERY CONSTRUCTION SITUATION

The Geberit Selnova Square design language follows through to the toilet and bidet options. The wide range of both wall-hung and floor-standing toilets offers a solution for every bathroom – including for cost-effective modernisations without complex structural modifications.





Soft closing



Ground clearance



QuickRelease function for the



Rimfree®



### GEBERIT **SELNOVA SQUARE** | RANGE OVERVIEW

### **HANDRINSE WASHBASINS**





45cm short projection



36, 45 & 50cm handrinse basins with cabinet, one door



59 & 78cm countertop washbasin with cabinet and washtop with two drawers

### **WASHBASINS**

36 & 45cm



50, 55, 60 & 65cm



55cm countertop



55cm semi-recessed

### **PEDESTALS**



Pedestals full & semi

### **WASHBASINS WITH VANITY UNITS**



55, 60, 80 & 100cm slim basin with 2 drawer vanity



55 & 60cm slim basin with 1 door vanity



80 & 100cm slim basin with 2 door vanity

### **FURNITURE**



65cm low cabinet with 1 door



### medium cabinet with 1 door

### **MIRRORS & MIRROR CABINETS**



60cm & 80cm mirrors



60 & 80cm mirror cabinet with 1 door



Lamp for mirror cabinet, chrome finish

### WCs



Rimfree® close coupled



Rimfree® close coupled fully back-to-wall



Rimfree® back-to-wall



Rimfree® & open rim wall-hung

Rimfree® wall-hung, semi-shrouded



Rimfree® wall-hung, fully-shrouded

### **BIDETS**



Back-to-wall



Wall-hung

### **FINISHES**



White, high Lava, matt coated gloss

coated

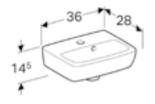


Light hickory, wood-textured







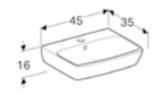


### 36cm handrinse washbasin

W 36 / D 28 / H 14.5cm Visible overflow.

Art. no.	Product Description	RRP ex VAT
501.469.00.6	One tap hole	£70.92
501.471.00.7	Two tap holes	£70.92





45cm handrinse washbasin

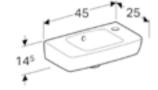
W 45 / D 35 / H 16cm Visible overflow.

 Art. no.
 Product Description
 RRP ex VAT

 501.473.00.6
 One tap hole
 £77.31

 501.474.00.7
 Two tap holes
 £77.31



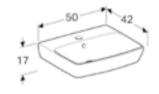


45cm handrinse basin, small projection, with shelf surface

W 45 / D 25 / H 14.5cm Visible overflow.

Art. no.	Product Description	RRP ex VAT
500.318.01.7	Right hand tap hole	£74.47
500.319.01.7	Left hand tap hole	£69.89





50cm washbasin

W 50 / D 42 / H 17cm Visible overflow.

Art. no.Product DescriptionRRP ex VAT501.460.00.6One tap hole£89.11



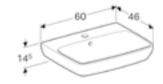


55cm washbasin

W 55 / D 44 / H 17.5cm Visible overflow.

Art. no. Product Description RRP ex VAT 501.462.00.6 One tap hole £98.66





60cm washbasin

W 60 / D 46 / H 14.5cm Visible overflow.

Art. no. Product Description RRP ex VAT 501.464.00.6 One tap hole £112.60



114

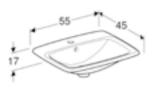


65cm washbasin

W 65 / D 48 / H 18cm Visible overflow.

Art. no. Product Description RRP ex VAT 501.465.00.7 One tap hole £129.29





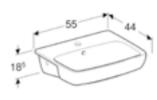
55cm countertop basin

W 55 / D 45 / H 17cm Visible overflow.

Art. no. Product Description 501.466.00.7 One tap hole

RRP ex VAT £124.28





55cm semi-recessed washbasin

W 55 / D 44 / H 18.5cm

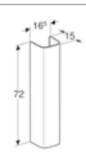
Visible overflow.

 Art. no.
 Product Description
 RRP ex VAT

 501.467.00.7
 One tap hole
 £176.82

 501.468.00.7
 Two tap holes
 £176.82





Full pedestal

W 16.5 / D 15 / H 72cm

For use with 65/55/50/45/36cm washbasins.

 Art. no.
 Product Description
 RRP ex VAT

 501.476.00.6
 White
 £66.18





Semi pedestal

W 25 / D 25.1 / H 30cm

For use with 45/50cm washbasins.

Art. no.Product DescriptionRRP ex VAT501.477.00.7White£67.14





Semi pedestal

W 27.5 / D 28.5 / H 32.5cm For use with 65/55/50cm washbasins.

 Art. no.
 Product Description
 RRP ex VAT

 501.455.00.6
 White
 £65.11





### 36cm set of handrinse basins with cabinet and one door W 36 / D 28 / H 65.2cm

Art. no.	Product Description	RRP ex VAT
502.742.00.1	White	£278.82
502.743.00.1	Lava	£278.82
502.744.00.1	Hickory	£278.82
502.745.00.1	Light hickory	£278.82





### 55cm slim basin and two drawer vanity unit

W 55 / D 50.2 / H 65.2cm

Art. no.	Product Description	RRP ex VAT
501.232.00.1	White	£575.37
501.233.00.1	Lava	£575.37
501.234.00.1	Hickory	£575.37
501.235.00.1	Light hickory	£575.37







### 45cm set of handrinse basins with cabinet and one door

W 45 / D 35 / H 64.9cm

Art. no.	Product Description	RRP ex VAT
502.746.00.1	White	£303.06
502.747.00.1	Lava	£303.06
502.748.00.1	Hickory	£303.06
502.749.00.1	Light hickory	£303.06





### 60cm slim basin and two drawer vanity unit

W 60 / D 50.2 / H 65.2cm

Product Description	RRP ex VA
White	£609.8
Lava	£609.8
Hickory	£609.8
Light hickory	£609.8
	White Lava Hickory





### 50cm set of handrinse basins with cabinet and one door

W 50 / D 42 / H 64.9cm

Art. no.	Product Description	RRP ex VAT
502.750.00.1	White	£339.01
502.751.00.1	Lava	£339.01
502.752.00.1	Hickory	£339.01
502.753.00.1	Light hickory	£339.01



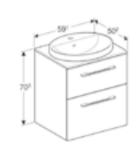


### 80cm slim basin and two drawer vanity unit

W 80 / D 50.2 / H 65.2cm

Art. no.	Product Description	RRP ex VA
501.240.00.1	White	£837.1
501.241.00.1	Lava	£837.1
501.242.00.1	Hickory	£837.1
501.243.00.1	Light hickory	£837.1





### 59cm set of countertop washbasins with cabinet and washtop and two drawers

W 59.1 / D 50.2 / H 70.3cm

Art. no.	<b>Product Description</b>	RRP ex VAT
502.868.00.1	White	£715.00
502.869.00.1	Lava	£715.00
502.870.00.1	Hickory	£715.00
502.871.00.1	Light hickory	£715.00





### $100\,\text{cm}$ slim basin and two drawer vanity unit

W 100 / D 50.2 / H 65.2cm

Art. no.	Product Description	RRP ex VA
501.244.00.1	White	£1,078.99
501.245.00.1	Lava	£1,078.99
501.246.00.1	Hickory	£1,078.99
501.247.00.1	Light hickory	£1,078.99





### 79cm set of countertop washbasins with cabinet and washtop and two drawers

W 79.1 / D 50.2 / H 70.3cm

Art. no.	Product Description	RRP ex VAT
502.872.00.1	White	£840.00
502.873.00.1	Lava	£840.00
502.874.00.1	Hickory	£840.00
502.875.00.1	Light hickory	£840.00





### $55 \text{cm}\,\text{slim}$ basin and one door vanity unit

W 55 / D 50.2 / H 65.2cm

t Description	RRP ex VAT
	£399.60
	£399.60
/	£399.60
ckory	£399.60
,	et Description y ickory







### 60cm slim basin and one door vanity unit

W 60 / D 50.2 / H 65.2cm

Art. no.	Product Description	RRP ex VAT
501.252.00.1	White	£423.58
501.253.00.1	Lava	£423.58
501.254.00.1	Hickory	£423.58
501.255.00.1	Light hickory	£423.58





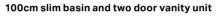


### 80cm slim basin and one door vanity unit

W 80 / D 50.2 / H 65.2cm

Art. no.	Product Description	RRP ex VAT
501.256.00.1	White	£613.92
501.257.00.1	Lava	£613.92
501.258.00.1	Hickory	£613.92
501.259.00.1	Light hickory	£613.92

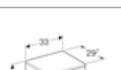




W 100 / D 50.2 / H 65.2cm

Art. no.	Product Description	RRP ex VAT
501.260.00.1	White	£799.94
501.261.00.1	Lava	£799.94
501.262.00.1	Hickory	£799.94
501.263.00.1	Light hickory	£799.94





### Low cabinet with one door

W 33 / D 29.7 / H 65cm

Art. no.	Product Description	RRP ex VAT
501.272.00.1	White	£303.27
501.273.00.1	Lava	£303.27
501.274.00.1	Hickory	£303.27
501.275.00.1	Light hickory	£303.27





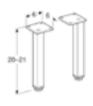
### Medium cabinet with one door

W 33 / D 29.7 / H 85cm

Product Description	RRP ex VAT
White	£341.17
Lava	£341.17
Hickory	£341.17
Light hickory	£341.17
	White Lava Hickory







### Set of feet

H 19.7 - 20.5cm

Art. no. **Product Description** RRP ex VAT 501.423.01.1 White £40.00





### 60cm mirror

W 60 / D 1cm / H 75cm

Art. no. RRP ex VAT £100.00 502.891.00.1



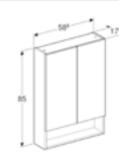


### 80cm mirror

W 80 / D 1cm / H 75cm

Art. no. RRP ex VAT 502.892.00.1 £120.00





### 58.8cm mirror cabinet, two doors

W 58.8 / D 17.5 / H 85cm

Art. no. **Product Description** RRP ex VAT 501.264.00.1 White £358.34 501.265.00.1 Lava £358.34 Hickory £358.34 501.266.00.1 501.267.00.1 Light hickory £358.34





### **78.8cm mirror cabinet, two doors** W 78.8 / D 17.5 / H 85cm

Art. no.	Product Description	RRP ex VAT
501.268.00.1	White	£433.78
501.269.00.1	Lava	£433.78
501.270.00.1	Hickory	£433.78
501.271.00.1	Light hickory	£433.78













Art. no. RRP ex VAT 501.280.00.1 £67.81





Floor standing toilet, for close coupled exposed cistern, Rimfree®

W 35 / D 68 / H 40cm Horizontal outlet, 6/4 litre or 4/2.6 litre.

RRP ex VAT Art. no. **Product Description** 501.563.01.7 £218.23 White

Pictured with 501.459.00.6, both cistern and seat sold separately.





Wall-hung toilet, Rimfree®

W 35 / D 53 / H 34cm

Horizontal outlet, 6/4 litre or 4/2.6 litre.

Art. no. **Product Description** RRP ex VAT 501.458.00.7 White £219.82

Seat sold separately





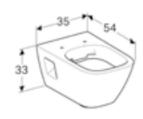
Floor standing toilet, back-to-wall for close coupled exposed cistern, Rimfree®

W 35/D 68/H 40cm Horizontal outlet, 6/4 litre.

Art. no. **Product Description** RRP ex VAT 500.489.01.7 White £246.62

Pictured with 501.459.00.6, both cistern and seat sold separately.





Wall-hung toilet, Rimfree®

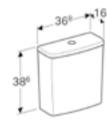
W 35 / D 54 / H 33cm

Semi-shrouded, horizontal outlet.

Art. no. **Product Description** RRP ex VAT 501.546.01.7 £309.99

Seat sold separately





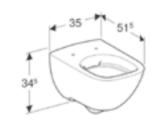
Exposed cistern, bottom water supply connection

W 36.8 / D 16 / H 38.6cm Close coupled dual flush 4/2.6 litre.

**Product Description** 

RRP ex VAT 501.459.00.6 White £118.40





Wall-hung toilet, Rimfree®

Fully shrouded toilet pan with hidden fastening, 6/4 litre.

**Product Description** RRP ex VAT Art. no. £325.50 502.726.00.1 White Seat sold separately





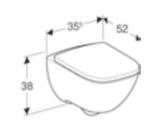
Floor standing toilet, back-to-wall, Rimfree®

W 35.5 / D 53 / H 40cm

Horizontal outlet, 6/4 litre or 4/2.6 litre.

Art. no. **Product Description** RRP ex VAT 501.564.01.7 White £254.45 Seat sold separately





Wall-hung toilet with seat, Rimfree®

W 35.5/D 52/ H 38cm

Fully shrouded toilet pan with hidden fastening, 6/4 litre, soft close quick release WC seat Rimfree®

**Product Description** RRP ex VAT Art. no. 502.727.00.1 White £426





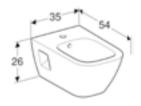
Wall-hung toilet

W 35 / D 53 / H 34cm Horizontal outlet, 6/4 litre or 4/2.6 litre.

RRP ex VAT Art. no. **Product Description** 501.457.00.6 White £160.05

Seat sold separately





Wall-hung bidet W 35 / D 54 / H 26cm Semi-shrouded, visible overflow

Art. no. Product 501.547.01.7 White **Product Description**  RRP ex VAT £244.23

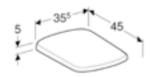




Floor standing bidet, back-to wall W 35 / D 53 / H 40cm Semi-shrouded

Art. no. Product 500.483.01.7 White RRP ex VAT **Product Description** £205.24



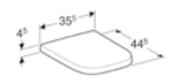


Toilet seat

W 35.5 / D 45 / H 5cm White, metal hinges.

Product Description	RRP ex VAT
Standard close, bottom fix	£58.51
Standard close, top fix	£61.43
Soft closing, top fix	£108.02
Soft closing, quick release, top fix	£122.39
	Standard close, bottom fix Standard close, top fix Soft closing, top fix

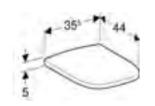




W 35.5 / D 44.5 / H 4.5cm For use with 501.546.01.7, white, metal hinges.

Art. no.	Product Description	RRP ex VAT
501.555.01.1	Standard close, top fix	£96.85
501.556.01.1	Soft closing, top fix	£154.97
501.557.01.1	Soft closing, quick release, top fix	£171.15






**Toilet seat** 

W 35 / D 44 / H 5cm Metal hinges, for fully shrouded pan.

Art. no.	Product Description	RRP ex VAT
502.725.00.1	Standard close, top fix	£147.00







With its classic lines, the Geberit Selnova series can be incorporated into any bathroom.

We have selected a simple and discreet design and brought the functionality to the fore. Geberit Selnova sets itself apart with its outstanding value for money, and the uncompromisingly high quality that has become synonymous with the Geberit brand.

Classically timeless, for every bathroom.







CLEANLINESS



ACCESSIBILITY



### SELNOVA WASHBASINS

### HARMONIOUS BATHROOMS FOR ALL ROOM SIZES

The design language of the Geberit Selnova washbasins is characterised by a naturally soft geometry with gentle curves. This showcases the softly curving inner basin and a slim basin edge. The large tap hole bench can transform into extra storage space. Both corner and semi-recessed basins are also available in the range.







### SELNOVA TOILETS AND BIDETS

### SUITABLE TOILETS FOR EVERY CONSTRUCTION SITUATION

Geberit Selnova toilets also feature classically soft curves. In order to offer modern solutions for every bathroom, they are available as wall-hung and floor standing models. With Rimfree® technology the toilet ceramic pans are particularly easy to look after.

Matching bidets are also available as wall-hung and floor standing models.







Soft closing

Ground

Quic



QuickRelease function for the toilet seat

Rimf

### GEBERIT **SELNOVA** | RANGE OVERVIEW

### **WASHBASINS**



36, 45, 50, 55, 60 & 65cm



41 & 59cm corner



55cm semi-recessed

### WCs

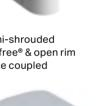




Shrouded Rimfree® wall-hung



Semi-shrouded Rimfree® & open rim close coupled



Shrouded Rimfree® back-to-wall



Rimfree® & open rim back-to-wall



Rimfree® & open rim wall-hung



Shrouded Rimfree® exposed fixings wall-hung



Shrouded Rimfree® raised height wall-hung

### **BIDETS**



Back-to-wall

### **PEDESTALS**

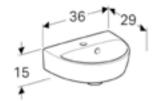


Pedestals full & semi









### 36cm handrinse washbasin

W 36 / D 29 / H 15cm Visible overflow.

Art. no.	Product Description	RRP ex VA
501.406.00.6	One tap hole	£67.5
501.407.00.7	Two tap holes	£67.5



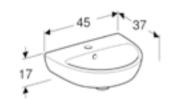


### 65cm washbasin

W 65 / D 50 / H 18.5cm Visible overflow.

Art. no.	Product Description	RRP ex VAT
500.297.01.7	One tap hole	£122.19
501.403.00.7	Two tap holes	£122.19



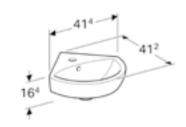


### 45cm handrinse washbasin

W 45 / D 37 / H 17cm Visible overflow.

Art. no.	Product Description	RRP ex VAT
501.408.00.6	One tap hole	£73.61
501.409.00.6	Two tap holes	£73.61



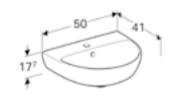


### 41cm corner washbasin

W 41.4 / D 41.2 / H 16.4cm Visible overflow.

Art. no.	Product Description	RRP ex VAT
501.445.00.7	One tap hole	£67.55



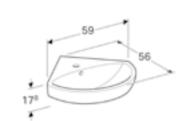


### 50cm washbasin

W 50 / D 41 / H 17.7cm Visible overflow.

Art. no.	Product Description	RRP ex VAT
501.048.00.6	One tap hole	£82.04
501.049.00.6	Two tap holes	£82.04



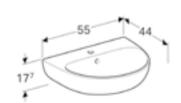


### 59cm corner washbasin

W 59 / D 56 / H 17.8cm Visible overflow.

Art. no.	Product Description	RRP ex VAT
501.050.00.7	One tap hole	£84.89





### 55cm washbasin

W 55 / D 44 / H 17.7cm Visible overflow.

Art. no.	Product Description	RRP ex VAT
501.060.00.6	One tap hole	£91.99
501 400 00 6	Two tan holes	£91 99





### 55cm semi-recessed washbasin

W 55 / D 44 / H 18.5cm Visible overflow.

Art. no.	Product Description	RRP ex VAT
501.404.00.6	One tap hole	£168.38
501.405.00.7	Two tap holes	£168.38



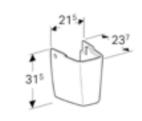


### 60cm washbasin

W 60 / D 48 / H 17.7cm Visible overflow.

Art. no.	Product Description	RRP ex VAT
501.401.00.6	One tap hole	£107.96
501.402.00.7	Two tap holes	£107.96





### Semi pedestal for handrinse basin

W 21.5 / D 23.7 / H 31.5cm

Includes fixings. For use with 45cm handrinse washbasin.

Art. no.	Product Description	RRP ex VAI
501.448.00.6	White	£75.03





Semi pedestal

W 27.5 / D 28.5 / H 32.5cm For use with 65/55/50cm washbasins.

 Art. no.
 Product Description
 RRP ex VAT

 501.455.00.6
 White
 £65.11



Full pedestal W 19 / D 17 / H 70cm

For use with 65/55/50cm washbasins and 50cm corner basin.

 Art. no.
 Product Description
 RRP ex VAT

 501.449.00.6
 White
 £63.02





Floor standing toilet, for close coupled exposed cistern

W 36 / D 67 / H 39cm

Horizontal outlet, 6/4 litre or 4/2.6 litre.

Art. no. Product Description RRP ex VAT 501.041.00.6 White £136.61 Pictured with 501.047.01.6, both cistern and seat sold separately.





Floor standing toilet, for close coupled exposed cistern

W 36 / D 67 / H 39cm Bottom outlet, 6/4 litre.

Art. no. Product Description RRP ex VAT
501.040.00.6 White £136.61
Pictured with 501.047.00.6, both cistern and seat sold separately.





Floor standing premium toilet, for close coupled exposed cistern

W 36 / D 68 / H 40cm Horizontal outlet, 6/4 litre or 4/2.6 litre.

 Art. no.
 Product Description
 RRP ex VAT

 501.042.00.6
 White
 £150.23

Pictured with 501.047.01.6, both cistern and seat sold separately.





Floor standing premium toilet, with close coupled exposed cistern, with seat

W 36 / D 68 / H 79cm

Horizontal outlet, 6/4 litre or 4/2.6 litre, standard close WC seat

 Art. no.
 Product Description
 RRP ex VAT

 501.754.00.6
 White
 £285.36





Floor standing premium toilet, for close coupled exposed cistern, Rimfree®

W 36/D 68/H 40cm

Horizontal outlet, 6/4 litre or 5/3 litre.

 Art. no.
 Product Description
 RRP ex VAT

 500.285.01.6
 White
 £198.33

Pictured with 501.047.01.6, both cistern and seat sold separately.





Floor standing premium toilet, for close coupled exposed cistern

W 35.6 / D 66.5 / H 40cm Bottom outlet, 6/4 litre.

 Art. no.
 Product Description
 RRP ex VAT

 500.151.01.7
 White
 £150.23

Pictured with 501.047.01.6, both cistern and seat sold separately.





Floor standing premium toilet, for close coupled exposed cistern,  $Rimfree^{\circledast}$ 

W 35.5 / D 66 / H 40cm Multidirectional outlet.

 Art. no.
 Product Description
 RRP ex VAT

 500.488.01.7
 White
 £208.95

Pictured with 501.047.01.6, both cistern and seat sold separately.





Exposed cistern, bottom water supply connection

W 36.5 / D 16.3 / H 38cm

Close coupled dual flush 4/2.6 or 6/4 litre

Art. no.Product DescriptionRRP ex VAT501.047.00.6White£112.77





Wall-hung toilet

W 35.8 / D 53 / H 33.2cm Horizontal outlet, 6/4 litre or 4/2.6 litre.

Art. no.Product DescriptionRRP ex VAT500.260.01.7White£152.46Seat sold separately





Wall-hung toilet with seat

W 36/D 53/ H 38cm Wall-hung toilet with exposed fixings, 6/4 litre, standard close WC seat

Art. no.Product DescriptionRRP ex VAT501.752.00.1White£179.91Seat sold separately





Wall-hung toilet with seat, Rimfree®

W 36/ D 53/ H 39cm

Toilet pan with exposed fixings, soft close quick release WC seat

Art. no. Product Description RRP ex VAT 501.751.00.1 White £285.36 Seat sold separately





Wall-hung toilet with seat, Rimfree®

W 36/D 53/ H 38cm

Fully shrouded toilet pan with hidden fastening, 6/4 litre, soft close quick release WC seat, Rimfree®

 Art. no.
 Product Description
 RRP ex VAT

 502.793.00.1
 White
 £393.75

Seat sold separately





Wall-hung toilet, Rimfree®

W 35.5 / D 53 / H 34cm

Art. no.Product DescriptionRRP ex VAT501.045.00.7White£209.35Seat sold separately





Floor standing toilet, fully shrouded, Rimfree®

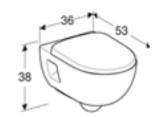
W 35.5 / D 53 / H 40cm

Fully shrouded toilet pan with hidden fastening, 6/4 litre.

Art. no.Product DescriptionRRP ex VAT502.294.00.7White£341.25

Seat sold separately





Wall-hung toilet with seat, Rimfree®

W 36/ D 53/ H 38cm

Semi-shrouded toilet pan with exposed fixings, 6/4 litre, soft close quick release WC seat Rimfree®

Art. no. Product Description RRP ex VAT 501.750.00.1 White £347.39 Seat sold separately





Floor standing shrouded toilet with seat, Rimfree®

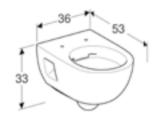
W 35.5 / D 53/ H 40cm

Fully shrouded toilet pan with hidden fastening, 6/4 litre, soft close quick release WC seat, Rimfree®

Art. no.Product DescriptionRRP ex VAT502.794.00.1White£414.75

Seat sold separately





Wall-hung toilet, Rimfree®

W 36 / D 53 / H 33cm

Semi-shrouded, suitable for top fix hinges only.

Art. no. Product Description RRP ex VAT 501.545.01.7 White £294.88 Seat sold separately





Floor standing toilet, back-to wall

W 35.5 / D 53 / H 40cm

Horizontal outlet, 6/4 litre or 4/2.6 litre.

Art. no.Product DescriptionRRP ex VAT501.043.00.6White£184.73Seat sold separately





Wall-hung toilet, Rimfree®

W 35.5 / D 53 / H 37cm

Raised seat height shrouded, suitable for top fix hinges only.

 Art. no.
 Product Description
 RRP ex VAT

 500.694.01.7
 White
 £551.07

Seat sold separately.





Floor standing toilet, back-to-wall Rimfree®

W 35.2 / D 53 / H 40cm Horizontal outlet.

 Art. no.
 Product Description
 RRP ex VAT

 500.393.01.7
 White
 £203.20

Seat sold separately

£203.20





Wall-hung toilet, Rimfree®

W 36 / D 53 / H 33cm

Fully shrouded toilet pan with hidden fastening, 6/4 litre.

Art. no.Product DescriptionRRP ex VAT502.293.00.7White£325.50Seat sold separately





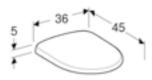
Floor standing bidet, back-to-wall

W 35 / D 53 / H 40cm

Hidden water supply connection, visible overflow, hidden fastening.

Art. no. Product Description RRP ex VAT 500.289.01.7 White £176.70

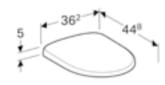




Toilet seat W 36 / D 45 / H 5cm Plastic, bottom fix hinges, white.

Art. no. Product Description
500.330.01.1 Standard close RRP ex VAT £50.21

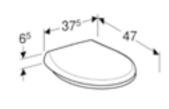




**Toilet seat** W 36.2 / D 44.8 / H 5cm White, metal hinges.

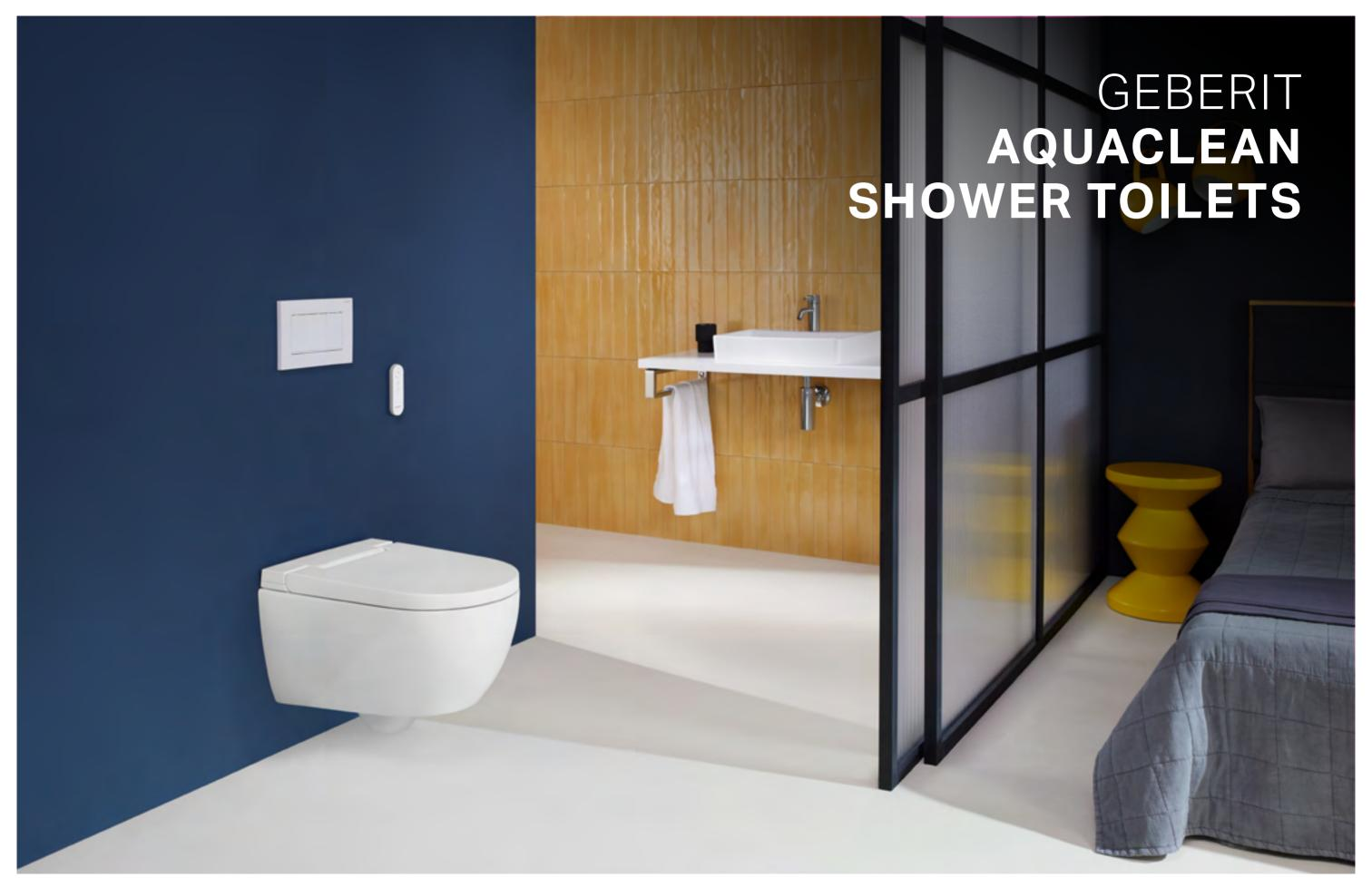
Product Description	RRP ex VAT
Soft closing, quick release, top fix	£122.39
Standard close, bottom fix	£55.70
Soft closing, top fix	£108.02
Standard close, top fix	£58.51
	Soft closing, quick release, top fix Standard close, bottom fix Soft closing, top fix





Family toilet seat W 37.5 / D 47 / H 6.5cm Soft close, quick release, top fix hinges

RRP ex VAT Art. no. **Product Description** 500.339.01.1 White £116.98





Water is an integral part of daily personal hygiene. It cleans, refreshes and brings a feeling of wellbeing. With the range of Geberit AquaClean models, from the simple to mount toilet enhancement, to the complete integrated toilet solution, you can also enjoy this comfort on the toilet. Decide for yourself how many additional pampering functions your shower toilet should offer. Geberit AquaClean, enjoy the feeling of freshness and cleanliness every day.

### **KeraTect®**

# GEBERIT AQUACLEAN TUMA SURPRISINGLY VERSATILE

The AquaClean Tuma is available as a complete toilet solution with a perfectly fitting Rimfree® ceramic pan and hidden connections for electricity and water, or as a toilet enhancement solution. This can also be combined with a variety of previously installed ceramic pans for your introduction into the world of shower toilets.

FEATURES OF AQUACLEAN TUMA COMFORT AND CLASSIC\*



WhirlSpray shower technology with five adjustable shower pressure settings



Rimfree® toilet ceramic pan



Individually adjustable spray arm position



Adjustable water spray temperature



Oscillating spray



Descaling function



Soft closing



Quick release function for the toilet lid



Energy-saving function



Geberit App

ADDITIONAL COMFORT FUNCTIONS OF AQUACLEAN TUMA COMFORT



Intuitive and clearly laid-out remote control



Gently cleaning lady wash



Toilet seat heating



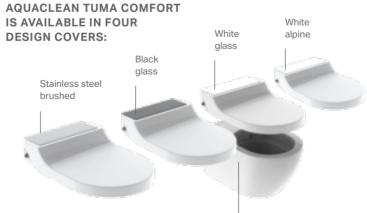
Drvei



Odour extraction



User detection



Geberit AquaClean Tuma toilet enhancement solution with standard toilet ceramic appliance.





### **ALBA**



Alba wall-hung

### **AQUACLEAN 4000**







Enhancement solution for standard ceramic pan.

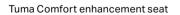
### **AQUACLEAN TUMA COMFORT**



Tuma Comfort wall-hung

### **TUMA ENHANCEMENT SOLUTION**







Tuma Classic enhancement seat

### **FINISHES**



COMFORT









Stainless steel brushed



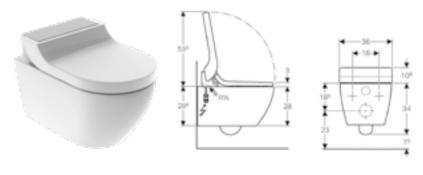


### Geberit AquaClean Alba

W 37.5 / D 48 / H 40.5 Complete wall-hung solution.

RRP ex VAT **Product Description** Art. no. 146.350.01.1 White £1,100.00

Design cover




### Geberit AquaClean Tuma Comfort

W 36 / D 55.3 / H 44.6cm Complete wall-hung solution.

Art. no.	Product Description	RRP ex VAT
146.290.11.1	White alpine	£2,838.06
146.290.SI.1	White glass	£2,881.74
146.290.SJ.1	Black glass	£2,881.74
146.290.FW.1	Stainless steel brushed	£2,910.84

Design cover



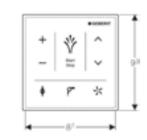


Art. no.	Product Description	RRP ex VAT
	•	
146.310.SI.1	White glass	£3,110.06
146.310.SJ.1	Black glass	£3,110.06
146.310.FW.1	Stainless steel brushed	£3,139.15
146.310.11.1	White alpine	£3,066.99



# WALL REMOTE - AVAILABLE AS AN OPTIONAL EXTRA



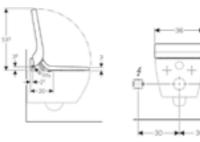


### Geberit wall remote for AquaClean Mera and Tuma W 8.7 / H 9.3cm

Art. no.	<b>Product Description</b>	RRP ex VAT
147.038.SI.1	White	£401.12
147.038.SJ.1	Black	£401.12

# **ENHANCEMENT SOLUTIONS**





### Geberit AquaClean Tuma Comfort

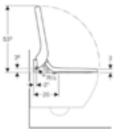
W 36 / D 52.3 / H 10.6cm Enhancement solution.

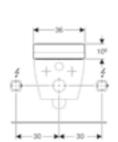
Art. no.	<b>Product Description</b>	RRP ex VAT
146.278.11.1	White alpine	£2,401.42
146.278.SI.1	White glass	£2,445.10
146.278.SJ.1	Black glass	£2,445.10
146 278 FW 1	Stainless steel brushed	£2 474 21

Design cover









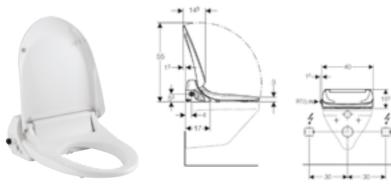
### Geberit AquaClean Tuma Classic W 36 / D 52.3 / H 10.6cm

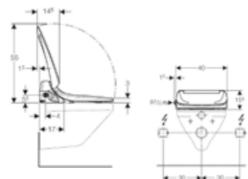
Enhancement solution.

Art. no.

RRP ex VAT **Product Description** White alpine £1,344.32

146.078.11.1



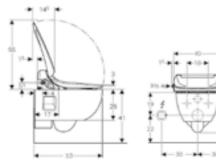


### Geberit AquaClean 4000 W 40 / D 50.5 / H 15.5cm

Enhancement solution.

Art. no. **Product Description** RRP ex VAT 146.132.11.1 White alpine £791.67





### Geberit Aqua Clean 4000 toilet enhancement solution with toilet ceramic

W 40 / D 52 / H 48.5cm

Enhancement solution and ceramic pan.

Art. no. **Product Description** RRP ex VAT 146.138.11.1 White alpine £1,178.00

## TOILET ENHANCEMENT SOLUTIONS



Water supply connection set for Geberit concealed cisterns 12 / 15cm

**Art. no. RRP ex VAT** 240.635.00.1 £124.45



Conventional water supply connection set for Geberit AquaClean toilet enhancement solutions

**Art. no. RRP ex VAT** 242.553.00.1 £42.25



Water supply connection set for Geberit concealed cisterns 8 / 12cm

**Art. no. RRP ex VAT** 249.801.00.1 £74.96



Reinforced braided hose for Geberit Sigma concealed cistern 8cm

**Art. no. RRP ex VAT** 242.413.00.1 £43.44



 ${\bf Concealed\ outlet\ for\ drywall\ and\ solid\ wall\ construction}$ 

 Art. no.
 RRP ex VAT

 242.001.00.1
 £28.84



For connecting Geberit AquaClean Tuma toilet enhancement solutions to exposed cisterns with left water supply connection

Art. no.	RRP ex VAT
147.034.00.1	£75.68
147.035.00.1	£101.88
147.036.00.1	£125.15
147.045.00.1	£38.50

# **TOILET COMPLETE SOLUTIONS**



Water supply connection set for Geberit concealed cisterns 12 / 15cm, for Geberit AquaClean toilet complete solutions

**Art. no. RRP ex VAT** 147.020.00.1 £78.89



Water supply connection set for Geberit concealed cisterns 8 / 12cm

**Art. no. RRP ex VAT** 249.801.00.1 £74.96



Reinforced braided hose for Geberit Sigma concealed cistern 8cm

**Art. no. RRP ex VAT** 242.413.00.1 £43.44



Geberit outlet mounting box


**Art. no. RRP ex VAT** 242.837.00.1 £93.53



Conventional water supply connection set for Geberit AquaClean Sela / Tuma

 Art. no.
 RRP ex VAT

 147.045.00.1
 £38.50





Geberit Monolith sanitary modules offer new possibilities for bathroom design. With elegant surfaces and surprising functions. For designer bathrooms.



# MONOLITH A SHINING LIGHT IN THE BATHROOM

### **FUNCTIONS FOR GREATER COMFORT**

The premium sanitary module Geberit Monolith Plus offers state-of-the-art flush technology for toilets. Flush actuation is triggered by gently pressing the sensor buttons. A discreet orientation light that you can configure in seven different colours according to your taste and mood also shows the way to the toilet at night. An integrated odour extraction unit absorbs odours directly in the toilets so that nothing can diminish the freshness of your bathroom.

### **GREATER DESIGN FLEXIBILITY**

The front cover is available in a range of finishes and colours. Finishes include concrete, slate-look stoneware and safety glass. The safety glass finish is available in; white, black, lava and sand grey.

The side cladding is beautifully matched to the desired front finish with an anodised colourless.

The side cladding is beautifully matched to the desired front finish with an anodised colourless aluminium cladding. This complements the white, sand grey and concrete look and cladding in black chrome to harmonise the lava, black and slate look finish variants.



OMING SOON

# GEBERIT MONOLITH | RANGE OVERVIEW

### MONOLITH



Floor standing Monolith 101cm



Floor standing Monolith 114cm



Wall-hung Monolith 101cm



Wall-hung Monolith 114cm



Wall-hung bidet Monolith 101cm

### **MONOLITH PLUS**



Floor standing Monolith Plus 101cm



Floor standing Monolith Plus 114cm



Wall-hung Monolith Plus 101cm



Wall-hung Monolith Plus 114cm

### **FINISHES**

SIDE CLADDING FRONT



Aluminium



Black aluminium



White glass

Lava glass

Sand grey glass Black glass







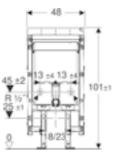
Slate



concrete







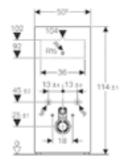
### **Geberit Monolith**

W 48.2 / D 10.6 / H 101cm

Floor standing toilet, height 101cm.

Art. no.	Product Description	RRP ex VAT
131.185.00.5	Monolith sanitary module	£901.65
131.190.00.1	Set of cistern lid with side claddings,	
	customer-specific: aluminium brushed	£283.51
131.191.00.1	Set of cistern lid with side claddings	
	customer-specific: black chrome /	
	aluminium brushed	£283.51





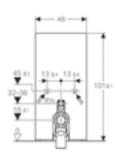
### **Geberit Monolith**

W 50.5 / D 10.6 / H 114cm Wall-hung toilet, height 114cm.

Art. no.	Product Description	RRP ex VAT
131.031.SI.5	White glass / aluminium	£1,381.86
131.031.JK.5	Lava glass / black chrome aluminium	£1,381.86
131.031.JL.5	Sand grey glass / aluminium	£1,381.86
131.031.JV.5	Stoneware concrete look / aluminium	£1,535.82
131.031.00.5	Stoneware slate look / black chrome	
	aluminium	£1,535.82
131.031.SJ.6	Black glass / black chrome aluminium	£1,381.86







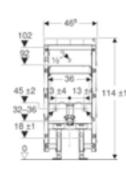
### **Geberit Monolith**

W 48.2 / D 10.6 / H 101cm

Floor standing toilet, height 101cm.

_	-	
Art. no.	Product Description	RRP ex VAT
131.002.SI.5	White glass / aluminium	£1,230.79
131.002.SL.5	Mint glass / aluminium	£1,160.80
131.002.JK.5	Lava glass / black chrome aluminium	£1,230.79
131.002.JL.5	Sand grey glass / aluminium	£1,230.79
131.002.SJ.6	Black glass / black chrome aluminium	£1,230.79
131.002.JV.5	Stoneware concrete look / aluminium	£1,383.52
131.002.00.5	Stoneware slate look /	
	black chrome aluminium	£1,383.52





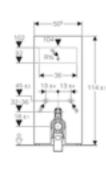
### **Geberit Monolith**

W 46.9 / D 9.7 / H 114cm

For wall-hung WC, height 114cm, customisable.

Art. no.	Product Description	RRP ex VAT
131.187.00.5	Geberit Monolith sanitary module	£1,027.29
131.194.00.1	Set of cistern lid with side claddings,	
	customer-specific: aluminium brushed	£300.05
131.195.00.1	Set of cistern lid with side claddings,	
	customer-specific: black chrome /	
	aluminium brushed	£300.05





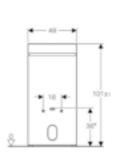


W 50.5 / D 10.6 / H 114cm

Floor standing toilet, height 114cm.

Art. no.	Product Description	RRP ex VAT
131.033.SI.5	White glass / aluminium	£1,381.86
131.033.JK.5	Lava glass / black chrome aluminium	£1,381.86
131.033.JL.5	Sand grey glass / aluminium	£1,381.86
131.033.JV.5	Stoneware concrete look / aluminium	£1,535.82
131.033.00.5	Stoneware slate look / black chrome	
	aluminium	£1,535.82
131.033.SJ.6	Stoneware slate look / black chrome	
	aluminium	£1,381.86





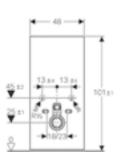
### **Geberit Monolith**

W 48.2 / D 10.6 / H 101cm Sanitary module for bidets.

Art. no.	Product Description	RRP ex VAT
131.030.SI.5	White glass / aluminium	£1,097.39
131.030.JL.5	Sand grey glass / aluminium	£1,097.39
131.030.JK.5	Lava glass / black chrome aluminium	£1,097.39
131.030.SJ.6	Black glass / black chrome aluminium	£1,097.39





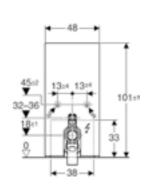


### **Geberit Monolith**

W 48.2 / D 10.6 / H 101cm Wall-hung toilet, height 101cm.

Art. no.	Product Description	RRP ex VAT
131.021.SI.5	White glass / aluminium	£1,230.79
131.021.SL.5	Mint glass / aluminium	£1,160.80
131.021.JK.5	Lava glass / black chrome aluminium	£1,230.79
131.021.JL.5	Sand grey glass / aluminium	£1,230.79
131.021.JV.5	Stoneware concrete look / aluminium	£1,383.52
131.021.00.5	Stoneware slate look /	
	black chrome aluminium	£1,383.52
131.021.SJ.6	Black glass / black chrome aluminium	£1,230.79





### **Geberit Monolith Plus**

W 48.2/ D 10.6 / H 101cm

Floor standing toilet, height 101cm.

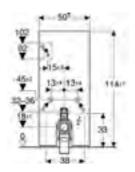
Art. no.	Product Description	RRP ex VAT
131.202.SI.7	White glass / aluminium	£2,181.83
131.202.JK.7	Lava glass / black chrome aluminium	£2,181.83
131.202.JL.7	Sand grey glass / aluminium	£2,181.83
131.202.JV.7	Stoneware concrete look / aluminium	£2,324.75
131.202.00.7	Stoneware slate look /	
	black chrome aluminium	£2,324.75
131.202.SJ.7	Black glass / black chrome aluminium	£2,181.83





163





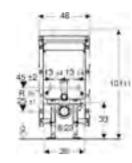
### Geberit Monolith Plus

W 50.5/ D 10.6 / H 114cm

Floor standing toilet, height 114cm.

Art. no.	Product Description	RRP ex VAT
131.233.SI.7	White glass / aluminium	£2,321.11
131.233.JK.7	Lava glass / black chrome aluminium	£2,321.11
131.233.JL.7	Sand grey glass / aluminium	£2,321.11
131.233.JV.7	Stoneware concrete look / aluminium	£2,464.33
131.233.00.7	Stoneware slate look /	
	black chrome aluminium	£2,464.33
131.233.SJ.7	Black glass / black chrome aluminium	£2,321.11





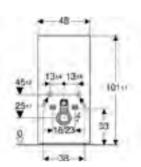
### **Geberit Monolith Plus**

W 48 / D 9.7 / H 101cm

For wall-hung WC, height 101cm, customisable.

Art. no.	Product Description	RRP ex VAT
131.186.00.5	Monolith Plus sanitary module	£1,576.25
131.192.00.1	Set of cistern lid with side claddings,	
	customer-specific: aluminium brushed	£727.05
131.193.00.1	Set of cistern lid with side claddings	
	customer-specific: black chrome /	
	aluminium brushed	£727.05



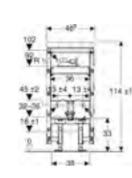


### **Geberit Monolith Plus**

W 50.5/ D 10.6 / H 101cm Wall-hung toilet, height 101cm.

Art. no.	Product Description	RRP ex VAT
131.221.SI.7	White glass / aluminium	£2,181.83
131.221.JK.7	Lava glass / black chrome aluminium	£2,181.83
131.221.JL.7	Sand grey glass / aluminium	£2,181.83
131.221.JV.7	Stoneware concrete look / aluminium	£2,324.75
131.221.00.7	Stoneware slate look /	
	black chrome aluminium	£2,324.75
131.221.SJ.7	Black glass / black chrome aluminium	£2,181.83





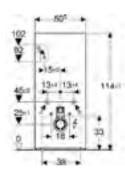
### **Geberit Monolith Plus**

W 46.9 / D 9.7 / H 114cm

For wall-hung WC, height 114cm, customisable.

Art. no.	Product Description	RRP ex VAT
131.188.00.5	Monolith Plus sanitary module	£1,701.86
131.196.00.1	Set of cistern lid with side claddings,	
	customer-specific: aluminium brushed	£743.58
131.197.00.1	Set of cistern lid with side claddings,	
	customer-specific: black chrome /	
	aluminium brushed	£743.58





### **Geberit Monolith Plus**

W 50.5/ D 10.6 / H 114cm Wall-hung toilet, height 114cm.

Art. no.	Product Description	RRP ex VAT
131.231.SI.7	White glass / aluminium	£2,321.11
131.231.JK.7	Lava glass / black chrome aluminium	£2,321.11
131.231.JL.7	Sand grey glass / aluminium	£2,321.11
131.231.JV.7	Stoneware concrete look / aluminium	£2,464.33
131.231.00.7	Stoneware slate look /	
	black chrome aluminium	£2,464.33
131.231.SJ.7	Black glass / black chrome aluminium	£2,321.11







The bathroom should be a reflection of both practicality and style. The Geberit Geo series provides a core range of framed shower enclosure products which deliver clear space saving solutions and outstanding value.

Excelling with its simple, stylish and practical design flexibility, Geo Showering offers quality and practicality in one enhanced solution.



PROFILE HANDLE DESIGN
Minimalistic profile handle design on all sliding partitions provides easy cleaning and increased stability.



PROCLEAN GLASS COATING
Proclean glass coating creates surface
tension, making the glass easier to clean
and also reducing the build up of water
marks, limescale and soap scum.



SPRING LOADED BUFFERS
Provide an enhanced cushioning effect
for improved acoustics when opening
and closing the shower door, as well as
smoother action when using the shower
enclosure.



GEO PIVOT DOOR

The pivot door is ideal where space is available for an outward opening door, and can be used in a recess or with a side panel. It features a robust rise and fall pivoting system which adds rigidity and durability to the door opening.



GEO SLIDING DOOR
The sliding door enclosure provides a very generous showering space. It can be used in a recess or, with the addition of a side panel, it can be positioned in a corner.



GEO QUADRANT
The quadrant enclosure provides a distinctive and welcoming corner shape, and creates a good sized showering area without taking up too much room.
Curved glass sliding doors are accessible from the front.



ROLLER SYSTEM
Enhanced traction across the upper and lower profiles of the shower enclosure, delivering improved acoustic benefits and a smoother door glide.



REVERSIBILITY

Doors and panels can be reversed for both left hand and right hand applications.



GLASS THICKNESS
6mm glass thickness as standard
across all enclosures with 8mm upgrade
available on sliding doors



GEO CORNER ENTRY
Sliding corner entry access doors
provide extra showering space and
make the corner entry enclosure an
excellent alternative to a quadrant.



GEO BATH SCREEN

Designed for an over bath shower.

The single panel bath screen hinges through 180° for easy access and cleaning. It can be fitted onto either a left or right hand wall.

### 6MM GLASS



760, 800 & 900mm Pivot Door



800 & 900mm Quadrant



800 & 900mm Corner Entry



760, 800 & 900mm Bifold Door



1000, 1100, 1200, 1400, 1500, 1600 & 1700mm Sliding Door





760, 800 & 900mm Side Panel



800mm Single Panel Bath Screen




1200,1400 & 1500mm Sliding Door



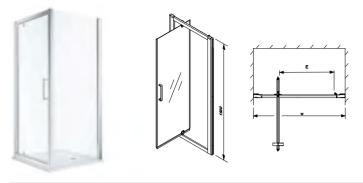
**8MM GLASS** 

800, 900, 1000, 1100, 1200 & 1400mm Walk-In Panel





# GEO PIVOT DOOR



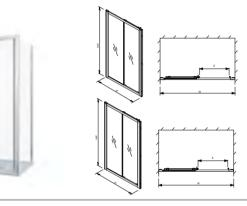
Art. no.	Product Description	RRP ex VAT
60.105.00.2	760mm Pivot Door, LH or RH	£313.46
60.115.00.2	800mm Pivot Door, LH or RH	£332.42
60.125.00.2	900mm Pivot Door, LH or RH	£361.28

# GEO BI FOLD DOOR



Art. no.	Product Description	RRP ex VAT
560.106.00.2	760mm Bifold Door, LH or RH,	
	6mm glass	£410.15
560.116.00.2	800mm Bifold Door, LH or RH,	
	6mm glass	£423.84
560.126.00.2	900mm Bifold Door, LH or RH,	
	6mm glass	£437.50

# GEO SLIDING DOOR



SLIDING DOOR 6MM THICK		
Art. no.	Product Description	RRP ex VAT
560.133.00.2	1000mm Sliding Door, LH or RH	£421.60
560.143.00.2	1100mm Sliding Door, LH or RH	£444.20
560.153.00.2	1200mm Sliding Door, LH or RH	£444.50
560.163.00.2	1400mm Sliding Door, LH or RH	£489.27
560.173.00.2	1500mm Sliding Door, LH or RH	£519.33
560.183.00.2	1600mm Sliding Door, LH or RH	£549.43
560.193.00.2	1700mm Sliding Door, LH or RH	£579.50

### SLIDING DOOR 8MM THICK

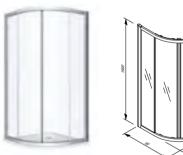
Art. no.	Product Description	RRP ex VAT
560.154.00.2	1200m Sliding Door, LH or RH	£680.25
560.164.00.2	1400mm Sliding Door, LH or RH	£691.85
560.174.00.2	1500mm Sliding Door, LH or RH	£703.28

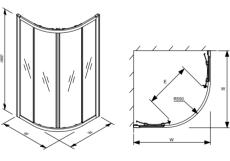
GEO WALK IN FLAT PANEL



Art. no.	Product Description	RRP ex VAT
560.119.00.2	800mm Walk in Flat Panel	
	8mm glass	£370.63
560.129.00.2	900mm Walk in Flat Panel	
	8mm glass	£404.70
560.139.00.2	1000mm Walk in Flat Panel	
	8mm glass	£445.83
560.149.00.2	1100mm Walk in Flat Panel	
	8mm glass	£457.72
560.159.00.2	1200mm Walk in Flat Panel	
	8mm glass	£469.61
560.169.00.2	1400mm Walk in Flat Panel	
	8mm glass	£481.50

# GEO QUADRANT





. no.	Product Description
0.111.00.2	Shower Enclosure Quada
	800mm 6mm
0.121.00.2	Shower Enclosure Quad
	000

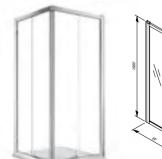
Product Description	RRP ex VAT
Shower Enclosure Quadrant	
800mm 6mm	£512.15
Shower Enclosure Quadrant	
900mm 6mm	£541.00

# GEO SIDE PANELS

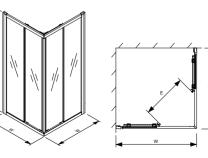


Art. no.	Product Description	RRP ex VAT
60.107.00.2	760mm Side Panel, LH or RH	£230.44
60.117.00.2	800mm Side Panel, LH or RH	£238.47
60.127.00.2	900mm Side Panel, LH or RH	£245.86

# GEO CORNER ENTRY



174

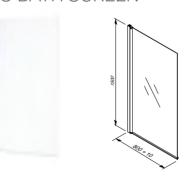


Art. no. 560.112.00.2 560.122.00.2

**Product Description** Shower Enclosure Corner Entry 800mm 6mm Shower Enclosure Corner Entry 900mm 6mm

RRP ex VAT £604.61 £617.20

# GEO BATH SCREEN



Art. no. 560.118.00.2

**Product Description** RRP ex VAT 1500mm x 800mm Single Panel Bath Screen, LH or RH

£219.35

ADDITIONAL PRODUCT

Art. no. **Product Description** 560.199.00.1 Geo extension profile 25mm for extra adjustment

**RRP ex VAT** 

£38.04





Illuminated mirrors and mirror cabinets are a real focal point in the bathroom. The Geberit Option series offers a comprehensive selection that provides the perfect soft light for your bathroom routine. **Creating washbasin centre pieces in any bathroom.** 



# OPTION MIRRORS AND MIRROR CABINETS

### **GLOWING EXAMPLES OF REFLECTIVE STYLE**

Illuminated mirrors and mirror cabinets from Geberit bring soft ambient lighting to the heart of the bathroom, creating a warm, homely atmosphere. The illuminated mirrors are equipped with two vertical light strips, creating dazzle free illumination, with larger mirrors also featuring a horizontal light strip at the top.

The Geberit Option mirror cabinets also include two horizontal light strips with individual sensor control switches. In addition, subtle washbasin lighting is also integrated on the bottom edge and is activated by a light-touch sensor switch with orientation light.

The cabinets impress both visually with their all-round mirroring and functionally with doors featuring internal mirrors, and a soft closing mechanism.

The elegant glass shelves are height adjustable. An interior power outlet is provided for hairdryers, electric toothbrushes and shavers.





# OPTION PLUS **MIRRORS AND MIRROR CABINETS**



Interior power outlet with USB connection: Overhead LED cover for soft ambient lighting. for recharging mobile devices.





Generous space for cosmetic items.



Practical: includes a built in magnifying mirror and a magnetic holder.



### OPTION



60, 80, 100, 120 & 140cm square illuminated mirror

### **OPTION ROUND**



50, 60, 75 & 90cm round illuminated miror

### **OPTION OVAL**



60/80cm oval illuminated mirror

### **OPTION PLUS**



40, 60, 75, 90, 105, 120, 135 & 160cm square illuminated mirror with direct and indirect lighting with and without lighting at the top



60mm Option Plus 2 door cabinet with functional and ambient lighting



90 & 120cm Option Plus 3 door cabinets with functional and ambient lighting

### **FINISHES**





Black matt aluminum











### 40cm Option Plus illuminated mirror

W 40 / D 3 / H 70cm

With direct and indirect lighting, dimmable and antimist function.

Art. no.	Product Description	RRP ex VAT
502.780.14.1	Black matt aluminium anodised	£929.25
502.780.00.1	Aluminium anodised	£903.00





### 120cm Option Plus illuminated mirror

W 120 / D 3 / H 70cm

With direct and indirect lighting, dimmable and antimist function.

Art. no.	Product Description	RRP ex VAT
502.785.14.1	Black matt aluminium anodised	£1,260.00
502.785.00.1	Aluminium anodised	£1,288.50





### 60cm Option Plus illuminated mirror

W 60 / D 3 / H 70cm

With direct and indirect lighting, dimmable and antimist function.

Art. no.	Product Description	RRP ex VAT
502.781.14.1	Black matt aluminium anodised	£960.75
502.781.00.1	Aluminium anodised	£934.50





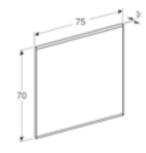
### 136cm Option Plus illuminated mirror

W 135/D3/H70cm

With direct and indirect lighting, dimmable and antimist function.

Art. no.	Product Description	RRP ex VAT
502.786.14.1	Black matt aluminium anodised	£1,428.50
502.786.00.1	Aluminium anodised	£1,401.75





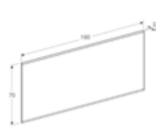
### 75cm Option Plus illuminated mirror

W 75 / D 3 / H 70cm

With direct and indirect lighting, dimmable and antimist function.

Art. no.	Product Description	RRP ex VAT
502.782.14.1	Black matt aluminium anodised	£1,044.75
502.782.00.1	Aluminium anodised	£1,013.25





### 160cm Option Plus illuminated mirror

W 160/D3/H70cm

With direct and indirect lighting, dimmable and antimist function.

Art. no.	Product Description	RRP ex VAT
502.787.14.1	Black matt aluminium anodised	£1,627.50
502.787.00.1	Aluminium anodised	£1,575.00





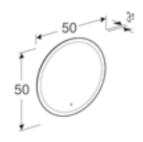
### 90cm Option Plus illuminated mirror

W 90 / D 3 / H 70cm

With direct and indirect lighting, dimmable and antimist function.

Art. no.	Product Description	RRP ex VAT
502.783.14.1	Black matt aluminium anodised	£1,113.00
502.783.00.1	Aluminium anodised	£1,081.50





### 50cm Option illuminated mirror

W 50 / D 3.5 / H 50cm

With direct and indirect lighting, dimmable.

**Art. no. RRP ex VAT** 502.796.00.1 £619.50





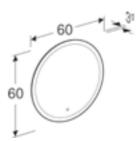
### 105cm Option Plus illuminated mirror

W 105 / D 3 / H 70cm

With direct and indirect lighting, dimmable and antimist function.

Art. no.	Product Description	RRP ex VAT
502.784.14.1	Black matt aluminium anodised	£1,170.75
502.784.00.1	Aluminium anodised	£1,139.25





### 60cm Option illuminated mirror

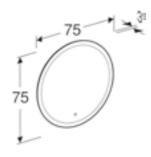
W 60 / D 3.5 / H 60cm

With direct and indirect lighting, dimmable.

 Art. no.
 RRP ex VAT

 502.797.00.1
 £703.50





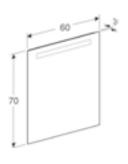
75cm Option illuminated mirror

W 75 / D 3.5 / H 75cm With direct and indirect lighting, dimmable.

**Art. no.** 502.798.00.1

**RRP ex VAT** £798.00





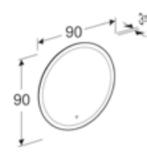
60cm Option illuminated mirror with lighting at the top

W 60 / D 3.2 / H 70cm

Mechanical switch, LED lighting.

Art. no. Product Description RRP ex VAT 502.805.00.1 Aluminium anodised £341.25





90cm Option illuminated mirror

W 90 / D 3.5 / H 90cm

With direct and indirect lighting, dimmable.

**Art. no.** 502.799.00.1

RRP ex VAT £913.50



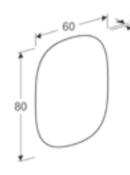
70cm Option illuminated mirror with lighting at the top

W 70 / D 3.2 / H 70cm

Mechanical switch, LED lighting.

Art. no. Product Description RRP ex VAT 502.806.00.1 Aluminium anodised £351.75





60/80cm Option illuminated oval mirror

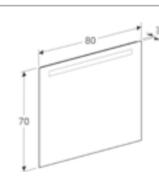
W 60 / D 3 / H 80cm

Can be installed as a 60cm or 80cm width mirror.

**Art. no.** 502.800.00.1

RRP ex VAT £456.75





80cm Option illuminated mirror with lighting at the top

W 80 / D 3.2 / H 70cm

Mechanical switch, LED lighting.

Art. no. Product Description RRP ex VAT 502.807.00.1 Aluminium anodised £367.50





40cm Option illuminated mirror with lighting at the top

W 40 / D 3.2 / H 70cm

Mechanical switch, LED lighting.

**Art. no.** 502.803.00.1

Product Description
Aluminium anodised

**RRP ex VAT** £309.75



90cm Option illuminated mirror with lighting at the top

W 90 / D 3.2 / H 70cm

Mechanical switch, LED lighting.

Art. no. Product Description RRP ex VAT 502.808.00.1 Aluminium anodised £378.00





50cm Option illuminated mirror with lighting at the top

W 50 / D 3.2 / H 70cm

Mechanical switch, LED lighting.

Art. no. Product Description
502.804.00.1 Aluminium anodised

RRP ex VAT £320.25



100cm Option illuminated mirror with lighting at the top

W 100 / D 3.2 / H 70cm

Mechanical switch, LED lighting.

Art. no. Product Description
502.809.00.1 Aluminium anodised

RRP ex VAT £420.00



120cm Option illuminated mirror with lighting at the top

W 120 / D 3.2 / H 70cm

Mechanical switch, LED lighting.

**Product Description** Art. no. 502.810.00.1 Aluminium anodised RRP ex VAT £446.25



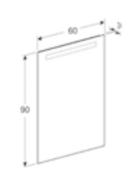
140cm Option illuminated mirror with lighting at the top

W 140 / D 3.2 / H 70cm

Mechanical switch, LED lighting.

**Product Description** RRP ex VAT Art. no. 502.811.00.1 Aluminium anodised £477.75





60cm Option illuminated mirror with lighting at the top

W 60 / D 3.2 / H 90cm

Mechanical switch, LED lighting.

Art. no. **Product Description** RRP ex VAT 502.812.00.1 Aluminium anodised £409.50





80cm Option illuminated mirror with lighting at the top

W80/D3.2/H90cm

Mechanical switch, LED lighting.

Art. no. 502.813.00.1

**Product Description** Aluminium anodised RRP ex VAT £441.00






100cm Option illuminated mirror with lighting at the top

W 100 / D 3.2 / H 90cm

Mechanical switch, LED lighting.

**Product Description** RRP ex VAT Art. no. 502.814.00.1 Aluminium anodised £488.25

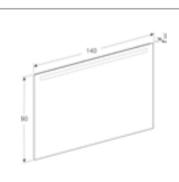


120cm Option illuminated mirror with lighting at the top W 120 / D 3.2 / H 90cm

Mechanical switch, LED lighting.

**Product Description** RRP ex VAT Art. no. 502.815.00.1 Aluminium anodised £551.25





140cm Option illuminated mirror with lighting at the top

W 140 / D 3.2 / H 90cm

Mechanical switch, LED lighting.

**Product Description** RRP ex VAT Art. no. 502.816.00.1 Aluminium anodised £609.00





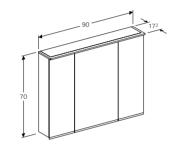
# 60cm option plus mirror cabinet with functional and ambient lighting, two doors

W 60 / D 17.2 / H 70cm

LED lighting, indirect lighting, touch sensor switch for the upper light, touch sensor switch for the bottom light, power socket, USB port, mirrored body, mirrored back side, doors mirrored on both sides, movable shelves. The Option Plus mirror cabinets also include a magnetic accessory holder.

**Art. no. RRP ex VAT** 500.595.P5.1 £961.25





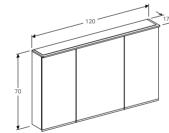
# $90\mbox{cm}$ option plus mirror cabinet with functional and ambient lighting, three doors

W 90 / D 17.2 / H 70cm

LED lighting, indirect lighting, touch sensor switch for the upper light, touch sensor switch for the bottom light, power socket, USB port, mirrored body, mirrored back side, doors mirrored on both sides, movable shelves. The Option Plus mirror cabinets also include a magnetic accessory holder.

**Art. no. RRP ex VAT** 500.596.P5.1 £1,159.32





# 120cm option plus mirror cabinet with functional and ambient lighting, three doors

W 120 / D 17.2 / H 70cm

LED lighting, indirect lighting, touch sensor switch for the upper light, touch sensor switch for the bottom light, power socket, USB port, mirrored body, mirrored back side, doors mirrored on both sides, movable shelves. The Option Plus mirror cabinets also include a magnetic accessory holder.

**Art. no. RRP ex VAT** 500.597.P5.1 £1,357.60







Design and functionality work in perfect harmony, with attractive concealed frames and beautiful flush plates suitable for your home.

Geberit Sigma, Omega, Kappa and Delta flush plates are the finishing touch for your bathroom. Combining visual elegance, beautiful finishes and innovative technology, they can be a reflection of your own individual style. All Geberit Duofix frames are stylishly concealed behind the wall to give your bathroom a sleek finish.

### IT'S ALL ABOUT THE FINISHING TOUCH.

Complete your concealed cistern or Duofix frame with a Geberit flush plate. With over 180 finishes available across our Sigma, Omega, Delta and Kappa ranges for you to choose from, you'll be able to find a flush plate to suit your personal style and taste.



### RECTANGULAR **FLUSH PLATES**



Geberit Sigma30



Geberit Sigma30 single flush



Geberit Sigma50



Geberit Sigma50



Geberit Sigma70



Geberit Omega30



Geberit Omega60



Geberit Kappa50



Geberit Delta35













ROUND **FLUSH PLATES** 







Geberit Sigma20





Geberit Omega20



Geberit Kappa20



Geberit Kappa21



Geberit Delta25



TOUCHLESS **FLUSH PLATES AND PUSH BUTTONS** 



Geberit Sigma10



Geberit Sigma10 touchless and manual



Geberit Sigma80



Geberit Type10 flush button




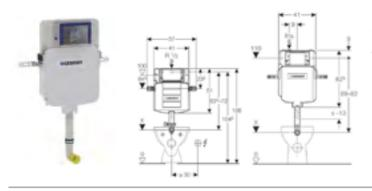
**ROUND REMOTE PUSH BUTTONS** 



Geberit Sigma flush button







### Geberit Sigma concealed cistern, 6/3 litres

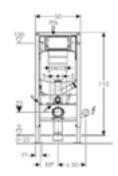
Art. no.	Product Description F	RP ex VAT
109.792.00.1	8cm cistern, installation height 120cm	£254.95
109.309.00.5	12cm cistern, installation height 108cm	£199.62



### Geberit Duofix toilet frame with Sigma cistern 8cm

Art. no.	Product Description	RRP ex VA
111.799.00.3	Installation height 114cm	£514.63

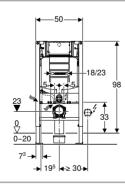




### Geberit Duofix toilet frame with Sigma cistern 12cm

Art. no.	Product Description	RRP ex VAT
111.383.00.3	Includes drainage and brackets, 112c	m £434.01



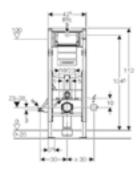


### Geberit Duofix toilet frame with Sigma cistern 12cm

Art. no.	Product Description	RRP ex VAT
111.911.00.3	Installation height 98cm	£395.44








### Geberit Duofix toilet frame with Sigma cistern 12cm

Art. no.	Product Description	RRP ex VAT	
111.352.00.5	Less-abled installation, 112cm	£560.56	

# RECTANGULAR



# Geberit Sigma30 W 24.6 / D 1.2 / H 16.4cm

W 24.67D 1.27H 16.4CM			
Art. no.	Product Description	RRP ex VAT	
115.883.KJ.1	White / gloss chrome / white	£112.48	
115.883.KK.1	White / gold-plated / white	£123.79	
115.883.KH.1	Gloss chrome / matt chrome /		
	gloss chrome	£139.27	
115.883.KM.1	Black / gloss chrome / black	£123.79	
115.883.JQ.1	Anti-fingerprint coating: matt chrome /		
	gloss chrome / matt chrome	£119.43	
115.883.JT.1	Anti-fingerprint coating: matt white /		
	gloss chrome / matt white	£119.43	
115.883.14.1	Anti-fingerprint coating: matt black /		
	gloss chrome / matt black	£119.43	
115.883.11.1	White / matt white / white	£132.69	
115.883.01.1	Anti-fingerprint coating: matt white /		
	white / matt white	£183.24	
115.883.16.1	Anti-fingerprint coating: matt black /		
	black / matt black	£183.24	
115.883.DW.1	Black / matt black / black	£132.69	






**Geberit Sigma30** W 24.6 / D 1.2 / H 16.4cm.

For stop-and-go flush, screwable

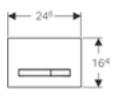
Art. no.	Product Description	RRP ex VAT
115.893.KJ.1	White / gloss chrome / white	£201.16
115.893.KX.1	Chrome brushed / gloss chrome /	
	chrome brushed	£232.10
115.893.KY.1	Gloss chrome / chrome brushed /	
	gloss chrome	£232.10
115.893.JT.1	Anti-fingerprint coating: matt white /	
	gloss chrome/matt white	£199.05
115.893.14.1	Anti-fingerprint coating: matt black	
	/ gloss chrome / matt black	£199.05



**Geberit Sigma50** W 24.6 / D 1.16 - 1.36 / H 16.4cm

W 24.07 D 1.10 - 1.307 H 10.4CIII				
Art. no.	Product Description	RRP ex VAT		
115.788.11.2	White alpine / chrome plated	£253.57		
115.788.DW.2	Jet black RAL 9005 / chrome plated	£253.57		
115.788.21.2	Gloss chrome plated / chrome plated	£416.58		
115.788.GH.2	Brushed chrome / chrome plated	£416.58		
115.788.SD.2	Smoked glass reflective / chrome plate	d £314.89		
115.788.00.2	Customisable / chrome plated	£248.01		
115.788.JM.2	Slate glass / chrome plated	£416.58		
115.788.JK.2	Lava glass / chrome plated	£314.89		
115.788.JL.2	Sand grey glass / chrome plated	£314.89		
115.788.JV.2	Concrete effect / chrome plated	£416.58		
115.788.JX.2	Black walnut / chrome plated	£599.37		
115.788.00.1	Customer specific / customised	£248.01		



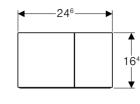


### Geberit Sigma50 - Metal finish Red Gold

W 24.6 / D 1.16 - 1.36 / H 16.4cm

	1.0071110.10111	
Art. no.	Product Description	RRP ex VAT
115.670.11.2	Red gold / white	£508.69
115.670.DW.2	Red gold / black	£508.69
115.670.JM.2	Red gold / mustang slate	£691.91
115.670.JV.2	Red gold / concrete look	£691.91
115.670.JX.2	Red gold / black walnut	£881.14
115.670.00.2	Red gold / customised	£502.74





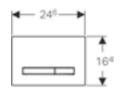
### Geberit Sigma70

W 24.6 / D 1.1 / H 16.4cm

Art. no.	Product Description	RRP ex VAT
115.622.JK.1	Glass lava	£449.82
115.622.JL.1	Glass sand grey	£449.82
115.622.SJ.1	Glass black	£449.82
115.622.FW.1	Stainless steel	£494.61
115.622.14.1	Stainless steel black matt painted	£494.61
115.622.SI.1	Glass white	£449.82
115.622.JT.1	Stainless steel white matt painted	£494.61







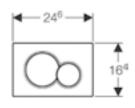
### Geberit Sigma50 - Metal finish Black Chrome

W 24.6 / D 1.16 - 1.36 / H 16.4cm

Art. no.	Product Description	RRP ex VAT
115.671.11.2	Black chrome / white	£508.69
115.671.DW.2	Black chrome / black	£508.69
115.671.JM.2	Black chrome / mustang slate	£691.91
115.671.JV.2	Black chrome concrete look	£691.91
115.671.JX.2	Black chrome / black walnut	£881.14
115.671.00.2	Black chrome / customised	£502.74



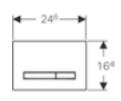
ROUND



**Geberit Sigma01** W 24.6 / D 1.3 / H 16.4cm

Art. no.	Product Description	RRP ex VAT
115.770.11.5	White alpine	£69.21
115.770.DW.5	Jet black RAL 9005	£84.32
115.770.21.5	Gloss chrome	£81.30
115.770.KA.5	Gloss chrome / matt chrome	£98.57
115.770.DT.5	Fine brass galvanised	£323.17
115.770.LA.5	White/ yellow / green	£126.92
115.770.LB.5	White / blue / red	£126.92
115.770.JQ.5	Anti-fingerprint coating: matt chrome	£78.28

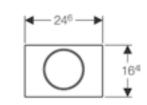




# Geberit Sigma50 - Metal finish Brass W 24.6 / D 1.16 - 1.36 / H 16.4cm

W 24.07 D 1.10 - 1.30711 10.4cm			
	Art. no.	Product Description	RRP ex VAT
	115.672.11.2	Brass / white	£508.69
	115.672.DW.2	Brass / black	£508.69
	115.672.JM.2	Brass / mustang slate	£691.91
	115.672.JV.2	Brass / concrete look	£691.91
	115.672.JX.2	Brass / black walnut	£881.14
	115.672.00.2	Brass / customised	£502.74



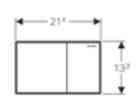


### Geberit Sigma10

W 24.6 / D 1.4 / H 16.4cm

Art. no.	Product Description	RRP ex VAT
115.758.KJ.5	White / gloss chrome / white	£93.95
115.758.KK.5	White / gold-plated / white	£116.15
115.758.KH.5	Gloss chrome / matt chrome /	
	gloss chrome	£127.81
115.758.KM.5	Black / gloss chrome / black	£116.15
115.758.SN.5	Stainless steel brushed / polished /	
	brushed	£190.59
115.758.JT.5	Anti-fingerprint coating: matt white /	
	gloss chrome / matt white	£192.42
115.758.14.5	Anti-fingerprint coating: matt black /	
	gloss chrome / matt black	£192.42
115.787.SN.5	Anti-fingerprint coating & anti-vandal	
	stainless steel: brushed / polished /	
	brushed	£240.33
115.758.JQ.5	Anti-fingerprint coating: matt chrome	/
	gloss chrome / matt chrome	£127.80



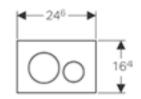


### Geberit Sigma60

W 21.4 / D 2.4 - 5 / H 13.2cm

Art. no.	Product Description	RRP ex VAT
115.640.SI.1	White glass / gloss chrome plated	£541.60
115.640.SJ.1	Black glass / gloss chrome plated	£541.60
115.640.JK.1	Lava / gloss chrome plated	£541.60
115.640.JL.1	Sand grey / gloss chrome plated	£541.60
115.640.GH.1	Chrome brushed / gloss chrome plated	£541.60



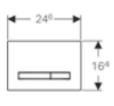


### Geberit Sigma20

W 24.6 / D 1.2 / H 16.4cm

Art. no.	Product Description	RRP ex VAT
115.882.KJ.1	White / gloss chrome / white	£100.58
115.882.KK.1	White / gold-plated / white	£116.07
115.882.KH.1	Gloss chrome / matt chrome / gloss chrom	e £131.51
115.882.KM.1	Black / gloss chrome / black	£116.07
115.882.SN.1	Stainless steel brushed / polished / brushe	ed £201.54
115.882.11.1	White / matt white / white	£119.43
115.882.DW.1	Black / matt black / black	£119.43
115.882.JQ.1	Anti-fingerprint coating: matt chrome /	
	gloss chrome / matt chrome	£119.43
115.882.JT.1	Anti-fingerprint coating: matt white /	
	gloss chrome / matt white	£119.43
115.882.14.1	Anti-fingerprint coating: matt black /	
	gloss chrome / matt black	£119.43
115.889.SN.1	Anti-vandal brushed stainless steel / brus	hed
	polished / brushed	£229.83
115.882.01.1	Anti-fingerprint coating: matt white /	
	white / matt white	£164.93
115.882.16.1	Anti-fingerprint coating: matt black /	
	black / matt black	£164.93



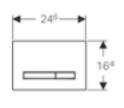


### Geberit Sigma21 - Metal finish Black Chrome

W 24.6 / D 1.4 / H 16.4cm

Art. no.	Product Description	RRP ex VAT	
115.651.SI.1	Black chrome / white	£573.83	
115.651.SJ.1	Black chrome / black	£573.83	
115.651.JM.1	Black chrome / mustang slate	£681.91	
115.651.JV.1	Black chrome concrete look	£681.91	
115.651.JX.1	Black chrome / black walnut	£881.14	
115.651.00.1	Black chrome / customised	£502.74	





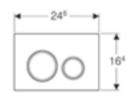
## Geberit Sigma21 - Metal finish Brass

W 24.6 / D 1.4 / H 16.4cm

W 24.07 D 1.4711 10.4CIII		
Art. no.	Product Description	RRP ex VAT
115.652.SI.1	Brass / white	£573.83
115.652.SJ.1	Brass / black	£573.83
115.652.JM.1	Brass / mustang slate	£681.91
115.652.JV.1	Brass / concrete look	£681.91
115.652.JX.1	Brass / black walnut	£881.14
115.652.00.1	Brass / customised	£502.74







### Geberit Sigma21

115.650.00.1

W 24.6 / D 1.4 / H 16.4cm

W 24.07 B 1.4711 10.4011		
Art. no.	Product Description	RRP ex VAT
115.884.SI.1	White glass / chrome plated /	
	white glass	£314.89
115.884.SJ.1	Black glass / chrome plated /	
	black glass	£314.89
115.884.JK.1	Lava glass / chrome plated / lava glass	£314.89
115.884.JL.1	Sand grey glass / chrome plated /	
	sand grey glass	£314.89
115.884.JV.1	Concrete effect / chrome plated /	
	concrete effect	£416.58
115.884.JX.1	Black walnut / chrome plated /	
	black walnut	£599.37
115.884.JM.1	Slate / chrome plated / slate	£416.58
115.884.00.1	Customisable	£248.01





### Geberit remote flush button Type01 Single flush

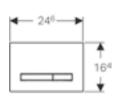
W 9.4 / D 7.3 / H 9.4cm

For Sigma 8cm single flush.

Art. no.	Product Description	RRP ex VAT
116.041.11.1	White alpine	£72.94
116.041.21.1	Gloss chrome plated	£87.53
116.041.46.1	Matt chrome plated	£87.53





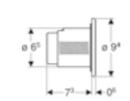


### Geberit Sigma21 - Metal finish Red Gold W 24.6 / D 1.4 / H 16.4cm

**Product Description** RRP ex VAT Art. no. 115.650.SI.1 Red gold / white £573.83 115.650.SJ.1 Red gold / black £573.83 115.650.JM.1 Red gold / mustang slate £681.91 115.650.JV.1 Red gold / concrete look £681.91 115.650.JX.1 Red gold / black walnut £881.14

Red gold / customised

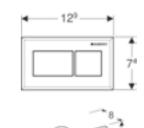


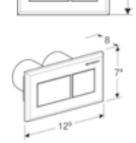


# **Geberit Sigma 8cm dual flush** W 9.4 / D 7.3 / H 9.4cm

Art. no.	Product Description	RRP ex VAT
116.043.11.1	White alpine	£80.22
116.043.21.1	Gloss chrome plated	£94.82
116.043.46.1	Matt chrome plated	£94.82







### Geberit Remote square flush controls

W 12.9 / D 8 / H 7.4cm

Battery powered version also available. For Sigma 8cm cistern.

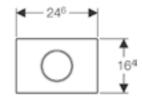
Art. no.	Product Description	RRP ex VAT
116.053.GH.1	Brushed chrome	£231.90
116.053.KA.1	Bright chrome plated	£116.54
116.053.KT.1	White high gloss / brushed	
	chrome plated	£116.54
116.053.KV.1	Black high gloss / chrome plated	£116.54
116.054.21.1	Protruding design, gloss	
	chrome plated	£131.68

204 205

£502.74

# TOUCHLESS





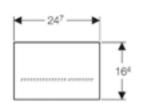
### Geberit Sigma10 touchless

W 24.6 / D 1.4 / H 16.4cm

Battery powered version also available.

Art. no.	Product Description	RRP ex VAT
115.907.KJ.1	White / gloss chrome	£662.92
115.907.KK.1	White / gold-plated	£646.32
115.907.KL.1	White / matt chrome	£662.92
115.907.KN.1	Matt chrome / gloss chrome	£679.46
115.907.KH.1	Gloss chrome / matt chrome	£679.46
115.907.KM.1	Black / gloss chrome	£662.92
115.907.SN.1	Stainless steel brushed / polished	£745.77



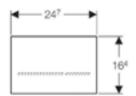


**Geberit Sigma80** W 24.7 / D 1 / H 16.4cm For Sigma 12cm cistern.

Art. no.	Product Description	RRP ex VAT
116.090.SM.1	Glass reflective	£1,325.00
116.090.SG.1	Black glass	£1.325.00





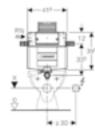




For Sigma 8cm cistern.

Art. no.	Product Description	RRP ex VAT
116.092.SM.1	Glass reflective	£1,325.00
116.092.SG.1	Black glass	£1,325.00





Geberit Omega concealed cistern 12cm, 6/3 litres RRP ex VAT

Art. no.	Product Description	
109.041.00.1	Installation height 82cm	£284.11



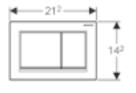


Geberit Duofix toilet frame with Omega cistern 12cm

rt. no.	Product Description	RRP ex VAT
11.004.00.3	Installation height 82cm	£441.00

# RECTANGULAR






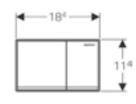
### Geberit Omega30

W 21.2 / D 1 / H 14.2cm

Art. no.	Product Description	RRP ex VAT
115.080.KJ.1	White / gloss chrome / white	£118.37
115.080.KK.1	White / gold-plated / white	£130.21
115.080.KH.1	Gloss chrome / matt chrome / gloss chrom	e £142.06
115.080.KM.1	Black / gloss chrome / black	£130.21
115.080.JQ.1	Anti-fingerprint coating: matt chrome /	
	gloss chrome / matt chrome	£142.06







### Geberit Omega60

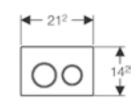
W 18.4 / D 2.4 - 9 / H 11.4cm

Art. no.	Product Description	RRP ex VAT
115.081.SI.1	White glass / gloss chrome plated	£552.42
115.081.SJ.1	Black glass / gloss chrome plated	£552.42
115.081.GH.1	Chrome brushed / brushed chrome plated	£552.42
115.081.JK.1	Lava / gloss chrome plated	£552.42
115.081.JL.1	Sand grey / gloss chrome plated	£552.42



# ROUND



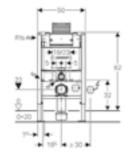




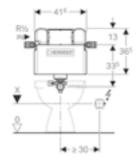
W 21.2 / D 1 / H 14.2cm

Art. no.	Product Description F	RP ex VAT
115.085.KJ.1	White / gloss chrome / white	£131.13
115.085.KK.1	White / gold-plated / white	£142.06
115.085.KH.1	Gloss chrome / matt chrome / gloss chrom	e £157.83
115.085.KM.1	Black / gloss chrome / black	£142.06
115.085.JQ.1	Anti fingerprint coating: matt chrome /	
	gloss chrome / matt chrome	£157.83





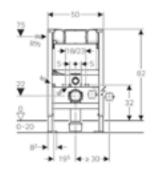




### Geberit Kappa concealed cistern, 6/3 litres

**Art. no.** 109.205.00.1 Product Description Installation height 82cm RRP ex VAT £189.63



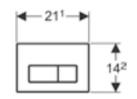


### Geberit Duofix toilet frame with Kappa cistern 15cm

Art. no. **Product Description** RRP ex VAT 111.260.00.3 Installation height 82cm £409.60

# RECTANGULAR



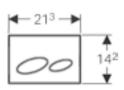


**Geberit Kappa50** W 21.1 / D 1.5 / H 14.2cm

Art. no.	Product Description	RRP ex VAT
115.260.11.1	White alpine	£162.32
115.260.21.1	Gloss chrome	£162.32
115.260.46.1	Matt chrome	£162.32
115 258 00 1	Brushed stainless steel	£162 32





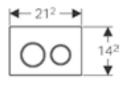


**Geberit Kappa20** W 21.3 / D 1.6 / H 14.2cm

Art. no.	Product Description	RRP ex VAT
115.228.11.1	White alpine	£60.92
115.228.21.1	Gloss chrome	£75.03
115.228.46.1	Matt chrome	£75.03



(((((

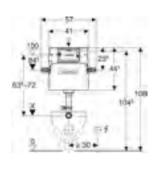


**Geberit Kappa21** W 21.2 / D 1 / H 14.2cm

Art. no.	Product Description	RRP ex VAT
115.240.KH.1	Gloss chrome / matt chrome /	
	gloss chrome	£132.37
115.240.KJ.1	White / gloss chrome / white	£104.49
115.240.KK.1	White / gold-plated / white	£124.01
115.240.KM.1	Black / gloss chrome / black	£124.01
115.240.KN.1	Matt chrome / gloss chrome /	
	matt chrome	£132.37







### Geberit Delta concealed cistern 12cm, 6/3 litres

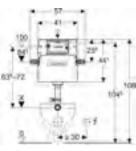
Art. no. 109.103.21.2

**Product Description** With Delta20 flush plate gloss chrome plated

RRP ex VAT

£173.38





### Geberit Delta concealed cistern 12cm, 6/3 litres

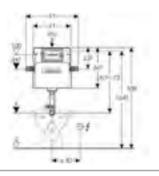
Art. no. 109.104.21.2

**Product Description** With Delta30 flush plate gloss chrome plated

RRP ex VAT

£173.38





### Geberit Delta concealed cistern 12cm, 6/3 litres

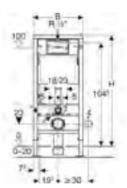
Art. no. 109.105.00.1

**Product Description** Installation height 112cm RRP ex VAT £119.26

RRP ex VAT

£278.39





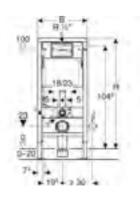
### Geberit Duofix frame for wall-hung toilet with Delta cistern 12cm

Art. no. 458.118.21.2 **Product Description** 

Installation height 112cm, with Delta20

Flush plate gloss chrome plated





### Geberit Duofix frame for wall-hung toilet with Delta cistern 12cm

Art. no. 458.119.21.2 **Product Description** 

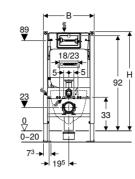
Installation height 112cm, with Delta30

Flush plate gloss chrome plated

£278.39

RRP ex VAT

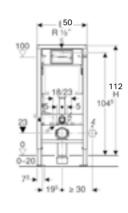




### Geberit Duofix element for wall-hung WC, 98cm, with Delta concealed cistern 12cm

Art. no.

**Product Description** 458.145.00.1 Installation height 98cm RRP ex VAT £203.28



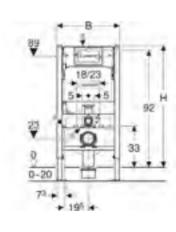
### Geberit Duofix frame for wall-hung toilet, with Delta concealed cistern 12cm

Art. no.

**Product Description** 458.132.00.1

RRP ex VAT Installation height 112cm £233.33



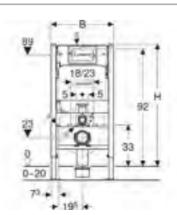


### Geberit Duofix element for wall-hung WC, with Delta concealed cistern 12cm and Delta20 flush plate

Art. no. **Product Description** 

RRP ex VAT 458.151.21.1 Installation height 98cm £261.83





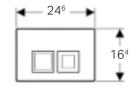
### Geberit Duofix element for wall-hung WC, with Delta concealed cistern 12cm and Delta20 flush plate

**Product Description** RRP ex VAT Art. no. 458.152.21.1

Installation height 98cm £261.83

# RECTANGULAR





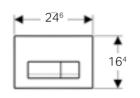
### Geberit Delta35

W 24.6 / H 16.4 / D 2.5cm

Art. no.	Product Description	RRP ex VAT
115.135.11.5	White alpine	£44.44
115.135.21.5	Gloss chrome plated	£60.96
115.135.46.5	Matt chrome plated	£60.96







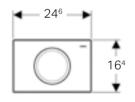
### Geberit Delta50

W 24.6 / H 16.4 / D 2.6cm

Art. no.	Product Description	RRP ex VAT
115.105.11.5	White alpine	£56.96
115.105.21.5	Gloss chrome plated	£83.08
115.105.46.5	Matt chrome plated	£83.09
115.119.DW.5	Black	£83.09
115.119.14.1	Matt black	£83.09

# ROUND





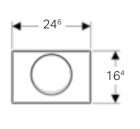
### Geberit Delta 15

W 24.6 / H 16.4 / D 2.5cm

Stop and go flush, gloss chrome plated.

Art. no.	Product Description	RRP ex VAT
115.120.21.5	Gloss chrome plated	£62.49



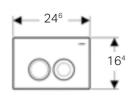


### Geberit Delta10

W 24.6 / H 16.4 / D 3cm Stop and go flush, screwable.

Art. no.	Product Description	RRP ex VAT
115.101.00.5	Stainless steel	£73.58





### Geberit Delta25

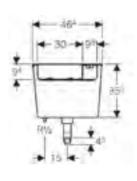
W 24.6 / H 16.4 / D 3.1cm

<b>Product Description</b>	RRP ex VAT
White alpine	£44.44
Gloss chrome plated	£60.96
Matt chrome plated	£60.96
	White alpine Gloss chrome plated



# FRAMES, CISTERNS AND FLUSH BUTTONS FOR FURNITURE





# Geberit low-height cistern, 6/3 litres, pneumatic flush actuation for single or dual flush buttons

Art. no.	Product Description	RRP ex VAT
109.724.21.2	Installation height 79cm	£161.04

To order additionally - Type 01 or Type 10 pneumatic button" (or similar)



# Geberit Duofix frame for wall-hung toilet, 79cm, with low-height cistern

Art. no.	Product Description	RRP ex VAI
111.207.00.2	Duofix element for wall-hung WC,	

79 cm, with low-height cistern £417.44

To order additionally - Type 01 or Type 10 pneumatic button" (or similar)

# TYPE10 INFRA-RED BUTTON





### Geberit WC flush controls Type10

W 9.4 / D 7.3 / H 9.4cm

Electronic flush actuation, dual flush, IR button.

Art. no.	Product Description	RRP ex VAT
115.936.14.6	Black matt, Sigma, mains operation	£635.00
115.937.14.6	Black matt, Sigma, battery operation	£611.33
115.956.14.6	Black matt, Omega, mains operation	£715.83
115.956.NS.6	Brushed stainless, Omega,	
	mains operation	£715.83
115.936.SN.6	Brushed stainless, Sigma,	
	mains operation	£715.83

# TYPE10 PNEUMATIC BUTTONS





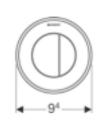


W 10 / D 0.6 / H 10cm

For Sigma concealed cistern 8 cm, concealed actuator.

•		
Art. no.	Product Description	RRP ex VAT
116.056.KH.1	Gloss chrome / matt chrome	£120.22
116.056.KJ.1	White / gloss chrome	£112.70
116.056.KK.1	White / gold	£172.79
116.056.KM.1	Black / gloss chrome	£120.22
116.056.KN.1	Matt chrome / gloss chrome	£120.22
116.056.16.1	Black matt-coated, easy-to-clean	
	coated, black	£72.94
116.056.DW.1	Black, matt black	£87.53
116.056.JQ.1	Matt chrome-coated, easy-to-clean	
	coated, polished	£87.53





Geberit remote flush actuation, pneumatic Type01 single flush W 9.4 / D 7.3 / H 9.4cm

For Sigma concealed cistern 8 cm, concealed actuator.

Art. no.	Product Description	RRP ex VAT
116.041.JQ.1	Matt chrome-coated, easy-to-clean	
	coated	£87.53



For Sigma concealed cistern 8 cm, concealed actuator.

Art. no.	Product Description	RRP ex VAT
116.043.JQ.1	Matt chrome-coated, easy-to-clean	
	coated	£87.53





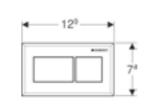
### Geberit remote flush button Type01

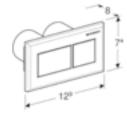
W 10 / D 0.6 / H 10cm For furniture.

Art. no.	Product Description	RRP ex VAT
116.050.11.1	White	£80.22
116.050.21.1	Gloss chrome plated	£94.82
116.050.46.1	Matt chrome plated	£94.82
116.050.JQ.1	Matt chrome-coated, easy-to-clean coated	
For solid wall		
116.042.11.1	White alpine	£80.22
116.042.21.1	Gloss chrome plated	£94.82
116.042.46.1	Matt chrome plated	
116.042.JQ.1	Matt chrome-coated, easy-to-clean	
	coated	£94.82
116.044.11.1	Protruding design, white alpine	£82.64

# REMOTE





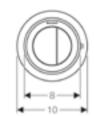


### ${\bf Geberit\,Remote\,\,square\,flush\,controls}$

W 12.9 / D 7.4 / H 8cm

Art. no.	Product Description	RRP ex VAT
116.051.GH.1	Brushed chrome	£231.90
116.051.KA.1	Bright chrome plated	£116.54
116.051.KT.1	White high gloss / brushed	
	chrome plated	£116.54
116.051.KV.1	Black high gloss / chrome plated	£116.54
116.052.21.1	Protruding design, gloss	
	chrome plated	£131.68





 ${\bf Geberit\,remote\,flush\,button\,Type 10}$ 

W 10 / D 0.6 / H 10cm

Art. no.	Product Description	RRP ex VAT
116.057.KJ.1	White / gloss chrome	£112.70
116.057.KK.1	White / gold	£172.79
116.057.KH.1	Gloss chrome / matt chrome	£120.22
116.057.KN.1	Matt chrome / gloss chrome	£120.22
116.057.KM.1	Black / gloss chrome	£120.22
116.057.SN.1	Brushed stainless steel / polished	£277.13
116.057.16.1	Black matt-coated, easy-to-clean	
	coated, black	£72.94
116.057.DW.1	Black, matt black	£87.53
116.057.JQ.1	Matt chrome-coated, easy-to-clean	
	coated, polished	£87.53
For solid wall		
116.055.KH.1	Gloss chrome / matt chrome	£120.22
116.055.KJ.1	White	£112.70
116.055.KK.1	White / gold	£172.79
116.055.KM.1	Matt black / chrome plated	£120.22
116.055.KN.1	Brushed stainless steel	£120.22
116.055.16.1	Black matt-coated, easy-to-clean	
	coated, black	£72.94
116.055.DW.1	Black, matt black	£87.53
116.055.JQ.1	Matt chrome-coated, easy-to-clean	
	coated, polished	£87.53



TYPE01 BUTTONS



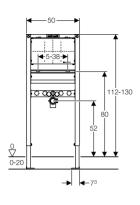
# **Geberit remote flush button Type01 Single flush** W 9.4 / D 7.3 / H 9.4cm

W 9.4 / D 7.3 / H 9.4cm For furniture.

Art. no.	Product Description	RRP ex VAT
116.040.11.1	White alpine	£72.94
116.040.21.1	Gloss chrome plated	£87.53
116.040.46.1	Matt chrome plated	£87.53
116.040.JQ.1	Matt chrome-coated, easy-to-clean	
	coated	£87.53

# WASHBASIN AND BIDET FRAMES

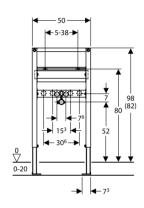




# Geberit Duofix frame for washbasin, 112 - 130cm, wall-mounted tap, concealed

Art. no.	Product Description	RRP ex VAT
111.493.00.1	With PreWall brackets, backplate	
	elbows and chrome isolating valves	£245.10
111.567.00.1	130cm washbasin, wall mounted tap	
	with concealed function box	£448.76
111.568.00.1	130cm washbasin, wall mounted tap	
	with concealed function box and	
	concealed tran	£522 31

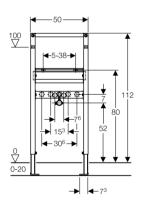




# Geberit Duofix frame for washbasin, 82 - 98cm, deck-mounted tap

Art. no.	Product Description	RRP ex VA
111.494.00.1	With PreWall brackets, backplate	
	elbows and chrome isolating valves	£304.54

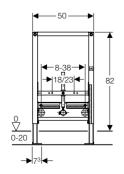




### Geberit Duofix frame for washbasin, 112cm deck-mounted tap

Art. no.	Product Description	RRP ex VAT
111.495.00.1	With wall brackets, backplate elbows	
	and chrome isolating valves	£261.98
111.554.00.1	Concealed trap	£367.83
111.566.00.1	Concealed function box and concealed	d
	trap	£441.41

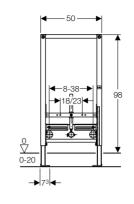




### Geberit Duofix frame for bidet, 82cm, Universal

Art. no.	Product Description	RRP ex VAT
111.543.00.1	With wall brackets, backplate elbows	
	and chrome isolating valves	£446.82

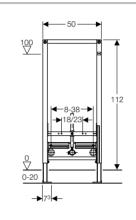




### Geberit Duofix frame for bidet, 98cm, Universal

rt. no.	Product Description	RRP ex VAT
11.544.00.1	With wall brackets, backplate elbows	£446.82
	and chrome isolating valves	



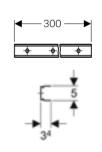


### Geberit Duofix frame for bidet, 112cm, Universal

Art. no. Product Description RRP ex VAT

111.545.00.1 With wall brackets, backplate elbows and chrome isolating valves £403.27





## ${\bf Geberit\,Duofix\,system\,rail\,set}$

Art. no.	Product Description	RRP ex VAT
111.878.00.1	2 x 3m rails	£66.01

### Geberit Duofix stud, room-height

Art. no.	Product Description	RRP ex VAT
111.871.00.1	220-280cm	£85.39
111.872.00.1	260-320cm	£87.40
111.873.00.1	300-360cm	£89.46
111.874.00.1	340-400cm	£91.50

# **ACCESSORIES**

### Odour extraction and insert for Geberit DuoFresh stick



# Geberit DuoFresh module with automatic activation and insert for Geberit DuoFresh stick, for Sigma concealed cistern 12cm

Art. no.	Product Description	RRP ex VAT
115.050.21.2	Gloss chrome plated	£409.24
115.050.BZ.2	Anthracite grey RAL 7016	£402.62

# Geberit DuoFresh module with manual activation and insert for Geberit DuoFresh stick, for Sigma concealed cistern 12cm

Art. no.	Product Description	RRP ex VAT
115.051.21.2	Gloss chrome plated	£329.63
115.051.BZ.2	Anthracite grey RAL 7016	£322.98

# Geberit DuoFresh module with automatic activation and insert for Geberit DuoFresh stick, for Sigma concealed cistern 8cm

Art. no.	Product Description	RRP ex VAT
115.052.21.2	Gloss chrome plated	£409.24
115.052.BZ.2	Anthracite grey RAL 7016	£402.62

# Geberit DuoFresh module with manual activation and insert for Geberit DuoFresh stick, for Sigma concealed cistern 8cm

Art. no.	Product Description	RRP ex VAT
115.053.21.2	Gloss chrome plated	£329.63
115.053.BZ.2	Anthracite grey RAL 7016	£322.98

### Insert for Geberit DuoFresh stick



# Insert for Geberit DuoFresh stick, for Sigma concealed cistern 12cm

Art. no.	Product Description	RRP ex VAT
115.062.21.1	Gloss chrome plated	£79.62
115.062.BZ.1	Anthracite grev RAL 7016	£72.98

# Insert for Geberit DuoFresh stick, for Sigma concealed cistern 8cm

Art. no.	Product Description	RRP ex VAT
115.063.21.1	Gloss chrome plated	£79.62
115.063.BZ.1	Anthracite grev RAL 7016	£72.98

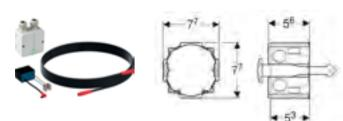
### Geberit DuoFresh stick

Art. no.	RRP ex VAT
244.186.00.1	£6.17



# Power supply unit 230 V / 12 V / 50 Hz, with voltage supply cable, 1.8 m, for outlet mounting box

Art. no.	RRP ex VAT
115.335.00.1	£85.95



230 V / 12 V / 50 Hz power supply unit, with 1.8 m voltage supply cable and combination outlet mounting box, for outlet mounting box

Art. no.	RRP ex VAT
115.336.00.1	£130.40

### WASTE



### Geberit waste outlet, space-saving model

With external waste plug with push actuation.

Art. no.	RRP ex VAT
152.071.21.1	£74.87





### Geberit 1 1/4" x 50mm running waste for basins with no overflow

Art. no.	Product Description	RRP ex VAT
152.050.21.1	Chrome Plated	£91.99
152.050.14.1	Black Matt	£91.99





# Geberit 1 1/4" x 80mm running waste chrome plated for basins with no overflow $\,$

Art. no.	Product Description	RRP ex VA
152.080.21.1	Chrome Plated	£91.99
152.080.14.1	Black Matt	£91.99

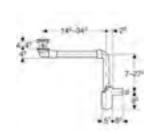




Geberit washbasin drain, space-saving model, slim design, with free outlet and valve cover; d=32mm, G-1 1/4", gloss chrome plated

Art. no.	RRP ex VA
152.084.21.1	£89.2





Geberit washbasin drain, space-saving model, with free outlet and valve cover; d=32mm, G-1 1/4", gloss chrome plated

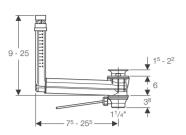
Art. no.	RRP ex VA
152.091.21.1	£89.25



Geberit washbasin connector clou, space-saving model, slim design, with lever actuation and valve cover; d=32mm, gloss chrome plated

RRP ex VA
£100.80



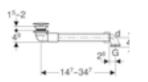


Geberit washbasin connector clou with lever actuation for basins with no overflow

 Art. no.
 RRP ex VAT

 152.018.00.1
 £94.63

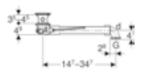




Geberit waste outlet, space-saving model, slim design, with free outlet and valve cover: gloss chrome plated

**Art. no. RRP ex VAT** 152.081.21.1 £47.25





Geberit waste outlet, space-saving model, slim design, with external waste plug and and lever actuation: G=1 1/4"

**Art. no. RRP ex VAT** 152.070.21.1 £67.20





 Art. no.
 RRP ex VAT

 500.129.00.1
 £31.19



Geberit bottle trap with dip tube, for washbasin, connector BSP, horizontal outlet: gloss chrome plated

**Art. no. RRP ex VAT** 151.039.21.1 £72.86



Geberit bottle trap with dip tube for washbasin, space-saving model, horizontal outlet: d=32mm, G=1 1/4", white alpine

 Art. no.
 RRP ex VAT

 151.116.11.1
 £52.83



**Art. no. RRP ex VAT** 243.134.00.1 £34.92



### Geberit fastening set for washbasins

**Art. no. RRP ex VAT** 500.121.00.1 £21.40



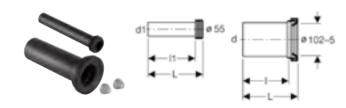
### Geberit fastening set for handrinse washbasins

Art. no. RRP ex VAT 500.122.00.1 £21.40



### Fastening material for handrinse basin, with cover caps

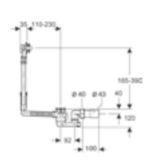
Art. no.Product DescriptionRRP ex VAT502.768.00.1Crome plated£25.00



### Geberit connection set 300mm in length for wall-hung toilets

Art. no. RRP ex VAT 152.441.46.1 £57.48



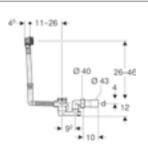


### Geberit bath drain with turn handle actuation

With ready-to-fit-set and straight connector: gloss chrome plated.

Art. no.	Product Description	RRP ex VAT
150.535.21.6	D 52 / L 23cm	£87.15
150.536.21.6	D 52 / L 70cm	£97.65



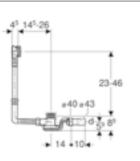


# Geberit bath drain with turn handle actuation and inlet

With ready-to-fit-set and straight connector: gloss chrome plated.

Art. no.	Product Description	RRP ex VAT
150.712.21.6	D 52 / L 23cm	£237.30
150.713.21.6	D 52 / L 70cm	£247.80






# **Geberit bath drain with push actuation PushControl** With ready-to-fit-set and straight connector:

gloss chrome plated.

Art. no.	Product Description	RRP ex VAT
150.770.21.6	D 52 / L 26cm	£136.50
150.771.21.6	D 52 / L 50cm	£147.00
150.772.21.6	D 52 / L 60cm	£147.00



# COLOURS AND MATERIALS

The way that surfaces look and feel has a determining influence on the style and impression of a bathroom's interior. Geberit therefore offers bathroom furniture, sanitary modules and flush plates in a variety of different materials and colours. All in the name of achieving the perfect bathroom.

# IT'S ALL ABOUT YOUR TASTE



WHITE, MATT COATED

GEBERIT VARIFORM cover plate

LAVA, MATT COATED

GEBERIT VARIFORM body, front and cover plate GEBERIT RENOVA PLAN body, front GEBERIT SELNOVA SQUARE body, front GEBERIT SELNOVA SQUARE S body, front

WHITE, HIGH-GLOSS COATED

GEBERIT VARIFORM body, front GEBERIT SELNOVA SQUARE body, front GEBERIT RENOVA PLAN body, front GEBERIT SELNOVA COMPACT body, front

SAND GREY, HIGH-GLOSS COATED

GEBERIT SMYLE SQUARE, front

LIGHT GREY, HIGH-GLOSS COATED

GEBERIT SELNOVA COMPACT, front

CHROME

GEBERIT SELNOVA SQUARE S Feet, skirting boards GEBERIT SELNOVA COMPACT Feet, skirting boards



GEBERIT SELNOVA SQUARE S body, front GEBERIT RENOVA PLAN body, front

HICKORY, WOOD-TEXTURED

GEBERIT VARIFORM body, front and cover plate GEBERIT SELNOVA SQUARE S body, front GEBERIT RENOVA PLAN body, front

OAK, WOOD-TEXTURED MELAMINE

GEBERIT VARIFORM body, front and cover plate





Geberit Sales Ltd Geberit House Edgehill Drive Warwick CV34 6NH

T 01926 516800 F 01926 400101 E enquiries@geberit.co.uk

Literature 0800 007 5133

www.geberit.co.uk